INTER-AMERICAN TROPICAL TUNA COMMISSION

SCIENTIFIC ADVISORY COMMITTEE

14TH MEETING

La Jolla, California (USA) 15-19 May 2023

DOCUMENT SAC-14-01

STAFF ACTIVITIES AND RESEARCH PLAN

This document is an update of Document <u>IATTC-98-02a</u>, which summarized the IATTC scientific staff's work plans for 2019-2023 and its current and planned research activities under the <u>Strategic Science Plan</u>. Projects proposed but pending funding are listed in Document <u>IATTC-100-02b</u>.

CONTENTS

A.	Introduction	1
В.	Index of projects	3
C.	Assessments of tunas and other species carried out by the IATTC staff	
D.	Work plans	9
	1. Work plan to improve stock assessments of tropical tunas	9
	2. Work plan for Management Strategy Evaluations (MSE)	
	3. Work plan for the FAD fishery	19
	4. Work plan to Improve data collection and stock assessments for sharks	22
E.	Current and planned projects, by theme	25
	1. Data collection for scientific support of management	25
	2. Life-history studies for scientific support of management	42
	3. Sustainable fisheries	60
	4. Ecological impacts of fisheries: assessment and mitigation	94
	5. Interactions among the environment, the ecosystem, and fisheries	124
	6. Knowledge transfer and capacity building	138
	7. Scientific excellence	142
F.	Publications	144
G.	Projects completed since previous report	155

INTRODUCTION

This document presents the staff's research and work plans, as well as brief summaries of the 66 research projects that are currently under way, or planned for the near future and funded under the 5-year Strategic Science Plan (2019-2023). The summaries include, for each project, background information, a work plan, and a progress report, as well as details of its relevance and purpose, external collaborators, duration, and deliverables; also, for existing projects, an update on activities since the previous year's report (the 'reporting period'; March 2022- March 2023- in this report).

The staff's research activities are no longer structured in accordance with the Commission's four research

programs¹, as they were prior to 2018. Instead, they are classified into the seven main areas of research, called *Themes*, of the Strategic Science Plan (SSP; <u>IATTC-93-06a</u>). In addition to better accommodating a strategic planning approach, this new structure is intended to foster stronger collaboration among the different programs (recommendation 17 of the <u>2016 IATTC Performance Review</u>), with researchers from different programs contributing to activities under a common *Theme*. The seven *Themes*, the strategic pillars of the SSP, are the following:

Data collection for scientific support of management
Life history studies for scientific support of management
Sustainable fisheries
Ecological impacts of fishing: assessment and mitigation
Interactions among the environment, ecosystem, and fisheries
Knowledge transfer and capacity building
Scientific excellence

Each *Theme* is divided into strategic *Goals*, and the principal tasks that will be carried out to achieve a particular goal within the SSP's five-year window are called *Targets* (IATTC-93-06a). The specific activities that the staff will carry out in order to fulfil those tasks are called *Projects*, which are in some cases grouped into *Work Plans* aimed at achieving a broad objective not limited to a particular *Theme* or *Goal*.

The general *Themes*, and the more specific *Goals*, reflect the staff's principal activities in carrying out the responsibilities it is assigned by the Commission, and form an integral part of the five-year SSP. The more focused *Targets*, and the concrete *Projects*, are generally of shorter duration, and operate on a biennial cycle. Whether any *Projects* are undertaken under a particular *Goal* or *Target* in any given period will depend on the staff's research priorities, the human, logistic, and financial resources available, and any specific instructions from the Commission.

A measure of the staff's activities is the presentation of its research and the resulting publications. Presentations and publications from 2019-2023 are listed in Section F.

Since the previous report to the Commission in 2022, the following projects have been completed; details in <u>Section G.</u> Details of previous research projects completed under the SSP can be found on the IATTC website here.

B.3.a	Enhanced Monitoring Program pilot study
C.4.b	Long-term sampling program for shark catches of artisanal fisheries in Central
	America: Phase 1
D.2.a	Pilot study of electronic monitoring (EM) of the activities and catches of purse-
	seine vessels
E.1.a	Evaluate potential improvement of growth model for bigeye in the EPO based
	on presumed annuli counts from otoliths of large fish
E.2.b.	Workshop to evaluate differences in bigeye tuna age estimation methods and
	resulting growth models utilized in current stock assessments by the IATTC and
	WCPFC
H.1.a-1:	Improve the bigeye tuna stock assessment (Phase 1)
H.1.b-1:	Improve the yellowfin tuna stock assessment (Phase 1)
I.3.a	Evaluate potential reference points for dorado in the EPO
M.2.a	Evaluate the post-release survival of silky sharks captured by longline fishing

¹ Stock Assessment; Biology and Ecosystem; Data Collection and Database; Bycatch and International Dolphin Conservation Program (IDCP)

-

	vessels in the equatorial EPO, using best handling practices
M.3.b	Spatial and temporal closures and the tradeoff between bycatch and target
	catches
O.1.c	A review of methods to determine prey consumption rates, gastric evacuation
	and daily ration of pelagic fishes: a precursor to experimental estimation for key
	predators in the EPO
R.1.a.	Workshop on training, communication and evaluation of management strategies
	for tuna fisheries in the EPO
R.1.b.	Development, communication and evaluation of management strategies (MSE)
	for tropical tuna fisheries in the EPO involving managers, scientists and other
	stakeholders.
T.1.a.	External review of bigeye tuna assessment
T.1.b.	External review of yellowfin tuna assessment
X.1.a	Workshop to advance spatial stock assessments of bigeye tuna in the Pacific
	Ocean

Proposals for projects pending funding are listed in Document <u>IATTC-100-02b</u>.

INDEX OF PROJECTS

1. DATA COLLECTION FOR SCIENTIFIC SUPPORT OF MANAGEMENT	25
A.1.a: Database and Observer Data Collection Program Regular Activities	
A.3.a. Conversion of all remaining Visual Basic 6 (VB6) computer programs to Visual Basic Net	
(VB.net).	
A.3.b: Develop databases of biological and fisheries parameters to support Ecological Risk	
Assessment and ecosystem models	
A.3.c (new): Series of workshops on improvements in data collection and provision to provide	
recommendations for updating the data provision Resolution C-03-05	
B.1.a: Improving smart species identification tools	
C.1.a: Investigation of purse-seine catch composition bias associated to the COVID-19 pandemic	
C.2.b: Pilot study of electronic monitoring (EM) of the activities and catches of longline vessels	
C.4.c: Improving the monitoring and assessment of shark stocks in the Eastern Pacific Ocean:	
expansion to Ecuador, Mexico and Peru	
D.1.a: Exploring technologies for remote identification of FADs	
2. LIFE-HISTORY STUDIES FOR SCIENTIFIC SUPPORT OF MANAGEMENT	42
E.2.a: Investigate spatiotemporal variability in the age, growth, maturity, and fecundity of	
yellowfin tuna in the EPO	
E.3.a: Investigate geographic variation in the movements, behavior, and habitat utilization of	
yellowfin tuna in the EPO	
E.4.a: IATTC Regional Tuna Tagging Program (RTTP) - EPO	
E.5.a: Evaluate the Pacific-wide population structure of bigeye and skipjack tunas, using genetic	
analyses	
E.5.b: Investigate the spawning ecology of captive yellowfin tuna, using genetic analyses	
F.2.a: Investigate the movements, behavior, and habitat utilization of silky sharks in the EPO	
F3.a : Feasibility study to develop a sampling program for updating morphometric relationships	
and collecting biological samples for priority species in EPO tuna fisheries: Phase 1	
G.1.a: Studies of pre-recruit survival and growth of yellowfin tuna, including expanding studies of	

The state of the s	
early-juvenile life stages	
G.2.a: Develop comparative models of pre-recruit survival and reproductive patterns of Pacific	
tunas	
G.3.a: Develop a larval growth index to forecast yellowfin recruitment	
3. SUSTAINABLE FISHERIES	60
H.1.a: Improve the bigeye tuna stock assessment phase 2	
H.1.b: Improve the yellowfin tuna stock assessment phase 2: Explore alternative hypotheses of	
stock structure and life-history for YFT in exploratory stock assessment models	
H.1.c: Investigate potential changes in the selectivity of the longline fleet resulting from changes	
in gear configuration	
H.1.d: Improve indices of abundance based on longline CPUE data	
H.1.e: Construct indices of abundance and composition data for longline fleets	
H.1.f: Improving the methodology of the risk analysis	
H.3.a: Analysis of recent skipjack tagging data	
H.3.b: Skipjack Stock assessment	
H.3.c: Estimate skipjack growth rates from recent tagging data	
H.4.a: Conduct routine stock assessments of tropical tunas	
H.6.a: Participate in assessments of shared species by the International Scientific Committee (ISC)	
H.7.a: Pacific-wide exploratory assessment for bigeye tuna	
H.7.b: South Pacific swordfish assessment	
H.7.c: Participate in south Pacific albacore assessment	
H.8.b: Second trial dolphin survey	
H.8.c: Cow-calf separation	
I.1.a: Conduct a Management Strategy Evaluation (MSE) for tropical tunas in the EPO	
J.1.a: Temporal trends and variability in the spatial distribution of tropical tuna purse-seine	
fishing	
J.2.a: Quantify the relationship between vessel operational characteristics and fishing mortality	
J.2.b: Identifying operational characteristics associated with mobulid bycatch in the eastern	
Pacific Ocean	
J.3.a: Developing alternative buoy-derived tuna biomass indexes	
K.1.a: POSEIDON project	
4. ECOLOGICAL IMPACTS OF FISHERIES: ASSESSMENT AND MITIGATION	94
L.1.a: Develop habitat models for bycatch species caught in the EPO to support ecological risk	J.
assessments (ERAs)	
L.2.b: Vulnerability assessment of shark bycatch in EPO tuna fisheries using the EASI-Fish	
approach	
L.2.c: Assessing the efficacy of potential management options for highly vulnerable shark species	
in the EPO	
L.2.d: Pacific-wide vulnerability assessment of pelagic shark species caught as bycatch in tuna	
fisheries	
L.2.e: Vulnerability assessment and efficacy of potential conservation measures for the east	
Pacific leatherback turtle stock	
M.1.b: Test sorting grids	
M.1.c: Acoustic discrimination to avoid purse seine catches of undersized yellowfin tuna	-
·	
M.1.d: Developing and testing bycatch release devices in tuna purse seiners	-
M.2.b: Evaluate best handling practices for maximizing post-release survival of silky sharks in	<u> </u>

longline fisheries, and identification of silky shark pupping areas for bycatch mitigation	
M.2.c: Manta and devil ray post-release survival, movement ecology, and genetic population	
structure	
M.2.d (new): Evaluating knowledge and data gaps to the implementation of best handling and	
release practices for vulnerable species in IATTC fisheries	
M.2.e (new): Investigating post release survival of silky sharks captured in class 2-5 purse seine	
vessels	
M.5.a: Develop and test non-entangling and biodegradable FADs	
M.5.b: Reducing losses, and fostering recovery, of FADs in the purse-seine fishery in the EPO	
M.5.c: Definition of guidelines to reduce the impact of lost and abandoned FADs on marine turtles	
INTERACTIONS AMONG THE ENVIRONMENT, THE ECOSYSTEM, AND FISHERIES	12 4
5. N.1.b: Investigate the effects of wind-induced microturbulence on yellowfin larval survival	
N.1.c: Developing dynamic species distributions models to inform conservation and	
management of non-target species and communities in the eastern Pacific Ocean	
N.2.a. Develop models of the effects of climate change on pre-recruit life stages of tropical tunas	
N.2.b: Supporting climate-ready and sustainable fisheries: using satellite data to conserve and	
manage life in the ocean and support sustainable fisheries under climate change	
O.2.a: Develop and implement analytical tools for understanding the trophic ecology of apex predators	
O.2.b: An updated ecosystem model of the tropical EPO for providing standardized ecological indicators for monitoring of ecosystem integrity	
O.2.c: Temporal network analysis of bycatch communities caught in purse-seine fisheries	_
KNOWLEDGE TRANSFER AND CAPACITY BUILDING	13 8
6. P.1.a: Fulfil requests for development of database and data processing applications for entities outside the IATTC	
P.1.b: Respond to requests for scientific analyses	
Q.1.a: Achotines Laboratory support of Yale University's Environmental Leadership Training Initiative (ELTI) in Panama	
SCIENTIFIC EXCELLENCE	94
7. U.1.a: Long-term plan to strengthen research at the Achotines Laboratory	
X.1.a: Workshop on fisheries stock assessment good practices	

ASSESSMENTS OF TUNAS AND OTHER SPECIES CARRIED OUT BY THE IATTC STAFF

The staff's main responsibility is to analyze and assess the status of the stocks of tunas and tuna-like species in the EPO and provide scientific advice to the Commission to aid in its management decisions regarding these stocks. It prepares regular assessments of the principal species of tropical tunas (bigeye, yellowfin, and skipjack), and more occasional evaluations of other species, such as south EPO swordfish, silky shark and dorado, at the Commission's request. The staff also collaborates with the International Scientific Committee (ISC) for Tuna and Tuna-Like Species in assessments of North Pacific bluefin and North Pacific albacore tunas, and some billfish and shark species, and with other organizations, such as the SPC and WCPFC, for south Pacific albacore and Pacific-wide bigeye tuna assessment. It also conducts dolphin assessments for the AIDCP.

Three types of stock assessments are carried out: 1) benchmark assessments (previously called "full" assessments), in which all the major assumptions are reviewed and improved if necessary; 2) updated assessments, in which new or updated data are analyzed, using the current assumptions; and 3) exploratory assessments, in which new assumptions are investigated, but are not used in the assessment on which the staff bases its management advice. In years in which exploratory assessments are conducted, management is based on the latest benchmark or update assessment and indicators.

Stock assessment work during 2019-2020 focused primarily on delivering benchmark assessments of bigeye and yellowfin tunas in 2020 (SAC-11-06, SAC-11-07). Management advice was provided using a new risk analysis approach (SAC-11 INF-F, SAC-11-08). When Resolution C-17-02 expired, it was extended for 2021 (C-20-06), but consequently new management measures for tropical tunas were adopted for 2022-2024 (C-21-04). Stock status indicators are also available for the three tropical tuna species (SAC-11-05). During the following 3 years (May 2021- May 2024), during which the 5-year cycle of the Strategic Science Plan (2018-2023) will be completed, the staff has and will continue to improve the bigeye and yellowfin assessments in preparation for the 2024 benchmark assessments, as well as the risk analysis approach. An interim assessment for skipjack was conducted in 2022 and a new benchmark assessments will be available in 2024, including the analysis of the tagging data. Progress reports on the yellowfin and bigeye tuna assessment and risk analysis work will be presented at the SAC in 2023.

In 2021, the staff has scheduled a benchmark assessment for South Pacific albacore following recent requests by Members. IATTC and SPC scientists are planning to work collaboratively on this joint assessment considering that SPC has also scheduled the same assessment for 2021. In 2021 the staff started continued to work on the south EPO swordfish assessment by following the 1st technical workshop in south EPO swordfish, expecting to complete the assessment in 2021. SPC is also conducting an assessment for southwest Pacific swordfish in 2021. The ISC Billfish working group is conducting an assessment for swordfish in the north PO. Coordination and discussions have been taken place among IATTC staff, SPC and ISC regarding several aspects of the assessments. (e.g. stock structure definitions). Similar to the previous dorado assessment by the staff, the south EPO swordfish assessment is being conducted in close collaborations with scientists from Members and Cooperative non-Members (e.g. Chile) interested on this fishery. Results will be presented in 2022.

Species	SSP ref.	Last assessed	2019	2020	2021	2022	2023	2024
IATTC								
Yellowfin tuna	H.4.a	2020	Indicators/ Update ² / Exploratory/ Review	Benchmark	Indicators	Indicators	Indicators, Exploratory assessment	Benchmark
Skipjack tuna	H.4.a	2004/2020 Indicators	Indicators	Indicators	Indicators, Review assessment methods	Interim assessment, indicators, Initial results of tagging analysis	Indicators, further analysis of tagging data	Benchmark assessment, tagging analysis, Indicators
Bigeye tuna (EPO)	H.4.a	2020	Indicators/ Exploratory/ Review	Benchmark	Indicators	Indicators	Indicators Exploratory assessment	Benchmark
Striped marlin	H.7	2010						
Swordfish (south EPO)	H.7.b	2011				Benchmark		
Sailfish	H.7	2013						
Black marlin.		Never						
Silky shark	H.7	2018 (EPO indicators/ Pacific-wide benchmark)	Indicators	Indicators	Indicators	Indicators	Indicators EASI-Fish vulnerability assessment	Indicators
Dorado	I.3.a	2016	Candidate RP and HCR					

_

² The yellowfin update assessment was not originally planned for 2019, but was conducted for completeness

Species	SSP ref.	Last assessed	2019	2020	2021	2022	2023	2024
COLLABORATIONS								
Pacific bluefin tuna	H.6.a	2016	Projections	Benchmark	Projections	Update	Projections	Benchmark
		benchmark/						
		2018 update						
North Pacific albacore tuna	H.6.a	2020		Benchmark			Benchmark	
South Pacific albacore tuna	H.7.c				Benchmark			
Blue marlin	H.7	2013			Benchmark			
		benchmark/						
		2016 update						
North Blue shark	H.6.a	2017						
South Blue shark								
Shortfin mako shark	H.6.a	2018						
Swordfish (north Pacific)	H.7	2014				Benchmark		

WORK PLANS

Work Plans combine research activities from different parts of the SSP in order to achieve certain broad scientific objectives that span more than one *Theme* or *Goal*. The following summary work plans list the specific *Targets* and *Projects* that are included, the time frame for carrying each one out, and their status.

WORK PLANS TO IMPROVE STOCK ASSESSMENTS OF TROPICAL TUNAS

Assessing the status of the tropical tuna stocks is the scientific staff's main responsibility. The staff constantly seeks to improve both its conventional stock assessments and its stock status indicators. In 2018 and 2019, the staff identified some issues in the bigeye and yellowfin assessments, respectively, that needed to be addressed. These and other issues were addressed in the staff's 2019-2021 workplan for tropical tunas. The workplan included external reviews of the assessments for bigeye and yellowfin, and has now been successfully completed. New benchmark assessments are available for bigeye and yellowfin (SAC-11-06, SAC-11-07). These assessments represent a fundamental change from the staff's previous 'best assessment' approach: they are the basis for a 'risk analysis', in which a variety of reference models are used to represent plausible alternative assumptions about the biology of the fish, the productivity of the stocks, and/or the operation of the fisheries, thus effectively incorporating assessment uncertainty into the management advice as it is formulated.

The new assessment framework offers the following advantages: 1) it explicitly incorporates the results of all reference models (*model uncertainty*) and the precision of each model's parameter estimates (*parameter uncertainty*) when computing the quantities for management interest; 2) it allows a probabilistic evaluation of whether the target and limit reference points specified in the IATTC harvest control rule for tropical tunas (<u>C-16-02</u>) have been exceeded; 3) it can be integrated into the <u>Management Strategy Evaluation (MSE) framework under development at IATTC</u> as a basis for developing operating models.

Benchmark assessments will be conducted for all three tropical tunas in 2024. These will be used within the risk assessment framework to provide advice for the 2025-2027 management cycle.

This new approach to formulating management advice for tropical tunas includes the following elements:

Benchmark or update stock assessment reports, for bigeye (e.g., <u>SAC-11-06</u>), yellowfin (e.g., <u>SAC-11-07</u>), and skipjack presenting the results from all reference models for each species (model fits, diagnostics, derived quantities and estimated parameters that define stock status);

A **risk analysis** (e.g., <u>SAC-11-08</u>) specific for tropical tunas, using the methods described in <u>SAC-11 INF-F</u> or improvements thereof, which assesses current stock status and quantifies the probability (risk) of exceeding target and limit reference points specified in the <u>IATTC harvest control rule</u>, as well as the expected consequences of alternative management measures in terms of closure days;

Stock status indicators (SAC-12-05) for all three tropical tuna species (yellowfin, bigeye, and skipjack); and;

The **recommendations** by the staff for the conservation of tropical tunas, based on the above (e.g., SAC-12-16).

There are still some remaining issues with the bigeye, yellowfin, and skipjack assessments. In particular, the bigeye assessment has two groups of results divided into pessimistic models that estimate low biomass and optimistic models that estimate high biomass and the stock structure for all species is uncertain. Information for skipjack from the recently collected tagging data and associated analysis will be included into the assessment. The skipjack assessment was reviews in 2022 and the yellowfin and bigeye assessments will be reviewed in 2023. Recommendations from the reviews will be used to

improve the assessments for the 2024 benchmarks.

New workplans have been developed for each of the three species as outlined below to address these issues for the three species and to allow improvements before the next benchmark assessments in 2023 for skipjack and 2024 for bigeye and yellowfin.

WORK PLAN TO DEVELOP A STOCK ASSESSMENT FOR SKIPJACK TUNA

Up until this year (2022), there was no stock assessment for skipjack tuna in the EPO and management advice was based on assumptions about the productivity and susceptibility of skipjack relative to bigeye tuna and the assessed status of bigeye. Management advice for skipjack is greatly improved now that an assessment is available. In Addition, tagging data for skipjack is available from recent tagging cruises and this data can be used to develop estimates of abundance and fishing mortality (SAC-12-06, SAC-13-08, SAC-14 INF-E), which then can be used in conjunction with Yield-Per-Recruit (YPR) and spawner-per-recruit (SPR) analysis or in a full stock assessment to provide management advice. The IATTC staff has developed a workplan to implement the research needed to develop the tagging analysis and stock assessment. Recent information on reproductive biology (Schaefer and Fuller 2019), growth (SAC-13 Inf-J), and a review of stock structure (Schaefer 2008) is available, but information on natural mortality is borrowed form an old tagging study in the WCPO. It is possible that natural mortality could be estimated from the tagging analysis. An index of abundance based on echosounder FADS has been developed (FAD-07-03) and was used in the stock assessment. Relationships between spatial distribution of skipjack and the environment are also being developed (Project J.2.a) and may be used in the tagging analysis. The updated risk analysis will be applied to skipjack tuna if appropriate. A review of the skipjack assessment was conducted in 2022 (WSSKJ-01).

Main expected workplan deliverables

2021 Review of assessment methods (SAC-12)

2022 Interim stock assessment and preliminary results of the tagging analysis (SAC-13)

2022 External review of the skipjack assessment and tagging analysis (WSSKJ-01)

2023 Benchmark assessment (SAC-14)

TABLE 1.1.a. Timeline for skipjack tuna workplan 2021-2024

2021	Status and reports	
Fall: Initiate development of the tagging analysis	Project H.3.a	Initiated, SAC-13-08, SAC-14 INF-E
2022		
Jan-Feb workshop on improving metrics and their scoring for the IATTC risk analysis and Nov-October workshop on model weighting.	Unfunded project H.1.g	Completed, WSRSK-01, WSRSK-02
Conduct growth analysis	Project H.3.c	
Tagging cruise		
May: Present interim assessment and preliminary results of the tagging analysis at SAC		Completed, SAR-23
Summer: Initiate development of the YPR analysis/stock assessment	Project H.3.b	Not done (perhaps delete or change to 2023 to improve assessment and integrate tagging results)
Summer/Fall: External review of stock assessment and tagging analysis		Completed, WSSKJ-01
2024		
May: Present benchmark Assessment at SAC		

TABLE 1.1.b. Projects included in the skipjack tuna work plan, 2021-2024. **Green**: completed; **blue**: funded; **red**: unfunded; **pink**: partially funded (funded components completed, other components pending) **orange**: IATTC staff and/or collaborators. Text struck through indicates completed or terminated projects.

Target/Project		Timeframe & status				
Target/Project	2021	2022	2023	2024		
SSESSMENT RESEARCH						
analysis of recent skipjack tagging data						
tock assessment		*				
stimate skipjack growth rates from recent tagging data						
Quantify the relationship between vessel operational characteristics and fishing mortality						
Workshop on improving metrics and their scoring for the IATTC risk analysis						
xternal review of skipjack assessment and tagging analysis						
IEW DATA SOURCES						
ATTC Regional Tuna Tagging Program (RTTP) - EPO						
NDICES OF ABUNDANCE						
Developing alternative buoy-derived tuna biomass indexes						
IFE HISTORY DATA						
valuate the Pacific-wide population structure of bigeye and skipjack tunas, using genetic analyses						
	Analysis of recent skipjack tagging data Cock assessment Stimate skipjack growth rates from recent tagging data Luantify the relationship between vessel operational characteristics and fishing mortality Vorkshop on improving metrics and their scoring for the IATTC risk analysis Sternal review of skipjack assessment and tagging analysis EW DATA SOURCES ATTC Regional Tuna Tagging Program (RTTP) - EPO IDICES OF ABUNDANCE eveloping alternative buoy-derived tuna biomass indexes FE HISTORY DATA	SSESSMENT RESEARCH nalysis of recent skipjack tagging data cock assessment stimate skipjack growth rates from recent tagging data uantify the relationship between vessel operational characteristics and fishing mortality /orkshop on improving metrics and their scoring for the IATTC risk analysis kternal review of skipjack assessment and tagging analysis EW DATA SOURCES ITTC Regional Tuna Tagging Program (RTTP) - EPO IDICES OF ABUNDANCE eveloping alternative buoy-derived tuna biomass indexes FE HISTORY DATA	SSESSMENT RESEARCH nalysis of recent skipjack tagging data cock assessment stimate skipjack growth rates from recent tagging data uantify the relationship between vessel operational characteristics and fishing mortality /orkshop on improving metrics and their scoring for the IATTC risk analysis kternal review of skipjack assessment and tagging analysis EW DATA SOURCES ITC Regional Tuna Tagging Program (RTTP) - EPO IDICES OF ABUNDANCE eveloping alternative buoy-derived tuna biomass indexes FE HISTORY DATA	SSESSMENT RESEARCH nalysis of recent skipjack tagging data cock assessment stimate skipjack growth rates from recent tagging data uantify the relationship between vessel operational characteristics and fishing mortality /orkshop on improving metrics and their scoring for the IATTC risk analysis kternal review of skipjack assessment and tagging analysis EW DATA SOURCES ITIC Regional Tuna Tagging Program (RTTP) - EPO IDICES OF ABUNDANCE eveloping alternative buoy-derived tuna biomass indexes FE HISTORY DATA		

^{*}Interim assessment conducted in 2022, benchmark in 2024

WORK PLAN TO IMPROVE THE STOCK ASSESSMENT FOR YELLOWFIN TUNA

An external review for the yellowfin tuna stock assessment took place in December 2019. The staff completed a benchmark assessment for yellowfin tuna in 2020. The assessment was composed by 48 models weighted using a risk analysis approach and combined to provide management advice. A new purse-seine spatiotemporal model was used to produce the main index of abundance. The models represented several hypotheses about the stock. However, one of the main overarching hypotheses, stock structure, was not possible to address extensively. There are several hypotheses that need to be investigated, including the possibility of a southern population best represented by a longline-based index of abundance. The staff plans to address stock structure hypotheses soon and to investigate the ability to estimate abundance and abundance trends in the assessment. The staff developed new natural mortality models that are now incorporated into the Stock Synthesis platform. The staff is actively tagging yellowfin tuna, although with lower emphasis than skipjack, within the regional tuna tagging program, and had recently submitted a manuscript on the previous tagging data. The new information and technical capabilities will allow the staff to explore different life-history hypotheses for yellowfin tuna in the EPO.

Main expected work plan deliverables

2021: CAPAM natural mortality workshop (Workshop report); Risk assessment methodology (Workshop report)

2022: Advance the understanding of the longline data of different fleets and potential indices of abundance (Workshop report); Spatiotemporal models (Workshop report);

2023: Explore alternative hypotheses of stock structure and life-history for YFT in exploratory stock assessment models (SAC 14 document); External review (Workshop report); Best practices in stock assessment (presentation)

2024: Benchmark stock assessment model (SAC 15 document)

TABLE 1.2.a. Timeline for yellowfin tuna work plan, 2021-2024

2021						
CAPAM natural mortality workshop						
Longline work (pending data availability)	H.1.e (ext)					
2022						
Workshop on improving metrics and their scoring for the IATTC risk analysis	H.1.g (unfunded)					
Longline work (pending data availability)	H.1.e. (ext)					
Spatiotemporal models	H.1.f					
Preliminary spatial models	H.1.b phase 2					
2023						
External review	T.1.b phase 2					
Exploratory models	H.1.b phase 2					
2024						
Benchmark yellowfin assessment						

TABLE 1.2.b. Projects included in the yellowfin tuna work plan, 2021-2024. **Green**: completed; **blue**: funded; **red**: unfunded; **pink**: partially funded (funded components completed, other components pending); **orange**: IATTC staff and/or collaborators. Text struck through indicates completed or terminated projects.

SSP	Toward /Duningt			Timeframe & status				
ref.	Target/Project	2021	2022	2023	2024			
MONIT	MONITORING STOCK STATUS AND MANAGEMENT ADVICE							
H.4.a	Conduct routine stock assessments of tropical tunas and indicators							
J.2.a	Quantification of the relationship between vessel operational characteristics and fishing mortality							
	ASSESSMENT RESEARCH							
H.1.b	Improve the yellowfin tuna stock assessment phase 2: Explore alternative hypotheses of stock structure and life-history for YFT in exploratory stock assessment models							
X.1.c	CAPAM workshop on natural mortality							
H.1.g	Workshop on improving metrics and their scoring for the IATTC risk analysis							
T.1.b	External review of yellowfin tuna assessment							
	LIFE HISTORY DATA							
E.2.a	Investigate spatiotemporal variability in the age, growth, maturity, and fecundity of yellowfin tuna in the EPO							
E.3.a	Investigate geographic variation in the movements, behavior, and habitat utilization of yellowfin tuna in the EPO							
	INDICES OF ABUNDANCE							
H.1.e	Advance the understanding of the longline data of different fleets and potential indices of abundance							
H.1.f	Workshop on improving spatio-temporal methods for tuna CPUE and length composition standardization							
	NEW DATA SOURCES							
J.3.a	Developing alternative buoy-derived tuna biomass indexes							
E.4.a	Multi-year tuna tagging study							

WORK PLAN TO IMPROVE THE STOCK ASSESSMENT FOR BIGEYE TUNA

An external review for the bigeye tuna stock assessment took place in March 2019. The staff completed a benchmark assessment for bigeye tuna in 2020. Different from the previous assessment approach that relies on one base-case model, the new benchmark assessment includes 44 reference models which are weighted using a risk analysis approach to provide management advice. The reference models for bigeye tuna are developed based on key hypotheses to explain the recruitment shift, fit to longline composition data, and the steepness of the stock-recruit relationship. The risk analysis for bigeye tuna shows that the weighted management quantities are bimodal. The optimistic group of models suggests that the current fishing mortality is well above the target reference level while the pessimistic group of models suggests that the current fishing mortality has greatly exceeded the target reference level.

The staff has conducted an exploratory analysis for the stock assessment of bigeye tuna (SAC-14-05). In brief, six major modifications have been made to the stock assessment models since the last benchmark assessment was conducted. These modifications fall into three categories: fishery definitions, survey fleet characteristics, and fishery fleet characteristics. Model diagnostics indicate that, overall, the six modifications significantly improve the stock assessment models for bigeye tuna including an improved fit to data, reduced magnitude of recruitment shift, reduced data conflict, estimated more realistic initial conditions, and a better-performing age-structured production model. More importantly, preliminary results suggest that the improved stock assessment models for bigeye tuna can potentially reduce or even resolve the bimodal pattern observed in management quantities. The staff has identified several desirable research projects that can be conducted before the 2024 benchmark assessment to further improve the stock assessment of bigeye tuna.

Main expected work plan deliverables

2021: CAPAM natural mortality workshop (Workshop report)

2022: Workshop on improving the risk analysis for the tropical tunas in the EPO (Workshop report)

Advance the understanding of the longline data of different fleets and potential indices of abundance (Workshop report)

2023: Exploratory analysis for the stock assessment of bigeye tuna in the EPO (SAC-14-05)

Risk assessment methodology (Workshop report)

CAPAM tuna stock assessment good practices (Workshop report)

2024: Benchmark stock assessment model (SAC 15 document)

TABLE 1.3.a. Timeline for bigeye tuna work plan, 2021-2024

2021	
CAPAM natural mortality workshop	
2022	
Workshop on improving the risk analysis for the tropical tunas in the EPO	H.1.a (unfunded)
2023	
Preliminary assessment models	
External review	T.1.a phase 2
2024	
Benchmark stock assessment	

TABLE 1.3.b. Projects included in the bigeye tuna work plan, 2021-2024. **Green**: completed; **blue**: funded; **red**: unfunded; **pink**: partially funded (funded components completed, other components pending); **orange**: IATTC staff and/or collaborators. Text struck through indicates completed

SSP	Towart/Ducinet	Timeframe & status							
ref.	Target/Project	2021	2022	2023	2024				
MONIT	ORING STOCK STATUS AND MANAGEMENT ADVICE								
H.4.a	Conduct routine stock assessments of tropical tunas and indicators								
J.2.a	Quantification of the relationship between vessel operational characteristics and fishing mortality								
	ASSESSMENT RESEARCH								
H.1.b	Improve the bigeye tuna stock assessment								
H.1.g	Workshop on improving the risk analysis for the tropical tunas in the EPO								
T.1.a	External review of bigeye tuna stock assessment								
X.1.c	CAPAM workshop on natural mortality								
	INDICES OF ABUDANCE								
H.1.e	Advance the understanding of the longline data of different fleets and potential indices of abundance								
H.1.f	Workshop on improving spatiotemporal methods for CPUE and length composition standardization								
J.3.a	Developing alternative buoy-derived tuna biomass indices								

WORK PLAN FOR MANAGEMENT STRATEGY EVALUATIONS (MSE)

The process of developing MSEs, a major objective of the IATTC and other organizations, consists of two parts. One is highly technical, and is carried out by scientific experts, but the other, which involves defining objectives, performance metrics, and candidate management strategies, requires input and participation of managers and other stakeholders. Those two parts should evolve in synergy. Stakeholder participation throughout the MSE process is central to its success and will be facilitated by an understanding of the MSE process and its components, and by strengthening communication among scientists, managers, and other stakeholders. The proposed work plan combines support for the staff in the technical development of MSE for tropical tunas and a series of workshops for training and enhancing dialogue and communication among all interested parties regarding the MSE process for tropical tunas. The stakeholder dialogue component will focus on the three tropical species (BET, YFT, SKJ). The initial technical MSE work will continue to focus on bigeye tuna, and will move to the other species towards the end of current workplan. The rationale to focus the initial technical work on BET is based on it being the species that has historically needed the strictest management, the recent work to improve BET modeling toward building BET operating models, the lack of assessment models (or operating models) for SKJ and the need for additional work on the YFT modeling to be able to incorporate relevant hypotheses for assessment and operating models. The work includes additional improvements to the bigeye stock assessment model, which will be used as a basis for the operating model used in the MSE. The current MSE workplan for tropical tunas extends to 2024 and is funded from 2021 to 2023 by the European Union, funding for 2024 and beyond has not been secured yet. The IATTC staff is also collaborating with other organizations, such as the ISC, in Pacific-wide MSEs for albacore and Pacific bluefin tunas.

Main expected deliverables (see individual project reports for details):

- **2018:** Improved bigeye assessment for use as spatial operating model (OM)
 - Workshop on training, communication, and evaluation of management strategies for tuna fisheries in the EPO
- **2019:** SAC-10: Report improvements to bigeye model for its use as OM; alternative reference points and harvest control rules (HCRs) for dorado. Introductory harvest strategies workshops for the EPO Tuna Industry
 - Workshop for scientists-managers to elicit objectives, performance metrics
- **2020:** Work on alternative ways to incorporate uncertainty in parameters and model structure during the MSE modeling phase, including incorporating results from the risk analysis
- 2021: Workshop to discuss alternative HCRs and refine strategy elements from previous Workshops
 - SAC-12 and Annual Meeting: Report on revised MSE plan and outcomes of workshops
 - Technical development of MSE components and framework, testing.
- 2022: Workshop to show MSE preliminary results, gather feedback, plan additional evaluation work
 - SAC-13 and Annual Meeting: Report on revised MSE plan
 - Technical implementation of MSE, evaluation work.
- 2023: Workshop to show MSE updated results, gather feedback, plan additional evaluation work.
 - SAC-14 and Annual Meeting: Report on revised MSE plan
 - Technical implementation of revised MSE, evaluation
- 2024: Workshop to discuss MSE results, plan for other tropical tunas
 - SAC-15 and Annual Meeting: Report and presentation of MSE results and plan for other tropical tunas.
 - Presentation of revised MSE results incorporating stakeholder input to IATTC Annual Meeting.

GREEN: COMPLETED; BLUE: FUNDED; RED: UNFUNDED, Text struck through indicates completed or terminated projects

SSP	Target/Project		201	18 2	<u> </u>	20	20	2021	_	_		23	2024
ref.			1	2	1 2	1	2	1 2	1	2	1	2	1 2
	1. SUSTAINABLE FISHERIES												
	Goal I: Test harvest strategies using Management Strategy Evaluation (MSE)												
I.1.	Conduct a comprehensive MSE for bigeye tuna and plan MSEs for the other tropical tuna spec	cies											
I.1.a	Stakeholder and technical MSE workshops												
	Technical meetings to agree on overall/revised MSE Plan by IATTC staff and collaborator												
	Stakeholder workshops on training and communication on MSE development and resu	lts											
	2. Technical development of MSE, HCR, MP, outputs												
	a. Improve the bigeye assessment for use as spatial OM												
	b. Run preliminary simulations with spatial OM												
	a. Run preliminary MSE based on initial input from managers and stakeholders												
	b. Run final MSE based on revised input from managers and stakeholders												
	c. Present evaluated HCR/MP to Commission, plan work for other tropical tunas												
1.2.	Collaborate with ISC in Pacific-wide MSEs for albacore and Pacific bluefin tunas	ALB						*	*	*	*	*	
	(*dependent on ISC scheduling)	PBF						*	*	*	*	*	
1.3	Initiate MSE work to evaluate indicator-based harvest strategies for prioritized species and												•
	species of specific interest												
	Identify and correct the purse-seine fleet catch for bias caused by the COVID-19 pandemic in												
	2020-2021												
I.3.a	Evaluate potential reference points for dorado in the EPO												
	2. KNOWLEDGE TRANSFER AND CAPACITY BUILDING												
	Goal R: Improve communication of scientific advice Evaluate potential reference points for												
	dorado in the EPO												
R.1	Improve communication of the staff's scientific work to CPCs												
•													
R.1	Workshop on training, communication and evaluation of management strategies for tuna fish	neries	in t	he E	PO	Goal	R: Ir	mpro	ve c	com	mun	icat	ion
.a	of scientific advice												
	Other MSE workshops for scientists-managers (to be planned) Improve communication of the												
	staff's scientific work to CPCs								1				
R.1.b	Technical development, communication and evaluation of MSEs for tropical tuna fisheries in	the											
	EPO involving managers, scientists and other stakeholders								-			_	
R.2	a. Participate in global initiatives for the communication of science: t-RFMO MSE working												
	group Other MSE workshops for scientists-managers (to be planned)												

SSP	Towart /Dwainet	2018		.8 2019		202		202	2021 2022		2 2023		3	2024
ref.	Target/Project	1	2	1	2	1	2	1	2	1	2	1	2	1 2
R.1.b	3. SCIENTIFIC EXCELLENCETechnical development, communication and evaluation of MSEs for													
	tropical tuna fisheries in the EPO involving managers, scientists and other stakeholders													
	Participate in global initiatives for the communication of science: t-RFMO MSE working group													
	3. SCIENTIFIC EXCELLENCE													
	Goal T: Implement external reviews of the staff's research													
T.1.	External review of bigeye assessment			_										
T.2.	Publications in journals													

WORK PLAN FOR THE FAD FISHERY: IMPROVE DATA COLLECTION AND MANAGEMENT, AND MITIGATE ECOLOGICAL IMPACTS

The expansion of FAD fisheries worldwide poses several challenges for tuna RFMOs. First, with the expansion has come the need for improved data collection to provide better management advice on an ever-evolving fishery. Currently, much of the detailed data on the EPO FAD fishery is collected by observers aboard Class-6 vessels. However, new resolutions and technological advances offer the possibility of collecting additional detailed data on FAD-related activities, including information provided by fishing crews on FAD form 9/2018v2 (Resolution C-19-01), raw buoy data to be provided to the IATTC staff under Resolution C-21-04, and the use of electronic monitoring and other technologies (e.g. smartphone apps employing AI, rapid genomic tests for improved species identification) to supplement data collected by on-board observers. Second, because the FAD fishery has different impacts on the ecosystem, in terms of marine pollution, impacts on sensitive habitats, bycatches of non-target species, and catches of juveniles of target species, than other components of the purse-seine fishery, there is an urgent need to develop and test conservation and management measures that will contribute to mitigate these effects, such as gear modifications, definitions of best handling and release of sensitive species, guidelines for new FAD designs, quantification and remediation of stranding events, and assessment of different types of spatial and temporal closures on target and non-target species, among others.

The IATTC staff is currently working on numerous projects related to the FAD fishery, and has submitted proposals for funding to help fill remaining data and knowledge gaps; these are shown in the work plan below.

Main expected deliverables (see individual project reports for details):

2018: Reports summarizing current data gaps and potential improvements

2018-2023: Training workshops to expand and improve data collection

2020-2023: Pilot study on remote and electronic identification of FADs

Data-driven recommendations for the implementation of electronic monitoring in the purse-seine fleet

Quantitative evaluation of the relationship between the FAD fishery and fishing mortality

2021-2023 and beyond: Guidelines for state-of-the-art data-collection procedures for the purse-seine fishery; improved data quality and reporting procedures; better understanding of impacts of FADs on target and non-target sensitive species, as well as habitats and ecosystem; more ecologically-friendly FAD designs, and guidelines for their implementation and use; assessment of the effectiveness of different type of spatial and temporal closures on target and non-target sensitive species; a better understanding of climate change impacts on the FAD fishery.

Green: completed; blue: funded; red: unfunded

SSP	Tarrat/Dania st		Time	eframe & st	atus			
ref.	Target/Project	2018	2019	2020	2021	2022	2023	2024
DATA								
Goal B	: Identify and prioritize opportunities to improve data quality and expand data types a	nd cov	erage					
B.1.a	Improving smart species identification tools							
B.2.	Expand on-board data collection to small purse seiners: train observers and fishing							
	crews							
Goal C	: Facilitate the improvement of data quality, coverage, and reporting by CPC data colle	ection p	rograms					
C.1.	Purse-seine fleet: Improve data reporting and content (Resolutions C-19-01 and C-21-							
	04; SAC and WG-FADs recommendations)							
C.2.b	Pilot study of electronic monitoring (EM) of the activities and catches of longline							
	vessels							
Goal D	: Investigate the use of new technologies to improve data quality							
D.1.a	Exploring technologies for remote identification of FADs							
D.2.a	Pilot study of electronic monitoring of the activities and catches of purse-seine							
	vessels							
Goal C	: Provide training opportunities for scientists and technicians of CPCs							
Q.3	Workshops for vessel crews, industry, and national authorities on requirements of C-							
	19-01 and C-21-04 (WG-FADs Recommendation endorsed by SAC)							
CONSI	ERVATION AND MANAGEMENT							
Goal J	: Improve our understanding of the effects of the operational characteristics of the fish	nery on	fishing m	ortality, st	ock asse	essment	s, and	
manag	gement advice							
J.1.a	Temporal trends and variability in the spatial distribution of tropical tuna purse-seine							
	fishing							
J.2.a	Quantification of the relationship between vessel operational characteristics and							
	fishing mortality							
J.2.b	Identifying operational characteristics associated with mobulid bycatch in the eastern							
	Pacific Ocean							
J.3.a	Pilot study on developing alternative buoy-derived tuna biomass indices							
Goal N	1: Mitigate the ecological impacts of tuna fisheries							
M.1.a	Evaluate the effect of the depth of non-entangling FADs on catches of tunas and							
	bycatches of other species in the purse-seine fishery							
	Test sorting grids (with emphasis on reducing catches of juvenile bigeye)							
M.3.a	Estimate bycatch and discard rates at FADs, by species, and identify "hot spots"							
M.5.a	Develop and test non-entangling and biodegradable FADs							

SSP	Towark/Duciash		Time	frame & st	atus			
ref.	Target/Project 2018		2019	2020	2021	2022	2023	2024
M.5.b	Reducing losses, and fostering recovery, of FADs in the purse-seine fishery in the EPO							
M.1.d	Developing and testing bycatch release devices in tuna purse-seiners							
	Developing dynamic species distributions models to inform conservation and management of non-target species and communities							
	Manta and devil ray post-release survival, movement ecology, and genetic population structure							
	Evaluating knowledge and data gaps to the implementation of best handling and release practices for vulnerable species in IATTC fisheries							
	Investigating post release survival of silky sharks captured in class 2-5 purse seine vessels							
O.2.c	Temporal network analysis of bycatch communities caught in purse-seine fisheries							
N.2.b	Supporting climate-ready and sustainable fisheries							
M.3.b	Spatial and temporal closures and the tradeoff between bycatch and target catches							
	Definition of guidelines to reduce the impact of lost and abandoned FADs on marine turtles							

WORK PLAN TO IMPROVE DATA COLLECTION AND STOCK ASSESSMENTS FOR SHARKS

Paragraph 1 of Resolution <u>C-16-05</u> on the management of shark species requires that "the IATTC scientific staff shall develop a workplan..., for completing full stock assessments for the silky shark ... and hammerhead sharks ..."

As the staff has noted previously, improving shark fishery data collection in the EPO is essential if conventional stock assessments and/or other indicators of stock status are to be developed for sharks. An attempt to assess the status of the silky shark in the EPO using conventional stock assessment models was severely handicapped by major uncertainties in the fishery data, and stock assessment work on hammerhead sharks is currently not possible due to the scarcity of data for this taxon. Without reliable catch and composition data and indices of abundance for all fisheries catching sharks in the EPO, any further attempts at such assessments are problematic. In this regard, the lack of funding for Project C.4.b (see IATTC-93-06c) is also problematic.

The staff developed a work plan to improve data collection and stock assessments for sharks, focused on all EPO fisheries that interact with silky and hammerhead sharks, and obtained funds from FAO-GEF to improve data collection for the coastal longline and gillnet fisheries, which have the greatest deficiencies and are estimated to take a large fraction of the shark catches. The staff is developing an experimental design for a long-term shark fishery sampling program in the EPO, for presentation to the SAC and the Commission in 2020 and hopes to deliver some form of stock assessments of silky and hammerhead sharks by the end of the SSP time frame in 2023. The type of assessment applied to each species will depend on the data available. In addition, the work plan involves bycatch mitigation activities aimed at reducing fishing mortality of sharks.

Main expected deliverables (see individual project reports for details):

2019: Proposal for long-term sampling program for shark catches by artisanal fisheries in Central America

2023: Assessments of silky and hammerhead sharks in the EPO

Green: completed; blue: funded; red: unfunded

SSP	Towart/Duniont		tus						
ref.	Target/Project	2018	2019	2020	2021	2022	2023		
	DATA								
Goal B:	Goal B: Conduct a review of current IATTC/AIDCP data collection programs, identify and prioritize opportunities to improve data quality and								
expand	expand data types and coverage								
B.1.a	Improving smart species identification tools								
B.2.	Expand on-board data collection to small purse seiners								
B.3.a	Individual Vessel Limit pilot study								
Goal C:	Goal C: Facilitate the improvement of data quality, coverage, and reporting by CPC data collection programs								
C.1.a	Catch bias estimation								
C.4	Artisanal fisheries (coastal developing CPCs)								

SSP	Toward / Duningt	Timeframe & status								
ref.	Target/Project	2018	2019	2020	2021	2022	2023			
C.4.a	Improving data collection for Central American shark fisheries: develop sampling protocols for catch and effort estimation (FAO-GEF ABNJ project)									
	Identify all unloading sites and obtain order-of-magnitude estimates of total catch and effort									
	Design and test sampling protocols for species and size composition sampling									
C.4.b	Long-term sampling program for shark catches of artisanal fisheries in Central America									
C.4.c	Improving the monitoring and assessment of shark stocks in the Eastern Pacific Ocean: expansion to Ecuador, Mexico and Peru									
	Series of workshops on improvements in data collection and provision to provide recommendations for updating the data provision Resolution C-03-05									
Goal D:	Investigate the use of new technologies to improve data quality									
D.2.a	Pilot study of electronic monitoring of the activities and catches of purse-seine vessels									
	LIFE HISTORY DATA									
F.2.a	Investigate the movements, behavior, and habitat utilization of silky sharks in the EPO									
	MONITORING POPULATION STATUS AND MANAGEMENT ADVICE									
Goal H:	Improve and implement stock assessments, based on the best available science									
H.5	Undertake the research necessary to develop and conduct data-limited assessments for									
	prioritized species (Assessments of silky and hammerhead sharks in the EPO)									
H.5.a	Revise trend estimation methods for purse-seine silky shark indices for the EPO									
Goal L:	Evaluate the ecological impacts of tuna fisheries									
J.2.b	Identifying operational characteristics associated with mobulid bycatch in the eastern Pacific Ocean									
L.1.a	Develop habitat models for bycatch species caught in the EPO to support ecological risk assessments (ERAs)									
L.1.b	Develop a flexible spatially-explicit ERA approach for quantifying the cumulative impact of tuna fisheries on data-limited bycatch species in the EPO									
L.2.a	Develop and update Productivity-Susceptibility Analyses (PSAs) of tuna fisheries in the EPO									
L.2.b	Vulnerability assessment of shark bycatch in EPO tuna fisheries using the EASI-Fish approach									
L.2.c	Assessing the efficacy of potential management options for highly vulnerable shark species in the EPO									

SSP	Toward (Dunious		Tim	efram	e & sta	atus	
ref.	Target/Project	2018	2019	2020	2021	2022	2023
Goal N:	Improve our understanding of the interactions among environmental drivers, climate, and fisherie	:S					
	Analyze EPO bycatch data to assess the influence of environmental drivers on catches and vulnerability						
	BYCATCH MITIGATION						
Goal M:	Mitigate the ecological impacts of tuna fisheries						
M.1.a	Evaluate the effect of the depth of non-entangling FADs on catches of tunas and bycatches of						
	other species in the purse-seine fishery						
M.1.d	Developing and testing bycatch release devices in tuna purse-seiners						
M.2.a	Evaluate the post-release survival of silky sharks captured by longline fishing vessels in the						
	equatorial EPO, using best handling practices						
M.2.b	Evaluate best handling practices for maximizing post-release survival of silky sharks in longline						
	fisheries, and identification of silky shark pupping areas for bycatch mitigation						
M.2.c	Manta and devil ray post-release survival, movement ecology, and genetic population structure						
M.2.d	Evaluating knowledge and data gaps to the implementation of best handling and release						
	practices for vulnerable species in IATTC fisheries						
M.2.e	Investigating post release survival of silky sharks captured in class 2-5 purse seine vessels						
M.3.a	Estimate bycatch and discard rates at FADs, by species, and identify "hot spots"						

CURRENT AND PLANNED PROJECTS, BY THEME

DATA COLLECTION FOR SCIENTIFIC SUPPORT OF MANAGEMENT

PROJECT A.1.a: Da	ntabase and Observer Data Collection Program Regular Activities								
THEME: Data colle	ection								
GOAL: A. Database	e maintenance, preservation, and access								
TARGET: A.1. Routine tasks									
EXECUTION : Bycat	EXECUTION : Bycatch and IDCP Program								
Objectives Continue observer data collection program regular activities required by the Antig									
Background	The AIDCP requires that all trips by Class-6 purse-seine vessels (carrying capacity > 363 t) in the EPO carry an observer aboard; the IATTC observer program covers 50% of trips. Observer records are the primary source of data on the purse-seine fishery. The Antigua Convention and various IATTC resolutions require that observers collect information on the tuna purse-seine fishery. The Bycatch-IDCP program is instrumental in training observers from national programs and under agreements with other organizations.								
Relevance for management	Observer data are a key element for stock assessments and recommendations by the IATTC scientific staff								
Duration	Continuous								
Workplan and status	Continue to process new data. Seek opportunities to improve data collection and processing.								
External collaborators	Coordination with national and regional observer programs is essential and required.								
Deliverables	IATTC staff processed data from 497observed trips initiated during 2021. No alignment of dolphin safety panel in purse-seine net, 2021								

PROJECT A.1.a: Routine activities of the Bycatch and IDCP Program

Reports/publications/presentations

Presentations for the AIDCP seminar were updated with new resolution requirements relevant to operators, and made available to the national programs.

PROJECT A.3.a. C	onversion of all remaining Visual Basic 6 (VB6) computer programs to Visual Basic							
Net (VB.net).								
THEME: Data coll	ection							
GOAL: A. Databas	e maintenance, preservation, and access							
TARGET: A.3. Star	TARGET: A.3. Standardize and automate data submissions							
EXECUTION : Data	Collection and Database Program							
Objectives	Re-write in VB.net all Visual Basic (VB) version 6 computer programs still in use by							
	the IATTC and supported national observer programs.							
	Work with national programs to install and test in the local environments, and							
	train national program staff.							
Background	IATTC staff developed customized data entry and editing programs using VB.							
	Microsoft has terminated support for VB6, so the development environment no							
	longer runs on current Microsoft operating systems.							
	The code must be re-written in a supported programming language.							
Relevance for	At some point the compiled VB6 programs will cease to work, and data required							
management	for stock management would not be available.							
Duration	2 more years – planned completion in 2021							
Work plan and	Late 2014: project initiated.							
status	March 2020: conversion 75% complete.							
	April-December: Continue conversion, prioritizing the most important computer							
	programs.							
External	Existing staff are completing the project, rather than hiring outside programmers.							
collaborators								
Deliverables	Completion of conversion of all VB6 computer programs.							
	Replacement of all VB6 computer programs in IATTC and national programs with							
	VB.net programs.							
	Provide technical support to national programs during transition.							

PROJECT A.3.b: D	evelop databases of biological and fisheries parameters to support Ecological Risk								
Assessment and e	ecosystem models								
THEME: Data colle	ection								
GOAL: A. Databas	GOAL: A. Database maintenance, preservation, and access								
TARGET: A.3. Standardize and automate data submissions									
EXECUTION : Data Collection and Database Program, Biology and Ecosystem and Bycatch Program									
Objectives	Develop a comprehensive database of best-available biological and fisheries data								
	to provide key parameters for Ecological Risk Assessment (ERA) and ecosystem								
	models								
Background	The Antigua Convention requires the IATTC to ensure the sustainability of target,								
	associated, and dependent species affected by EPO tuna fisheries, and the								
	ecosystem to which they belong.								
	ERA and ecosystem models, used by IATTC staff to assess the ecological impacts of								
	tuna fisheries in the EPO, require information on biological, physiological and								
	trophodynamic characteristics of thousands of species in the EPO ecosystem.								
	A database with the most up-to-date information for impacted species is required								
Relevance for	to expedite the initial parameterization, or updating, of future models.								
	The database will contain data needed for ERAs and ecosystem models, used to identify and prioritize data collection, mitigation, and/or management measures								
management	for vulnerable species.								
	The databases could be shared with scientists of CPCs.								
Duration	2018–2023								
Workplan and	Biological and ecological literature searches for species that have been								
status	documented to interact with EPO tuna fisheries								
Status	Identify fishery-related susceptibility parameters for bycatch species								
	Update length-weight relationships and average weight by species to facilitate								
	various staff activities and reporting (e.g., Fishery Status Report).								
External	Scientists from CPCs interested in contributing to and/or using the databases								
collaborators									
Deliverables	Comprehensive life history and susceptibility database with fishery-specific								
	information that can be shared with IATTC CPCs for those wishing to develop ERAs								
	for a particular region and/or fishery.								

PROJECT A.3.b: Develop databases of biological and fisheries parameters to support Ecological Risk Assessment and ecosystem models

Updated: May 2023

Progress summary for the reporting period

A preliminary life-history database has been developed for all species reported to have interacted with industrial purse-seine, and longline fisheries as well as the predominant small-scale coastal longline and gillnet fisheries.

Values for fisheries-related susceptibility parameters have been obtained for about 50 of the 110 bycatch species that interact with EPO tuna fisheries. Since the initial development of the database in 2018, a significant update for 32 shark species was undertaken in 2022 for the first EASI-Fish assessment for sharks in the EPO.

A similar initiative has been developed by the SPC and discussions are underway to develop a Pacific-wide life-history database.

New task: update length-weight relationships and average weight of bycatch species to improve various staff activities and reporting (e.g., Fishery Status Report).

Challenges and key lessons learnt

The main challenge is sourcing datasets for rare/infrequently caught bycatch species with sufficient sample sizes across a wide size spectrum

Reports/publications/presentations

Five manuscripts that use these life-history and susceptibility data have been prepared for submission to scientific journals or IATTC presentations:

Griffiths, S.P. and Lezama-Ochoa, N. 2021. A 40-year chronology of spinetail devil ray (*Mobula mobular*) vulnerability to eastern Pacific tuna fisheries and options for future conservation and management. *Aquatic Conservation: Marine and Freshwater Ecosystems* 31.

Griffiths, S.P., Kesner-Reyes, K., Garilao, C., Duffy, L.M., Román, M.H., 2018. Development of a flexible ecological risk assessment (ERA) approach for quantifying the cumulative impacts of fisheries on bycatch species in the eastern Pacific Ocean. 9th Meeting of the Scientific Advisory Committee of the IATTC, 14-18 May 2018, La Jolla, California, USA. Document SAC-09-12.

Griffiths, S.P., Lezama-Ochoa, N., Román, M.H., 2019. Moving towards quantitative ecological risk assessment for data-limited tuna fishery bycatch: application of "EASI-Fish" to the spinetail devil ray (Mobula mobular) in the eastern Pacific Ocean. 9th Meeting of the IATTC Working Group on Bycatch, 11 May 2019, San Diego, California, USA. Document BYC-09-01.

Griffiths, S.P., Kesner-Reyes, K., Garilao, C., Duffy, L.M., Román, M.H., 2019. Ecological Assessment of the Sustainable Impacts of Fisheries (EASI-Fish): a flexible vulnerability assessment approach to quantify the cumulative impacts of fishing in data-limited settings. *Marine Ecology Progress Series* 625, 89-113.

Griffiths, S.P., Wallace, B., Swimmer, Y., Alfaro-Shigueto, J., Mangel, J.C., Oliveros-Ramos, R., 2020. Vulnerability status and efficacy of potential conservation measures for the east Pacific leatherback turtle (*Dermochelys coriacea*) stock using the EASI-Fish approach. *10th Meeting of the IATTC Working Group on Bycatch, 10 September 2020, La Jolla, California, USA. Document BYC-10-01*.

Griffiths, S.P., Fuller, L.M., Potts, J., Nicol, S., 2022. Vulnerability assessment of sharks caught in eastern Pacific Ocean pelagic fisheries using the EASI-Fish approach. 13th Meeting of the Scientific Advisory Committee of the IATTC, 16-20 May 2022, La Jolla, California, USA. Document SAC-13-11, 80.

Comments:

-

	es of workshops on improvements in data collection and provision to provide	
recommendations for updating the data provision Resolution <u>C-03-05</u>		
THEME: Data collection for scientific support of management		
	naintenance, preservation, and access	
	rdize and automate data submissions	
EXECUTION : Stock A	ssessment Program, Ecosystem and Bycatch Program, Data Program, Policy Program	
Objectives	To hold a series of workshops, by gear type, on data provision to develop	
	standardized reporting templates. The ultimate goal is to update Resolution <u>C-03-05</u>	
	to align data reporting requirements with the Antigua Convention, and to harmonize	
	them, where possible, with FAO and other tuna Regional Fisheries Management	
	Organization's (t-RFMOs) data collection and reporting standards (<u>SAC-12-16</u> see	
	section B.3. "General Data Provisions").	
Background	The Antigua Convention has been in force for over a decade, but the pace of data	
	provision of the data types required by the staff to adequately meet the obligations	
	under the Convention, as well as its objectives and those of the ongoing IATTC's	
	Strategic Science Plan (2019-2023, <u>IATTC-93-06a)</u> has lagged.	
	Resolution <u>C-03-05</u> constitutes the foundation of staff's scientific research to	
	demonstrate ecological sustainability within the scope of the Convention.	
	Stock assessments of tuna and tuna-like species have been hampered by restricted access	
	to high resolution, set-by-set, time-series data (see, for example, recent technical	
	challenges in <u>SAC-11-06</u> ; <u>SAC-11-07</u> ; <u>IATTC-95-05</u>).	
	Ecological analyses have been hampered by the lack of quality data on species caught	
	as bycatch in the various fisheries, with limited to no data available for fisheries other	
	than large purse-seine vessels (IATTC Class-6; fish carrying capacity > 363 t) that carry	
	observers onboard for each trip (e.g. see <u>SAC-13-10</u> , <u>SAC-13-11</u>).	
	Documents SAC-12-09 and WSDAT-01-01 provide background information on the	
	rationale for improved data collection and outline the data deficiencies for the various	
	fisheries that must be addressed in order for the staff to perform the research	
	necessary to meet their diverse responsibilities.	
	This project was initiated in response to a SAC recommendation to hold a series of	
	workshops by gear type to improve data collection (SAC-12-RPT, SAC-12-16 see	
	section B.3. "General Data Provisions")	
Relevance for	Improvements in the scope and quality of data are fundamental to the staff's ability	
management	to undertake scientifically defensible analyses that can be used to provide sound	
	advice on conservation and management measures (CMMs) for stock, ecological and	
	vulnerability assessments.	
Duration	2022-2026	
_ 3. 4		

Work plan and	2022: Collaborations with colleagues at the other t-RFMOs and individual CPCs to
status	prepare for the 1 st Workshop on Data Improvement C-03-05: Industrial Longline
	Jan 2023: Held the 1st Workshop on Data Improvement C-03-05: Industrial Longline
	May 2023: Present the staff's recommendations, revised with input from workshop
	participants, for updating Resolution C-03-05 at the 14 th meeting of the SAC.
	Jun-Dec 2023: Initiate discussions for improving data provision for small purse seiners
	Jan 2024: Propose the 2 nd Workshop on Data Improvement C-03-05: Small Purse Seine
	May 2024: Present the staff's recommendations, revised with input from workshop
	participants, for updating Resolution C-03-05 at the 15 th meeting of the SAC
	Jun-Dec 2024: Initiate discussions for improving data provision for longliners operating
	in the coastal regime ('artisanal' sector)
	Jan 2025: Propose the 3 rd Workshop on Data Improvement C-03-05: Short-Medium
	Range Longline
	May 2025: Present the staff's recommendations, revised with input from workshop
	participants, for updating Resolution C-03-05 at the 16 th meeting of the SAC
	Jun-Dec 2025: Prepare a draft proposal for an updated Resolution C-03-05
	May 2026: Present the staff's recommendations for revising Resolution C-03-05 for all
	gears
External	CPCs, colleagues at SPC/WCPFC, ICCAT, IOTC
collaborators	
Deliverables	Background documents and reports for each workshop (e.g. WSDAT-01-01); SAC
	recommendations for updating Resolution C-03-05 for each gear type.

PROJECT A.3.c: Series of workshop on improvements in data collection and provision to provide recommendations for updating the data provision Resolution C-03-05

Updated: May 2023

Progress summary for the reporting period

In preparation for the workshop, staff conducted surveys with colleagues at other t-RFMOs <u>to compare</u> types of data submitted to each t-RFMO and to draft species lists for consideration in data submission with the goal of harmonizing data collection and reporting across t-RFMOs. The <u>1</u>st Workshop on <u>Data</u> <u>Improvement C-03-05: Industrial Longline</u> was held virtually 09-10 Jan 2023.

Recommendations for updating Resolution C-03-05 based on input from workshop participants and individual consultations with individual CPCs will be presented at the 14th meeting of the SAC.

Challenges and key lessons learnt

Industrial longline data are the most important data source for improving stock assessments, yet it is challenging for some CPCs to provide operational-level, set-by-set, logbook data due to various issues such as domestic legal constraints.

Making the submission of some species (e.g. sharks) compulsory is challenging due to potential misidentification by fishers not versed in taxonomy; quality of logbook data needs to be improved for species composition and overall accuracy.

Obtaining size composition data is challenging for species that reach large sizes and cannot be brought onboard.

Reports/publications/presentations

SAC-12-09

WSDAT-01-01

Workshop Report

Comments:

PROJECT B.1.a: Im	proving smart species identification tools	
THEME: Data collection		
GOAL: B. Review IATTC/AIDCP data collection programs		
TARGET: B.1. Improve data collected by the purse-seine On-Board Observer Program		
EXECUTION : Data	Collection and Database Program, Ecosystem and Bycatch Program	
Objectives	Develop smart tools for accurately identifying prioritized species	
Background	Researchers of Michigan State University, Texas A&M University, and St. Anselm	
	College have been funded by the National Science Foundation to develop smart	
	tools for identifying species in diverse fisheries contexts.	
	Tools under development consist of: i) a smartphone application that employs	
	artificial intelligence (AI) to perform species identification using user-supplied	
	photos or video, and ii) genomic tests to perform genetic species identification in	
	the field.	
	Together, these tools could make rapid and highly accurate species identification	
	possible without the need for specialized training or equipment.	
	Due to a variety of reasons, accurate species identification in the field (i.e., landing	
	sites) or by observers or cameras on-board (e.g., purse-seines, longlines) is not	
	always possible.	
	Therefore, tools that improve species identification of prioritized species in a rapid	
	and accurate manner are desirable.	
Relevance for	Improved species identification during data collection programs will increase data	
management	quality provision to enhance stock assessments and other biological and ecological	
	studies for prioritized species performed by the IATTC staff, reducing uncertainty	
	in the scientific-advice and decision making.	
	A trained AI model could increase the effectiveness of algorithms to review	
	records collected by Electronic Monitoring (EM) equipment in a rapid and accurate	
<u> </u>	manner, and help implement EM-programs in the region.	
Duration	24 months	
Workplan and	Year 1: Sampling and collection of tissue, photo and video collection of prioritized	
status	species by technicians in the field and on-board observers or EM-cameras to	
	improve genetic analysis and the training of the AI model, respectively.	
	Year 2: Beta testing of smartphone application and rapid genetic tests.	
	These activities will require the collaboration of national authorities and fishing	
Fortennal	industry.	
External	Michigan State University, Texas A&M University, and St. Anselm College, fishing	
collaborators	industry, CPCs	
Deliverables	Improved smartphone application that employs an AI model to perform species	
	identification using user-supplied photo or video.	
	Improved genomic tests to perform genetic species identification in the field.	
	Improved AI algorithm to review EM data in a rapid and accurate manner.	
	Dissemination material (e.g., reports, presentations) for the Bycatch Working	
	Group, the SAC, the Tuna Conference, and other meetings of interest.	

PROJECT B.1.a: Improving smart species identification tools

Updated: May 2023

Progress summary for the reporting period

A beta version of the smartphone app is currently being finalized and will be tested by IATTC observers beginning in spring-summer 2023.

Tissue sampling, footage storage and tagging protocols have been compiled and consolidated to match IATTC's existing methods.

Sampling kits are being prepared and will be ready for IATTC observers beginning in spring-summer 2023. IATTC's Central American Shark Programs' existing footage has been reviewed, processed by species, and shared with collaborators.

The IATTC staff coordinated and shared images to support the development of a field guide for the identification of mobulid rays captured in Pacific Ocean fisheries. Staff also developed a photo library to assist with the coordination of footage provided to the iCatch program

IATTC staff is translating the Mobulid field guide into Spanish to support IATTC observers. Several guides will be printed and the guide will also be made available electronically to support CPCs and their observer programs with training materials.

The IATTC staff provided support to collaborators for funding applications.

Challenges and key lessons learnt

Obtaining a significant amount of species-specific footage is difficult, especially for rare bycatch species.

Reports/publications/presentations			

Comments:

PROJECT B.3.a:	Individual Vessel Limit (IVL) pilot study		
THEME:			
GOAL: B.			
TARGET: B.3. Pu	rse-seine		
EXECUTION : Sto	EXECUTION: Stock Assessment Program		
Objectives	Develop sampling designs for estimating well-level and trip-level catch composition		
	to be used in the IVL enhanced port-sampling program in 2023-2024.		
Background	At the 98 th Meeting of the IATTC, the Commission established an IVL program for		
	bigeye tuna catches (Resolution C-21-04), which is to include a special port-		
	sampling program ("IVL enhanced port-sampling program") for trips considered to		
	have caught a significant amount of bigeye tuna.		
	To implement the IVL enhanced port-sampling program, the sampling protocol of		
	this program needs to be tailored to estimation of well-level and trip-level catch		
	composition.		
	The sampling protocol of the current IATTC port-sampling program is not		
	appropriate for this task because it was designed for estimation of fleet-level catch		
	composition and was based on results of studies conducted prior to the expansion		
	of the fishery on fish-aggregating devices in the 1990s.		
	Given this, as outlined in SAC-13 INF-E, an IVL pilot study is planned for the second		
	half of 2022 to: 1) collect extensive well sampling data for a simulation study to test		
	sampling designs for well-level and trip-level catch composition estimation; and, 2)		
	field-test the best sampling designs from (1) to identify and mitigate any logistical		
	issues in advance of the initiation of the IVL enhance port-sampling program in		
	2023.		
Relevance for	Development of sampling designs for estimation of catch composition for individual		
management	vessel trips is essential to the success of the IVL enhanced port-sampling program		
	and to the IVL Program, more generally.		
Duration	6 months, July – December 2022		
Work plan and	July – October 2022: collect extensive well sampling data and conduct a simulation		
status	study to test sampling designs.		
	November – December 2022: Field-test sampling designs developed in the		
	simulation study, to identify and mitigate any logistical issues.		
External	Government of Ecuador (4 samplers to be provided in-kind)		
collaborators			
Deliverables	Reports for the SAC and the Commission; publications in peer-reviewed journals.		

PROJECT C.1.a: F	Purse-seine catch composition bias estimation		
THEME: Data collection			
GOAL: C. Improv	GOAL: C. Improve quality and expand coverage of data-collection programs		
TARGET: C.1. Pu	rse-seine		
EXECUTION : Sto	ck Assessment Program		
Objectives	Explore and develop robust statistical models to investigate and correct the possible bias in tuna catch composition, resulting from data loss during the COVID-19 pandemic of 2020-2021.		
Background	The COVID-19 pandemic hindered collection of port-sampling data in 2020-2021. Some of the ports most affected were where bigeye tuna (BET) catch is unloaded. Port-sampling data are used to estimate the tropical tuna catch composition of the purse-seine fleet, and thus, there is concern that the Best Scientific Estimates of catch may be biased, particularly for bigeye tuna. Spatio-temporal (CAR) models to estimate port-sampling species proportions from observer (logbook) data with overall good performance were developed for 2020-2021 (SAC-13-05). Simulation results suggest the CAR model performance is robust to the type of systematic data loss that occurred in 2020. However, simulation studies need to be conducted to evaluate the robustness of the CAR model 2021 estimates. Because the stock assessment models have a quarterly time step and the fisheries definitions differ from the areas used in the CAR modeling, it will also be important to develop fine-scale spatio-temporal models (e.g., 5°- month or 5°- quarter).		
Relevance for	Revised catch estimates for the purse-seine fishery will be essential for the		
management	benchmark assessments in 2023 and 2024.		
Duration	1.5 years		
Work plan and	2022: Further investigate spatio-temporal modeling options to correct possible bias		
status	in tuna catch composition estimates for all three purse-seine set types.		
	2023: Produce revised catch composition estimates for the purse-seine fishery for 2020-2021.		
External	None		
collaborators			
Deliverables	Reports for the SAC and the Commission; publications in peer-reviewed journals.		

PROJECT C.2.b:	Pilot study of electronic monitoring (EM) of the activities and catches of longline			
vessels				
THEME: Data collection				
GOAL: C. Improve quality and expand coverage of data-collection programs				
TARGET: C.2. Lor				
	system and Bycatch Program			
Objectives	Establish what data EM is capable of collecting aboard longline vessels greater than			
	20 meters length with as much precision as the observer as for target and non-			
	target catch data by size and species, discards, transshipments, and the potential			
	augmentation of data for science purposes			
Background	Tuna CPUE modelling requires high resolution spatial-temporal size composition			
	data to estimate relative abundance indices.			
	Current observed EPO fishing effort coverage of 5% by longline fishing vessels			
	greater than 20 meters length, established by Resolution C-19-08 has been			
	considered low by the IATTC staff and the IATTC Working Group on Bycatch.			
	Instead, it's been suggested to be raised to 20%.			
	Logistical, financial and space constrains have caused the observer placement onboard longline vessels to be difficult.			
	Shortage of human observer coverage could be achieved by electronic monitoring			
	systems (EMS).			
	Trials on EM for longline fishing vessels have been fully developed in other regions			
	of the Pacific Ocean, except in the EPO.			
Relevance for	Improved indices of relative abundance for tuna stocks will improve tuna stock			
management	assessments and therefore advise to management.			
	Size-based stock status indicators for species not monitored with assessments will			
	improve management decisions for those species.			
Duration	26-28 months			
Work plan and	[M 1-2] Solicit bids from EM companies for equipment, installation and data			
status	archiving services.			
	[M 3-5] Identify vessels willing to participate in the study. Purchase EM equipment.			
	[M 6-16] Trips with simultaneous collection of EM and observer data aboard			
	longline vessels.			
	[M 17-21] Processing of EM data.			
	[M 22-26] Statistical comparisons. If next activity not implemented, submit report.			
	[M 27-28] If implemented, develop a sampling design for a pilot study using EM			
	aboard longline vessels, and submit report.			
External	Fishing industry, technology companies			
collaborators				
Deliverables	Reports for the SAC and the Commission, with recommendation of minimum data			
	fields that can be reliably collected by EM.			

PROJECT C.2.b: Pilot study of electronic monitoring (EM) of the activities and catches of longline vessels

Updated: May 2023

Progress summary for the reporting period

Tasks achieved:

August 2021-February 2023:

The participation of three longline vessels in the project it's been confirmed: Two Chinese-Taipei flag vessels (*Yi Rong No.168 and Huang Fu*), and one Ecuadorian flag vessel (*Altar 10*). and corresponding MOUs signed.

A second Ecuadorian flag vessel (Altar 21) was incorporated in August 2022.

EM equipment was purchased and installed on the participant vessels.

EM records and observer data started being collected aboard the participant vessels.

EM analysis commenced.

Conversations started with other longline fleets in the region to conduct similar pilot studies.

Tasks pending:

June 2023: Continuation of EM analysis and processing of EM data.

November 2023: Start statistical comparisons between EM and observer data and writing the report.

April 2024: If data allows, begin with the development of a sampling design for using EM aboard longline vessels.

Progress summary for the reporting period:

January 2022: A problem was detected with two cameras that were recording the catch activities on board one of the vessels. The period of sampling for that vessel was extended accordingly.

May-June 2022: General aspects of the project were presented at the IOTC 2nd Working Group on EM Standards and at a Global EM Symposium organized by PEW. August-September 2022: After 6 months collecting EM records, the vessel *Altar 10* was replaced by the vessel *Altar 21* due to changes in fishing gear and fishing target on the former vessel.

February 2023: EM analysis process started.

Challenges and key lessons learnt

Vessel owners' cooperation is key for the success of the project, and in particular for data collection using both EM equipment and observers.

Changes in vessel participation caused the need for one-year EM records collecting for the replacement vessel (*Altar 21*), which further extended the project schedule as a result.

Being able to cover all the elements of the longline fleet in terms of fishing operativity, fishing strategies and vessels' infrastructure is also key to obtain a meaningful representation of longline vessels and their operability. Because of this, the IATTC staff is in conversations with other longline fleets operating in the region to potentially expand these efforts.

Cameras' malfunction occurred during one trip. Problem could be temporarily solved by programming commands sent remotely by the EM provider. This inconvenient caused the sampling period for that vessel to be extended accordingly.

The long duration of the longline fishing trips made it impossible to receive the EM records in a timely manner which can impact the work schedule of the project. Different strategies were discussed and implemented to receive the EM records before the end of the regular fishing trip. Despite some of these efforts, the time taken to obtain the EM records was significant in most of the cases.

Reports/publications/presentations

May 2023: Progress report will be presented at SAC-14.

2021-2024: A number of presentations are expected to inform the series of EM workshops that the

staff is organizing.

Comments: The staff is currently preparing a project extension proposal for a total of 40 months due to matters related to malfunctions with the EM equipment, delays in EM records retrieval and changes in the participation of one longline vessel.



PROJECT C.4.c: Improving the monitoring and assessment of shark stocks in the Eastern Pacific			
Ocean: expans	Ocean: expansion to Ecuador, Mexico and Peru		
THEME: Data of	THEME: Data collection		
GOAL: C. Impre	ove quality and expand coverage of data-collection programs		
TARGET: C.4. A	Artisanal longline fleet		
EXECUTION : E	cosystem and Bycatch Program		
Objectives	Contribute towards the development and implementation of a regional shark fishery		
	sampling program in the EPO, providing data for several types of stock assessments at		
IATTC (e.g. data-limited assessments, Close Kin Mark Recapture assessmen			
	conventional assessments).		
Background	In 2014, the FAO-GEF Common Oceans program (ABNJ), funded a project to improve		
	data collection for shark fisheries in the eastern Pacific Ocean (EPO), beginning with a		
	focus on Central America. The project (phase 1), carried out in 2014-2018 by the IATTC		
	and OSPESCA, was a first step towards the development of a long-term EPO regional		
	data-collection program for sharks. During Phase 1, the data available for these		
	fisheries were identified and compiled, and recommendations were formulated for		
	improving data collection. Also, three workshops were held on data collection,		
	assessment methods for shark species, and designing a pilot sampling program.		
	A Phase 2 of the project (2018-2021), build upon the results of Phase 1 developed		
sampling designs for shark fisheries in Central America, and tested them via a			
study. As a result, the IATTC staff put forward proposed sampling designs for a lo			
term sampling program for shark fisheries in Central America (IATTC-98-02c). D			
	these recent advancements, shark stock assessments in the EPO demand similar		
	improvements in other coastal states of the region where shark fisheries are well		
	developed. This is the case of Ecuador (Martinez et al. (2015), Mexico (Bizarro et al,		
	2008; Smith et al, 2008) and Peru (Alfaro-Cordova et al., 2017; Gonzalez-Pestana et al.,		
	2019).		
	Although there is already some form of shark fishery data collection in Ecuador, Mexico		
	and Peru, and more data could be available than in Central America, the quality of those		
	data and their value for stock assessments are limited and vary across countries. Except		
	for Central American nations, there is limited harmonization of shark data collection		
	methods across EPO coastal nations, and no sampling designs for shark fisheries have		
	been developed that take into consideration the highly migratory and trans-boundary		
	nature of these stocks within the vast EPO region.		
	Because of this, the FAO funded (2023-2026) an expansion of the project to cover		
	Mexico, Ecuador and Peru.		
Relevance	The planned activities and results of the project will contribute towards the		
for	development and implementation of a regional shark fishery sampling program in the		
management			
Duration	36 months (April 1, 2023 – March 31 st , 2026)		
Work plan	2023: Produce one report identifying and describing available fishery data sources		
and status	on shark species in Ecuador, Mexico and Peru (Report on Existing Data Sources –		
	Metadata). These data sources should include but not be limited to existing fishery		
	sampling programs, trade records, research conducted at fishery institutes and		
	universities, as well as anecdotal information.		
	2024: Expand the mapping tools developed for Central America to include new data for		
	Ecuador, Mexico and Peru. These tools identify and map all sites where shark catches		

	are potentially landed along each country's EPO coastline.	
	For selected landing sites, conduct in situ visits to sites, collect data on site	
	characteristics and the level of fishing activity, and catch composition.	
	2025-2026: Conduct a feasibility study to develop a sampling program for updating	
	morphometric relationships and for collecting biological samples for prioritized shark	
	species. Develop proposals and test sampling designs for data collection of shark fishery	
	information (catch, effort and composition data).	
	Initiate research to investigate the feasibility and development of sampling designs for	
	Close Kin Mark Recapture (CKMR) analyses for prioritized shark species.	
External	Fisheries authorities in Ecuador, Mexico and Peru.	
collaborators		
Deliverables	Report on Existing data source on shark species in Ecuador, Mexico and Peru	
	(Metadata report)	
	Sampling designs and logistical plans for estimating the species and size composition	
	of shark catches in Mexico, Ecuador and Peru.	
	Report of the feasibility and sampling designs for Close Kin Mark Recapture analyses	
	Report on final sampling design, methodology and costs.	

PROJECT D.1.a: Exp	loring technologies for remote identification of FADs
THEME: Data collect	·
GOAL: Investigate the use of new technologies to improve data quality	
TARGET: Evaluate the functionality of electronic data collection and reporting systems	
	tem and Bycatch Program
Objectives	Evaluate the suitability of different technologies to remotely and electronically
-	identify FADs
Background	FADs may cause significant impacts species and ecosystems.
	Assessing impacts require efficient collection methods for high-quality data,
	including correct tracking and monitoring of individual FADs throughout their
	lifetime.
	Currently, FADs are identified using satellite-buoy identifiers, and appropriately
	obtaining buoys' alphanumeric serial numbers has traditionally been difficult for
	observers, and not possible with current EMS capabilities.
	However, this information is key to merge and connect different IATTC
	databases.
	EMS can generate certain data on FADs (e.g. deployments, removals) but only
	those types of data that can be collected with cameras.
	An electronic system to automatically detect and identify FADs would improve
	the value and utility of all types of data, but particularly of data collected by
	EMS.
	Several technologies for remote identification of objects are currently on the
	market. These technologies should be tested under controlled conditions to
	better understand their advantages and disadvantages.
Relevance for	Technologies to remotely identify FADs would improve data collection and
management	analyses and the development of comprehensive management
	recommendations for target and non-target species in the EPO
Duration	12 months, starting in March 2022 (delayed one year due to COVID-19)
Work plan and	[M 1-3] Preliminary assessment of candidate technologies and providers;
status	purchase equipment.
	[M 4-9] Test technologies under controlled conditions in the Achotines lab,
	Panama, gradually increasing distance between the FAD and the device used for
	detection and the potential severity of environmental conditions: tanks, coast,
	bay and open sea.
Cytomol	[M 10-12] Report writing.
External	Satlink and Digital Observer Services (DOS)
collaborators Deliverables	May 2023: reports for the FAD working group and SAC meetings with the
Deliverables	summary of pros and cons of all the technologies considered, with specific
	proposals on preferred technologies for remote FAD identification and a future
	action plan.
	action plan.

PROJECT D.1.a: Exploring technologies for remote identification of FADs

Updated: May 2023

Progress summary for the reporting period

A series of meetings were conducted with project partners.

The feasibility of testing different technologies and their pros and cons were discussed.

Final decisions were made on the technologies to be tested, and material purchased.

Fieldwork is being planned and will be executed in summer-fall 2023 in Achotines, Panama.

Challenges and key lessons learnt

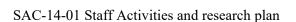
The electronic shortage and logistical issues due to COVID impacted the availability of many of these technologies, as well as the delivery times and custom clearance processes.

Engineering arrangements are being made to incorporate these technologies into experimental satellite buoys, so that fieldwork is efficiently conducted.

Reports/publications/presentations

Comments:

A project extension was requested and granted due to complications related to COVID (e.g. electronic shortage, travel restrictions, customs delays).



LIFE-HISTORY STUDIES FOR SCIENTIFIC SUPPORT OF MANAGEMENT

PROJECT E.2.a: Inv	vestigate spatiotemporal variability in the age, growth, maturity, and fecundity of	
yellowfin tuna in the EPO		
THEME: Life-history studies for scientific support of management		
GOAL: E. Life history, behavior, and stock structure of tropical tunas		
TARGET: E.2. Repr	roductive biology of tropical tunas	
EXECUTION : Biolo	gy Program	
Objectives	Estimate age, growth, maturity, and fecundity of yellowfin from four distinct areas	
	of the eastern Pacific for use in spatially-structured stock assessment models	
Background	Current estimates of age, growth, maturity, and fecundity of yellowfin are based	
	on otolith and ovarian tissue samples collected over 30 years ago.	
	During 2009-2016 observers collected otolith and ovarian tissues samples at sea	
	throughout the EPO	
	Tagging and morphometrics data indicate there are multiple stocks of yellowfin in	
	the EPO, probably with different life history characteristics	
	Heavily-exploited fish stocks often show trends towards earlier maturation	
Relevance for	Spatially-structured stock assessments based on geographically-explicit life history	
management	parameters will provide a more accurate basis for the staff's management advice	
Duration	5 years; initiated in 2017	
Work plan and	2017-2022: Preparation and reading of otolith samples for age estimates	
status	2018-2021: Preparation and reading of ovarian tissue samples for maturity and	
	fecundity estimates	
	2019-2023: Analyses of age and growth and reproductive biology data, and	
	preparation of manuscripts	
External		
collaborators		
Deliverables	Updated, geographically-explicit life-history parameters for use in spatially-	
	structured stock assessments	
	Manuscripts for publication in scientific journals	

PROJECT E.2.a: Investigate spatiotemporal variability in the age, growth, maturity, and fecundity of yellowfin tuna in the EPO

Updated: May 2022

Progress summary for the reporting period

Daily increment counts for 279 otoliths have been completed, 134 from the central offshore region, 130 from the central nearshore region, and 15 from the northern area.

A general additive model was used to investigate whether differences in growth exists between the central nearshore and offshore regions.

Microscopic slides of ovarian tissues from 1,756 fish from the four distinct areas have been evaluated and histological classifications of reproductive status completed.

Fecundity estimates from 146 female yellowfin tuna have been completed.

Challenges and key lessons learnt

Reports/publications/presentations

Fuller, D. and K. Schaefer. Abstract *in* Proceedings of the 69th annual tuna conference, 21-24 May 2018, Lake Arrowhead, USA

Fuller, D. and K. Schaefer. Abstract *in* Report of the workshop on age and growth of bigeye and yellowfin tunas in the Pacific Ocean, 23-25 January 2019, La Jolla, USA

Schaefer, K. M., and Fuller, D. W. 2022. Spatiotemporal variability in the reproductive biology of yellowfin tuna (*Thunnus albacares*) in the eastern Pacific Ocean. *Fisheries Research*, 248, 106225.

Comments: Due to the continuation of the COVID-19 pandemic access to the SWFSC has slowed progress on preparation and reading of otoliths. Otolith preparation and reading was further slowed by the hiring and subsequent training of new staff members.

PROJECT E.3.a. In	vestigate geographic variation in the movements, behavior, and habitat utilization
of yellowfin tuna in the EPO	
THEME: Life-history studies for scientific support of management	
GOAL: E. Life history, behavior, and stock structure of tropical tunas	
TARGET: E.3. Ana	lyze historical tagging data to improve spatially-structured tropical tuna assessments
EXECUTION : Biolo	
Objectives	Evaluate geographic variation in movements, behavior, and habitat utilization of
	yellowfin tuna via analyses of existing archival tag data sets from several discrete areas of the EPO
Background	Yellowfin exhibit restricted movements; tagged fish are normally recovered within about 1000 nm of point of release
	Future stock assessments of yellowfin should be spatially structured, because
	there are probably at least three stocks in the EPO
	Understanding movements, dispersion, and mixing between stocks, as well as
	behavior and habitat utilization, is essential for understanding population
	dynamics, estimating exploitation rates within stocks, and preventing localized
	depletions
Relevance for	Spatially-structured stock assessments based on geographically-explicit life history
management	parameters will provide a more accurate basis for the staff's management advice
Duration	2020-2021
Work plan and	Several existing archival tag data sets from discrete areas of the EPO will be
status	analyzed and compared to describe geographic variation in movements, behavior,
	and habitat utilization
	Historical conventional tag data sets for yellowfin from the EPO will also be
	included in the evaluations of movements and dispersion
External	
collaborators	
Deliverables	Manuscript for publication in a scientific journal

PROJECT E.3.a: Investigate geographic variation in the movements, behavior, and habitat utilization of yellowfin tuna in the EPO

Updated: March 2021

Progress summary for the reporting period

• A manuscript has been completed.

Reports/publications/presentations

Schaefer, K.M. and Fuller, D.W., 2022. Horizontal movements, utilization distributions, and mixing rates of yellowfin tuna (*Thunnus albacares*) tagged and released with archival tags in six discrete areas of the eastern and central Pacific Ocean. Fisheries Oceanography, 31(1), pp.84-107.

PROJECT E.4.a: IA	PROJECT E.4.a: IATTC Regional Tuna Tagging Program (RTTP) - EPO	
THEME: Life-history studies for scientific support of management		
GOAL: E. Life histo	GOAL: E. Life history, behavior, and stock structure of tropical tunas	
TARGET: E.4. Initia	TARGET: E.4. Initiate a multi-year tagging program for tropical tunas	
EXECUTION : Biolo	ogy Program	
Objectives	Obtain data that will contribute to, and reduce uncertainty in, EPO tuna stock	
	assessments, particularly for skipjack tuna;	
	Obtain information on the rates of movement, dispersion, and mixing of skipjack,	
	yellowfin, and bigeye tunas in the EPO, and between this region and other	
	adjacent regions of the Pacific basin; and	
	Obtain estimates of sex-specific growth, mortality, abundance, selectivity, and	
	exploitation rates for those species of tuna in the EPO	
	This project is described in detail in Appendix 2 of Document CAF-05-04, prepared	
	for the meeting of the Committee on Administration and Finance in July 2017	
Duration	5 years (2019-2023)	

PROJECT E.4.a: IATTC Regional Tuna Tagging Program (RTTP) - EPO

Updated: February 2023

Progress summary for the reporting period

The initial Phase 1 85-day tagging cruise (6 March to 30 May 2019), aboard a chartered live-bait poleand-line vessel operating off Central America and northern South America, was unsuccessful. No concentrations of skipjack, bigeye, or yellowfin tunas were found in unassociated or associated schools within the areas for which permits were obtained.

A total of only 1,455 tunas were tagged: 220 skipjack (43 with archival tags (ATs)), 189 bigeye (46 with ATs), and 1,046 yellowfin (242 with ATs).

The first Phase 2 89-day tagging cruise (1 February to 30 April 2020), aboard a chartered live-bait pole-and-line vessel operating off Central America and northern South America, including around the Galapagos Islands, was successful.

A total of only 6,328 tunas were tagged: 6039 skipjack (185 with (ATs)), 274 yellowfin (9 with ATs), 8 bigeye (0 with ATs), and 7 fish not identified at the time of release.

The second phase 2 tagging cruise and 3rd of the series executed under the RTTP was (1 March to May 2022) conducted aboard US flagged pole-and-line fishing vessel and operated across a wide area of the eastern Pacific Ocean, including the gulf of Panama for capturing and loading bait. Efforts were largely unsuccessful tagging a total of 1,115 tunas, 161 skipjack (26 with (ATs)), 829 yellowfin (221 with ATs), 125 bigeye (11 with ATs).

Work Plan and Status

- Phase 2 of the IATTC RTTP EPO will consist of two tagging cruises conducted during 2020 and 2022 of approximately 90 days each.
- A pole-and-line live-bait tuna fishing vessel was chartered to conduct a tuna tagging cruise during the period of February through April of 2020.
- Permits obtained from the Government of Ecuador and the Galapagos National Park, as well
 as the Government of Panama, and the Government of Mexico and the Revillagigedo Islands
 National Park for catching bait and fishing/tagging tunas during the 2020 tagging cruise
 period.
- The 2020 cruise plan included going directly from the vessel's homeport of San Diego to the Galapagos Islands to begin fishing/tagging operations, focusing on SKJ.

- The 2022 cruise plan was modified from 2020 as it was deemed catching bait within the Galapagos National Park wasn't possible in sufficient quantities to justify returning.
- For the 2022 cruise, while exhaustive efforts were taken by IATTC staff and government officials in Mexico, permits for the Revillagigedo islands were not granted, hampering the tagging efforts.

Reports/publications/presentations

Presentation at the May 2020 IATTC SAC Meeting



PROJECT E.5.a: Ev	aluate the Pacific-wide population structure of bigeye and skipjack tunas, using
genetic analyses	
THEME: Life-history studies for scientific support of management	
GOAL: E. Life histo	ory, behavior, and stock structure of tropical tunas
TARGET: E.5. Gene	etic studies on stock structure
EXECUTION : Biolo	
Objectives	Determine whether bigeye and skipjack tuna from discrete areas of the Pacific
	Ocean show significant genetic heterogeneity
Background	Genetic studies can be used to evaluate and validate the results of tagging
	experiments
	Modern genetic analyses can be used to assess genetic heterogeneity between
	tropical tuna stocks
	Data from tagging experiments and genetic studies can inform spatially-structured
D.L	stock assessments
Relevance for	Spatially-structured stock assessments based on geographically-explicit life history
management	parameters will provide a more accurate basis for the staff's management advice
Duration	5 years (2017-2021)
Work plan and status	2017-2019: Tissue samples from the Pacific and other oceans processed at CSIRO using genotyping and sequencing techniques
Status	2018-2021: Analyses of genetic data at CSIRO with software specifically designed
	for uncovering and evaluating genetic heterogeneity in population structure
	2022: Some sample cross contamination identified during analyses and resampling
	efforts began during Q4:2022
	2022: Manuscript in preparation on assessment of skipjack population structure
	from samples from Indian Ocean, western and eastern Pacific.
	2022: Manuscript in preparation on assessment of bigeye population structure
	from samples from western, central, and eastern Pacific
External	CSIRO, Hobart, Australia
collaborators	
Deliverables	Relevant information on population structure of bigeye and skipjack tunas in the
	Pacific for informing future stock assessments
	Manuscripts for publication in scientific journals

PROJECT E.5.a: Evaluate the Pacific-wide population structure of bigeye and skipjack tunas, using genetic analyses

Updated: December 2022

Progress summary for the reporting period

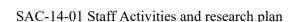
- CSIRO processed additional tissue samples from the Pacific Ocean
- CSIRO conducted updated analyses of genetic data sets, including additional tissue samples Interpretation of results is being finalized
- CSIRO identified deficiencies in some EPO samples and resampling efforts have begun

Challenges and key lessons learnt

- Collections, processing, and analyses of suitable numbers of tissue samples for assessing population structure of tunas takes considerable time and effort.
- Preparations of manuscripts describing population structure of bigeye and skipjack tunas takes considerably longer than anticipated
- Samplers need to be cautious to avoid issues with sample contamination.

Reports/publications/presentations:

• Manuscripts in preparation on Pacific-wide population structure of bigeye and skipjack tuna



	restigate the spawning ecology of captive yellowfin tuna, using genetic analyses	
	THEME: Life-history studies for scientific support of management	
GOAL: E. Life history, behavior, and stock structure of tropical tunas		
TARGET: E.5. Gene	etic studies on stock structure	
EXECUTION : Biolo	gy Program	
Objectives	Assess the spawning ecology of captive yellowfin tuna at the Achotines	
	Laboratory, by estimating the number of females that contribute to single	
	spawning events, and their spawning periodicity and frequency	
Background	Determining spawning patterns and maternal lines of inheritance using genetic	
	techniques contributes to understanding of the stock structure of tropical tunas	
	Captive spawning populations are useful for identifying genetic markers for	
	female spawning patterns and matching parental markers to those found in	
	progeny	
	During 2011-2014, spawning female yellowfin at the Achotines Laboratory were	
	sampled to develop mitochondrial DNA markers, and these markers are being	
	analyzed in the eggs and larvae to estimate spawning periodicity and frequency of	
	females	
Relevance for	Better understanding of reproductive processes contributes to understanding of	
management	recruitment and population structure of yellowfin, essential for stock assessment	
Duration	12 months (June 2018-June 2019)	
Work plan and	June-December 2018: Complete laboratory analysis of genetic markers from	
status	spawning adults, eggs and larvae sampled in 2014	
	January 2019-December 2021: Preparation of final study results and submission	
	of manuscript	
External	Kindai University, Japan	
collaborators		
Deliverables	SAC-09-14 Review of research at the Achotines Laboratory	
	SAC-10-18 Review of research at the Achotines Laboratory	
	Publication of results in a scientific journal	

PROJECT E.5.b: Investigate the spawning ecology of captive yellowfin tuna, using genetic analyses

Updated: March 2023

Progress summary for the reporting period

Laboratory analysis of genetic markers from spawning adults, eggs and larvae sampled in 2014 completed.

Analysis of DNA markers to estimate spawning periodicity and frequency of females during 2011-2014 completed;

Results for 2011-2013 presented at 69th Tuna Conference.

Challenges and key lessons learnt

The genetic analyses for this study are time-consuming and require specialized analytical equipment, available to the group only at Kindai University. This delayed completion of the analysis.

Reports/publications/presentations

Results of genetic analysis presented at the 69th Tuna Conference, May 2018, the 71st Tuna Conference, May 2021, the World Aquaculture Society Annual Meeting, March 2019, and the 43rd Larval Fish Conference, May 2019

SAC-12-15 Review of research at the Achotines Laboratory

Cusatti, Susana, Daniel Margulies, Vernon Scholey, Yoshifumi Sawada and Yasuo Agawa. 2022. Spawning ecology of captive yellowfin tuna broodstock inferred by the use of mitochondrial DNA sequencing analysis. Aquaculture Science, Vol. 70, No. 4, December 2022.

Comments:

The genetic study was completed in 2022. An ancillary activity will be the preliminary testing of a kit designed to identify male sex markers from the skin mucus of fish.

	nvestigate the movements, behavior, and habitat utilization of silky sharks in the
EPO	
	ory studies for scientific support of management
	tory studies for species at risk
	e history of sharks
EXECUTION : Bio	ogy and Ecosystem Program
Objectives	Evaluate movements, behavior, and habitat utilization of silky sharks in the
	equatorial and tropical EPO from in-depth analyses of existing data obtained from archival tags
Background	Understanding population structure and movements is essential for stock assessments, particularly for sharks
	The information available about movements, behavior, and habitat utilization of silky sharks in the EPO is limited
	Understanding behavior and habitat utilization is important for effective
	conservation measures and for ecological risk assessment analyses
Relevance for	Improve management advice on silky sharks based on spatially-structured stock
management	assessments; habitat utilization information is useful for mitigation and spatial management
Duration	24 months (2020-2021)
Work plan and status	The archival tag data for silky sharks collected for previous IATTC projects funded through the EU will be analyzed in depth and compared for describing geographic variation in movements, behavior and habitat utilization in a manuscript to be submitted to a scientific journal.
	A manuscript describing Silky Shark movements released in two discrete areas of the EPO is nearly complete using 79 datasets from miniPAT (pop-off archival tags) and will be submitted during the 2 nd quarter of 2023.
External	INCOPESCA Costa Rica; WWF Ecuador; and INAPESCA Mexico
collaborators	
Deliverables	Manuscript for publication in a scientific journal

PROJECT F.2.a: Investigate the movements, behavior, and habitat utilization of silky sharks in the EPO	
Updated: February 2023	
Progress summary for the reporting period	
This project started in 2020	

PROJECT F3.a: Feasibility study to develop a sampling program for updating morphometric relationships and collecting biological samples for priority species in EPO tuna fisheries: Phase 1 **THEME:** Life-history studies for scientific support of management GOAL: F. Obtain key life history information for assessment and mitigation of ecological impacts on prioritized species **TARGET:** F.3. Conduct life-history studies of prioritized species **EXECUTION**: Biology and Ecosystem and Bycatch Program **Objectives** To obtain morphometric relationships for priority species (e.g., tunas, billfishes, elasmobranchs, other large fishes) and to opportunistically collect biological samples **Background** Length-weight (L-W) relationships can vary markedly in space and time and can greatly influence stock and risk assessment models outcomes. L-W relationships for tunas are outdated (e.g., yellowfin: 1986, bigeye: 1966 and skipjack: 1959) or inadequate for many priority species (see SAC-13-11, SAC-09-12). Catch estimations are also affected by imprecise and/or outdated L-W relationships used to convert catch in numbers to weights and vice versa. Basic life history data for assessment models are absent or inadequate for most bycatch species Size composition of fish and fishing grounds differ significantly between longline (LL) and purse-seine (PS) fisheries (e.g. see IATTC-98-01); this study would initially focus on a subset of longline and PS vessels to develop sampling protocols. Simultaneously, discussions between IATTC and CPCs on improving data provision (see SAC-12-09, SAC-12-16) would occur for possible expansion to other vessels and areas in coordination with the other data collection programs in the EPO (e.g. SAC-13-12). **Relevance for** Evidence of structure in EPO stocks of tuna species has been shown from extensive management tagging studies, meristic and morphometric analyses, and genetic work, and future assessment will be executed accounting for putative stock structure. Changes in catch estimations can initiate a response in management rendering improvements to conversion factors an essential component for providing better catch estimations. Collection of morphometric and biological samples (e.g. otoliths, tissues, stomachs), will provide information to refine key life history information and to develop improved models for tunas and other prioritized species, thereby advancing scientific advice for decision making. **Duration** 24 months Work plan and Jun-Dec 2022: Internal staff discussions to identify target species and tasks, review and identify sampling opportunities across EPO fisheries. Reach out to CPCs and status relevant stakeholders to identify collaborative sampling opportunities. As needed, collaborate with the industry to gain support, develop sampling design, data forms and databases, purchase equipment, initiate/refine protocols for LL, revise and complete protocol for PS vessels, develop a storage protocol for IATTC regional offices and imports/exports following strict international protocols, engage in conversations during workshops to improve data collection processes and identify other potential fisheries observers' program where sampling will be executed. Develop a research proposal for implementing a feasibility study in the EPO for prioritized species (Phase 2). **External** Fishing industry and CPCs, CITES offices in corresponding countries collaborators **Deliverables** Report to SAC-14 in 2023, including a potential research proposal

PROJECT F3.a: Feasibility study to develop a sampling program for updating morphometric relationships and collecting biological samples for priority species in EPO tuna fisheries: Phase 1

Updated: May 2023

Progress summary for the reporting period

A report summarizing the staff's internal discussions in 2022 on cross collaborations needed to address data gaps identified by the Stock Assessment, Biology and Ecosystem and Bycatch Programs was drafted (SAC-14 INF-J). The document provides background information, data gaps, potential opportunities and considerations for implementing a proposed hierarchical sampling approach for collecting morphometric data and complementary opportunistic biological sampling (e.g., tissues, stomachs, vertebral centra, gonads, and otoliths), for tropical tunas, billfishes and principal nontarget species. A proposed research proposal of potential opportunities and associated budget are provided in Tables 1 and 2 (SAC-14 INF-J) and SAC-14-02b.

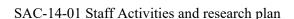
Challenges and key lessons learnt

Reports/publications/presentations

SAC-14 INF-J Improving data collection for morphometric relationships and biological sampling

Comments:

The success of the project will be dependent on endorsement and funding by the SAC and Commission as well as extensive collaborations with stakeholders.



PROJECT G.1.a: Stud	ies of pre-recruit survival and growth of yellowfin tuna, including expanding	
studies of early-juvenile life stages		
THEME: Life-history studies for scientific support of management		
· ·	early life-history of tunas	
TARGET: G.1. Investig	gation of the factors affecting pre-recruit survival of yellowfin	
EXECUTION : Biology	Program	
Objectives	Investigate the effects of key biological and physical factors on the survival and	
	growth of pre-recruit life stages of yellowfin, with a new emphasis on studies of early-juvenile life stages	
Background	Research on the early life history of yellowfin is designed to develop a more complete understanding of pre-recruit mortality and the influence of key environmental and biological factors on mortality	
	Ongoing research has examined the effects of physical (turbulence, light, water temperature, dissolved oxygen) and biological (food concentration) factors on growth and survival of larval stages of yellowfin	
	Recent rearing success now allows experimental studies of the growth and survival dynamics of early-juvenile yellowfin (1-6 months of age), a life stage rarely studied worldwide	
Relevance for	The ability to estimate the effects of key biological and physical factors on	
management	survival and growth of pre-recruit (0-6 months) life stages of yellowfin provides potentially key information on recruitment processes in yellowfin	
Duration	4 years	
Work plan and	January 2018-December 2023: Continued experimental studies of pre-recruit	
status	life stages at the Achotines Laboratory with a focus on early-juvenile life stages	
External	Kindai University	
collaborators		
Deliverables	Presentations for SAC-09, SAC-10, SAC-11 and SAC-12	
	Publication of results in one or more scientific journals	

PROJECT G.1.a: Studies of pre-recruit survival and growth of yellowfin tuna, including expanding studies of early-juvenile life stages

Updated: March 2023

Progress summary for the reporting period

Analysis of survival and growth patterns of larval and early-juvenile yellowfin continued through 2019, were delayed due to COVID-19 during 2020-2021 and were renewed in 2022. Current analyses focus on the early-juvenile (1-6 months) stages of yellowfin, which have been reared in land-based tanks and a sea cage since 2015. A retrospective analysis of early-juvenile growth patterns in captivity over the past 24 years is ongoing.

Challenges and key lessons learnt

-

Reports/publications/presentations

Presentations:

SAC-09 (May 2018), SAC-10 (May 2019), SAC-11 (May 2020) and SAC-12 (May 2021) 69th Tuna Conference (May 2018), the 70th Tuna Conference (May 2019) and the 71st Tuna Conference (May 2021)

42nd Larval Fish Conference (June 2018) and 43rd Larval Fish Conference (May 2019)

Two publications on this topic are being developed

SAC-12-15 Review of research at the Achotines Laboratory

Comments:

The juvenile studies continue to be supported by the regular IATTC budget with periodic collaboration with Kindai University. Continuing studies of early-juvenile growth were delayed in 2020-2021 due to travel restrictions related to COVID-19, but were re-initiated during 2022 and are planned for mid-2023.

PROJECT G 2 at Deve	elop comparative models of pre-recruit survival and reproductive patterns of	
Pacific tunas		
THEME: Life-history	studies for scientific support of management	
GOAL: G. Investigate	early life-history of tunas	
TARGET: G.2. Compa	rative studies of early life histories of yellowfin and Pacific bluefin	
EXECUTION : Biology	Program	
Objectives	Investigate important comparative aspects of the reproductive biology, genetics and early life histories of yellowfin and Pacific bluefin tuna	
Background	Pre-recruit life stages of tunas are potentially key to understanding variations in abundance and reproductive patterns of tuna populations Ongoing since 2011, this project has investigated the comparative growth, nutrition and survival of larval yellowfin and Pacific bluefin tuna Experimental results are being used to comparatively model mortality processes occurring during the pre-recruit life stages of both species	
Relevance for	Comparative models of pre-recruit mortality processes are promising for	
management	assessing recruitment patterns of both species	
Duration	30 months	
Work plan and	June 2018-June 2020: Continue experimental studies of comparative	
status	larval growth and finalize data analyses	
	June-December 2023: Complete manuscript and submit to scientific journal	
External	Kindai University, Fisheries Laboratory	
collaborators	University of Texas	
Deliverables	Presentations for SAC-09, SAC-10 and SAC-11	
	Publication of results in a scientific journal	

PROJECT G.2.a: Develop comparative models of pre-recruit survival and reproductive patterns of Pacific tunas

Updated: March 2023

Progress summary for the reporting period

Comparative experimental studies of pre-recruit life stages of yellowfin and Pacific bluefin continued during 2018 and 2019. Experimental investigations of the growth and feeding patterns of Pacific bluefin larvae were carried out at the Aquaculture Institute of Kindai University in July 2018 and July 2019. Further studies were delayed in 2020-2021 due to travel restrictions of COVID-19, but experiments were continued during 2022.

A comparative analysis of the larval traits (survival, growth, starvation rates) of yellowfin and Pacific bluefin is being developed to gain insights into differences in spawning patterns and nursery habitats of the two species in the Pacific Ocean.

Experimental results are being incorporated into models of the pre-recruit mortality processes for both species.

A new study was initiated in mid-2019 in collaboration with Dr. Lee Fuiman of the University of Texas to investigate the relationship between diet and daily ration of captive spawning yellowfin and the fatty acid composition of their eggs. Sampling was completed in mid-2022 and samples are being analyzed at University of Texas.

Challenges and key lessons learnt:

Reports/publications/presentations

Presentations:

SAC-09 (May 2018), SAC-10 (May 2019), SAC-11 (May 2020) and SAC-12 (May 2021) $\underline{69^{th}\ Tuna\ Conference}$ (May 2018) and $70^{th}\ Tuna\ Conference$ (May 2019) 42nd Larval Fish Conference (June 2018) and 43rd Larval Fish Conference (May 2019).

World Aquaculture Conference (February 2020)
SAC-12-1 5 Review of research at the Achotines Laboratory

Two publications on this topic are being developed, and a third study was published:

Tanaka, Tenji, Tomoki Honryo, Yoshifumi Sawada, Daniel Margulies, Vernon Scholey, Jeanne Wexler, Maria Stein, Amal Biswas, and Kenji Takii. 2022. Biochemical changes occurring in yellowfin tuna eggs during embryonic development. Fishes Vol. 7, 62.

Comments:

Regular program funds are supporting the ongoing studies with Kindai University and the fatty acid study of yellowfin eggs conducted in collaboration with University of Texas. Experimental sampling in 2020-2021 was delayed due to travel restrictions related to COVID-19, but experimental work was reinitiated in 2022 and is planned for mid-2023.

PROJECT G.3.a: Deve	elop a larval growth index to forecast yellowfin recruitment	
THEME: Life-history studies for scientific support of management		
GOAL: G. Investigate early life-history of tunas		
TARGET: G.3. Tools to forecast recruitment		
EXECUTION : Biology	Program	
Objectives	To develop a larval or early-juvenile growth index for yellowfin tuna in the	
	Panama Bight which might prove useful as an index of recruitment strength of	
	yellowfin in the EPO	
Background	Growth rate variability in the larval and juvenile stages of pelagic marine	
	fishes is substantial, and has strong potential to influence mortality	
	patterns during pre-recruit life stages	
	Previous research by the Early Life History group has identified some	
	local correspondence in the Panama Bight between high growth	
	rates/density-dependence in growth of yellowfin larvae and recruitment	
	estimates for yellowfin	
	Quarterly or seasonal nightlight surveys of early-juveniles in the Panama	
	Bight are recommended at the Achotines Laboratory, with aging analysis	
	conducted for growth rate estimation and comparison to quarterly	
	recruitment estimates for yellowfin	
Relevance for	The development of a larval or early-juvenile growth index is promising as a	
management	forecasting tool for assessing yellowfin recruitment patterns	
Duration	4 years	
Work plan and	June 2023-December 2024: Conduct quarterly or seasonal nightlight surveys of	
status	yellowfin at the Achotines Laboratory	
	January 2023-June 2024: Conduct otolith aging analysis on field-caught fish	
	Analyze and compare growth data and recruitment estimates for yellowfin, and	
	complete manuscript and submit to scientific journal	
External		
collaborators		
Deliverables	Presentations for SAC-09, SAC-10, SAC-11 and SAC-12	
	Publication of results in a scientific journal	

PROJECT G.3.a: Develop a larval growth index to forecast yellowfin recruitment

Updated: March 2022

Progress summary for the reporting period

Analysis of *in situ* growth of yellowfin larvae and early-juveniles in relation to ocean temperature, availability of forage, larval density and availability of potential predators in nursery grounds in the Panama Bight, determined from past at-sea surveys at the Achotines Laboratory, is continuing during 2023.

Challenges and key lessons learnt

Funding has not yet been secured for the at-sea surveys and subsequent analyses necessary for the completion of the growth index analysis, but expansion of analysis of past *in situ* growth sampling is continuing in 2023.

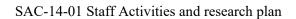
Reports/publications/presentations

Presentations:

SAC-09 (May 2018)

42nd Larval Fish Conference (June 2018) and 43rd Larval Fish Conference (May 2019)

SAC-12-15 Review of research at the Achotines Laboratory



SUSTAINABLE FISHERIES

PROJECT H.1.a pha	ase 2: Improve the bigeye tuna stock assessment: reduce the bimodal pattern in	
bigeye tuna assessment results		
THEME: Sustainable fisheries		
GOAL: H. Research and development of stock assessment models and their assumptions		
TARGET: H.1. Improve routine tropical tuna assessments		
EXECUTION : Stock	: Assessment Program	
Objectives	Improve the bigeye tuna stock assessment by reducing the bimodal pattern in	
	assessment results	
Background	A benchmark assessment was conducted in 2020 with 48 reference models	
	representing several hierarchical hypotheses for the stock. A risk analysis approach	
	was used to weight those 48 reference models to get probabilistic distribution	
	profiles for key management quantities. The main issue with the assessment results	
	is that the probabilistic distribution profiles for both depletion and fishing mortality	
	are bimodal.	
Relevance for	The stock assessment is used to provide management advice for tropical tunas	
management	The duration of recommended seasonal closures is based on risk analyses of bigeye	
	and yellowfin that use the assessment results	
	Improvements in the bigeye assessment will make the staff's management advice	
	more accurate and precise	
Duration	2021-2024	
Work plan and	2021: Re-evaluate the natural mortality assumptions	
status	2022: CAPAM workshops on improving the risk analysis approach	
	2023: CAPAM tuna stock assessment good practices	
	2023: Re-evaluate model assumptions and present an exploratory assessment (SAC-	
	14-05)	
	2024: Benchmark assessment	
External		
collaborators		
Deliverables	Reports to SAC in 2022, 2023 (SAC-14-05; WSRSK-02) and 2024 (benchmark	
	assessment)	

PROJECT H.1.b ph	ase 2: Improve the yellowfin tuna stock assessment: Explore alternative hypotheses		
of stock structure and life-history for YFT in exploratory stock assessment models			
THEME+: Sustainable fisheries			
GOAL: H. Research	GOAL: H. Research and development of stock assessment models and their assumptions		
TARGET: H.1. Impr	ove routine tropical tuna assessments		
EXECUTION : Stock	Assessment Program		
Objectives	Improve the yellowfin tuna stock assessment by exploring alternative hypotheses of		
	stock structure and life-history		
Background	A benchmark assessment was conducted in 2020 with 48 models representing		
	several hypotheses for the stock. The main overarching hypotheses, stock structure,		
	was not possible to address extensively		
Relevance for	The stock assessment is used to provide management advice		
management	The duration of recommended seasonal closures is based on risk analyses of bigeye		
	and yellowfin that use the assessment results		
	Improvements in the yellowfin assessment will make the staff's management advice		
	more accurate and precise		
Duration	2021-2024		
Work plan and	2021: Re-evaluate the natural mortality assumptions		
status	2022-23: Explore different hypotheses on stock structure		
	2022: Workshops to finalize improvements to the longline CPUE and length-		
	composition data (Projects H.1.e <u>- ext</u> and H.1.f)		
	2023: Re-evaluate the model assumptions and implement exploratory models		
	2024: Benchmark assessment		
External			
collaborators			

PROJECT H.1.b phase 2: Improve the yellowfin tuna stock assessment: Explore alternative hypotheses of stock structure and life-history for YFT in exploratory stock assessment models

Report(s) to SAC in 2022, 2023 and 2024

Updated: May 2023

Deliverables

Progress summary for the reporting period

The conceptual model (CM) for yellowfin tuna in the EPO was updated based on extensive literature review. The CM relies strongly on environmental forcing. The work focused on exploratory analyses. Tree analysis on length composition data using environmental gradients as explanatory variables were done. The exploratory analyses will be the based for the new models that will be included in the risk assessment. An external review of the assessment for yellowfin tuna will be done during 2023.

Challenges and key lessons learnt

The workshop on longline CPUE and length-composition data did not take place for lack of funding, but discussion with CPC, mainly Japan and Spain, took place, facilitated by visits of one staff member to the Centro Español de Oceanografía (Madrid) and National Far-Sea lab (Yokohama) while on trips for other meetings. Collaborative work was agreed and a new MOU with Japan was discussed.

Reports/publications/presentations

The ideas related to this work were discussed in scientific meetings:

A SAC document was prepared

-The staff will start collaborative work with Japan to analyze the logbook data, which will initiate after SAC-14 with a 2 month visit of a Japanese scientist.



PROJECT H.1.d(ext): Improve indices of abundance and length composition based on longline data		
THEME: Sustain			
GOAL: H. Research and development of stock assessment models and their assumptions			
	TARGET: H.1. Improve routine tropical tuna assessments		
EXECUTION: Stock Assessment Program			
Objectives	Improve the yellowfin and bigeye indices of relative abundance from longline data		
0.0,000.000	Determine methods to identify targeting in longline fisheries		
	Develop spatio-temporal models for creating indices of relative abundance from		
	longline data		
	Develop appropriate longline length-composition data for the index of abundance		
	and for the catch		
	Continue the ongoing collaborative work		
Background	Indices of relative abundance derived from longline CPUE data are the most		
	important piece of information in the bigeye and yellowfin stock assessments		
	Only the Japanese data are currently used to create these indices		
	The characteristics, tactics, and spatial distribution of the fishery have changed over		
	time		
	The same length-composition data are used for the index and for the catch, but		
	these could differ		
	Collaborative research and a workshop in 2019 have substantially progressed the		
	work towards achieving the objectives.		
	New methods, such as spatio-temporal modelling, have been developed and are		
	used in the creation of the indices		
	Additional research is needed to address changes in target species and factors that		
	may change catchability so better indices of abundance by size class can be		
	estimated		
	Access to operational-level data for longer time periods is essential for advancing		
	the research. Several CPCs have granted such access to the staff under bilateral		
	MoUs renewable.		
	The staff is recommending changes in the data submission to facilitate the research		
	on longline data		
	Research conducted to resolve issues in using the longline CPUE and composition		
Delevery C	data needs to be presented and discussed with scientists of the relevant CPCs		
Relevance for	The indices have a direct impact on the stock assessment, and any improvements in		
management	the indices will directly improve the management advice for bigeye and yellowfin		
Duration Work plan	Winter 2022		
Work plan	2020-2022: work with CPC scientists to progress longline research Winter 2022: workshop preparation.		
and status	Spring/Summer 2022: one-week workshop to discuss the results of the research		
	conducted to resolve issues in using the longline CPUE data, write workplan to finish the work.		
	Summer/Fall 2022: write workshop report, manuscript on longline indices of		
	abundance		
	Fall 2022:		
External	CPCs involved in the longline fishery, mainly China, Japan, Korea, Chinese Taipei		
collaborators	Invited speakers		
30			

Deliverables	Workshop report Indices of relative abundance Length compositions	
	Project report to SAC-14, 2023	
Budget (US\$)	Workshop and research expenses and invited participant travel costs	50,000

PROJECT H.1.d(ext): Improve indices of abundance and length composition based on longline data

Updated: May 2023

Progress summary for the reporting period

Research on spatiotemporal models was conducted using aggregated data shared by Japan through MOU. The index for bigeye tuna was improved.

Through collaboration with Japan and Korea, indices for South EPO swordfish using spatiotemporal models were obtained, in preparation for the 2022 stock assessment.

Challenges and key lessons learnt

The project was not funded, the workshop did not take place. However, discussion with CPCs, mainly Japan and Spain, took place, facilitated by visits of one staff member to the Centro Español de Oceanografía (Madrid) and National Far-Sea lab (Yokohama) while on trips for other meetings. Collaborative work was agreed, and a new MOU with Japan was discussed. Discussions with other scientists took place in several venues, and the need for a wider discussion on use of longline data for indices of abundance is widespread across RFMOs. The same fleets fish in different oceans and for different species. The need for guidelines on good practices on how to use longline data and how to standardized it to represent the stocks is urgent. Several recent assessments were almost jeopardized due to longline indices of abundance issues. The IATTC staff would like to initiate a dialog across scientists and scientific providers working on different RFMOs on this topic.

The staff also organized a workshop focused on industrial longline to discuss the recommendations to change the data reporting resolution, with the aim of improving the data reporting of longline logbooks (WSDAT-01)

Reports/publications/presentations

SAC-13-INF-M

SAC-13-INF-N

SAC-14-05

SAC-14-15 SWO assessment

WSDAT-01

- -The staff is requesting for funding again this year. The objectives would be broader to encompasses tuna, billfish and sharks and focus on discussing good practices when constructing indices of abundance using longline data.
- -The staff will start collaborative work with Japan to analyze the logbook data, which will initiate after SAC-14 with a 2 month visit of a Japanese scientist.

PROJECT H.1.f: Im	proving the methodology of the risk analysis	
THEME: Sustainable fisheries		
GOAL: H. Research and development of stock assessment models and their assumptions		
TARGET: H.1. Imp	TARGET: H.1. Improve routine tropical tuna assessments	
EXECUTION : Stock	k Assessment Program	
Objectives	Improve the risk analysis methodology by defining more objective, transparent,	
	and automated diagnostic-based metrics for weighting fishery stock assessment	
	model ensembles.	
Background	There is uncertainty about the main assumptions in the tropical tuna assessments	
	Risk analysis was developed and applied to yellowfin and bigeye tuna	
	The risk analysis was based on several different diagnostics, but there evaluation	
	for determining weighing scores was subjective and based on expert opinion	
	A more objective and automated approach to determining scores from diagnostic	
	and other metrics is needed	
Relevance for	Risk analysis has been used to provide management advice for bigeye and	
management	yellowfin tuna and is proposed to use for skipjack tuna.	
Duration	3 years, starting 2021	
Work plan and	Jan-Feb 2022: Workshop on diagnostics	
status	Fall 2022: Workshop on objective and automatic weighting of metrics	
	2023: Automate weighing of metrics	
	2024: Apply the risk analysis to the three tropical species	
External	Scientists from CPCs and other organizations participate in the workshops	
collaborators		
Deliverables	Software to automate calculating metrics and conducting risk analysis	
	SAC documents	

PROJECT H 1	f. Improving	the methodology	of the risk analysis
PROJECT H.T.		THE IHEIHOGOIOEV	OF THE HSK allalysis

Updated: May 2023

Progress summary for the reporting period

Jan/Feb 2022: Workshop conducted on diagnostics

November 2022: Workshop on model weighting conducted

Challenges and key lessons learnt

The COVID pandemic forced the workshops to be virtual, however they very successful and due to the virtual format there were participants than usually at the CAPAM workshops

The chat feature of the virtual meeting encouraged more people to participating in discussions than usually would participate

Running the workshops both in terms of logistics and scientific content takes a substantial amount of staff time

Reports/publications/presentations

WS-RISK-1 Report

WS-RISK-2 Report

Comments:

The WS-RISK-2 Report proposes a framework for conducting the next risk analysis for tropical tunas in the EPO

PROJECT H.3.a:	Analysis of recent skipjack tagging data	
THEME: Sustainable fisheries		
GOAL: H. Improve and implement stock assessments, based on the best available science		
TARGET: H.3. Develop a benchmark stock assessment for skipjack tuna (conditional on		
implementation of tagging program		
EXECUTION : Sto	ock Assessment Program	
Objectives	Estimate abundance and fishing mortality rate of skipjack tuna from rece	nt tagging
	data while accounting for mixing rates	
Background	Currently, no assessment is available for skipjack tuna in the EPO	
	Tagging data has been collected in several recent tagging cruises	
	Practicalities of tagging skipjack limit the spatial distribution of tag releas	es
	The short-lived nature of skipjack tuna necessitate the modelling of mixir	ng rates
	Spatio-temporal models of abundance are combined with advection-diffu	usion of
	tags to model the tagging data and estimate absolute abundance and fish	ning
	mortality	
Relevance for	Provides estimates of abundance and fishing mortality that can be used i	n stock
management	assessments or compared with proxy reference points	
Duration	2021-2024	
Work plan	Contract analyst	
and status	Develop model	
	Apply model to updated data	
	Present methods and results at SAC	
	Publish paper	
External	To be determined	
collaborators		
Deliverables	Report presented at SAC 2024	
	Published paper	
Budget (US\$)	From EU tagging project funding	\$150,000

PROJECT H.3.a: Analysis of recent skipjack tagging data
Updated: May 2022
Progress summary for the reporting period
Initial analysis of tagging data conducted
Challenges and key lessons learnt
The analysis is computationally demanding, but switching methodologies solved this issue
Funding is needed to continue the project and a proposal has been submitted to the EU
Reports/publications/presentations
SAC-13-08, SAC-14 INF-E
Comments:
-

DDOLECT II O I		
PROJECT H.3.b: Skipjack Stock assessment		
THEME: Sustainable fisheries		
GOAL: H. Improve and implement stock assessments, based on the best available science		
TARGET: H.3. Develop a benchmark stock assessment for skipjack tuna (conditional on		
implementation	of tagging program	
EXECUTION : Sto	ock Assessment Program	
Objectives	To develop as stock assessment, including the use of tagging data, to provide stock	
	status and management advice	
Background	Currently, no assessment is available for skipjack tuna in the EPO	
	The PSA rationale is no longer appropriate for skipjack tuna due to the	
	implementation of the IVLs for bigeye tuna	
	A stock assessment is needed for skipjack tuna to provide management advice	
	Analysis of tagging data can provide estimates of biomass and fishing mortality	
Relevance for	Provides management advice for skipjack tuna	
management		
Duration	2022-2024	
Work plan	Develop model	
and status	Apply model to updated data	
	Present methods and results at SAC	
External	DTU	
collaborators		
Deliverables	Report presented at SAC 2022 and 2024	
Budget (US\$)	IATTC staff	

PROJECT H.3.b: Skipjack Stock assessment
Updated: May 2023
Progress summary for the reporting period
Interim assessment completed
Challenges and key lessons learnt
Other demands on staff limited the amount of time that could be spend on the stock
assessment
Staff time and projects need to be prioritized
Reports/publications/presentations
SAC-13-07, SAC-14-08
Comments:
Reference points were developed and proposed as a request for MSC certification

PROJECT H.3.c: Estimate skipjack growth rates from recent tagging data

THEME: Sustainable fisheries

GOAL: H. Improve and implement stock assessments, based on the best available science **TARGET:** H.3. Develop a benchmark stock assessment for skipjack tuna (conditional on

implementation of tagging program **EXECUTION**: Stock Assessment Program

2712 00 11011 1 510	A Second of the
Objectives	To estimate growth from data collected in the recent tagging cruses
Background	Estimates of growth are needed for YPR analysis and stock assessments
	Otolith data is unreliable for estimating growth of skipjack tuna
	Data is available from several recent tagging cruises
	Tag growth increment data can be used to estimate length-specific growth rates
Relevance for	The estimates of growth will be used in YPR and/or stock assessment models to
management	provide management advice
Duration	2023-2024
Work plan	Develop model
and status	Apply model to updated data
	Present methods and results at SAC
	Publish paper
External	None
collaborators	
Deliverables	Report presented at SAC 2024
	Published paper
Budget (US\$)	IATTC Staff

PROJECT H.3.c: Estimate skipjack growth rates from recent tagging data

Updated: May 2022

Progress summary for the reporting period

Growth analysis conducted

Challenges and key lessons learnt

No tagging data is available for large skipjack

No aging data is available

Reports/publications/presentations

SAC-13 INF-J

Comments:

-The absolute age and asymptotic length could not be estimated from the tagging data

PROJECT H.4.a: Co	PROJECT H.4.a: Conduct routine stock assessments of tropical tunas		
THEME: Sustainable fisheries			
GOAL: H. Research and development of stock assessment models and their assumptions			
TARGET: H.4. IATTC tropical tuna assessments			
EXECUTION : Stock Assessment Program			
Objectives	Update the assessments of bigeye, yellowfin, and skipjack tunas		
Background	Assessments or indicators of bigeye, yellowfin, and skipjack are conducted every		
	year		
	Bigeye and yellowfin assessments use the Stock Synthesis modeling platform		
	Skipjack assessment is based on stock status indicators		
	Assessments or indicators are updated annually, using the most recent data		
	Major improvements to the assessments (methods and assumptions) are		
	implemented periodically		
Relevance for	The staff's management advice for tunas is based on its stock assessments		
management	The duration of the seasonal closures recommended by the staff for bigeye and		
	yellowfin are based on the fishing mortality estimated in the assessments		
Duration	Every year (March-May)		
Work plan and	15 March: data for previous year available; assessments initiated		
status	Three weeks before SAC meeting: Assessment reports posted on IATTC website		
	Mid-May: Present assessments at SAC meeting		
External			
collaborators			
Deliverables	Stock assessment reports for the SAC and the IATTC; presentations at SAC and		
	IATTC meetings		

PROJECT H.4.a: Conduct routine stock assessments of tropical tu

Updated: May 2023

Progress summary for the reporting period

Benchmark assessment conducted for bigeye 2020 Benchmark assessment conducted for yellowfin 2020 Interim assessment conducted for skipjack 2022

internit assessment conducted for skipjack 2022

Indicators constructed for the three species 2023

Challenges and key lessons learnt

The results of the bigeye and yellowfin assessments were considered unreliable, and they were improved for the 2020 benchmark assessments (Projects H.1.a and H.1.b).

There is uncertainty about the stock structure of yellowfin tuna

The risk analysis for bigeye tuna shows a bimodal pattern

Reports/publications/presentations

SAC-11-06 Bigeye tuna: benchmark assessment

SAC-11-07 Yellowfin tuna: benchmark assessment

SAR-23 Skipjack tuna: interim assessment

SAC-12-06 Assessment methods for skipjack in the EPO: a proposal relying on recent data from the

IATTC regional tuna tagging program (2019-2022)

SAC-14-04 Stock status indicators (SSIs) for tropical tunas in the eastern Pacific Ocean

PROJECT H.6.a: Participate in assessments of shared species by the International Scientific		
Committee (ISC)		
THEME: Sustainable fisheries		
GOAL: H. Research and development of stock assessment models and their assumptions		
TARGET: H.6. ISC stock assessments		
EXECUTION : Stock Assessment Program		
Objectives	Staff participation in development and improvement of assessments for North	
	Pacific-wide species of interest to the IATTC, especially Pacific bluefin and albacore	
	tunas, but also billfishes and sharks	
	Understand the assessment results, and communicate them to the Commission	
Background	The ISC and its various working groups assess stocks in the north Pacific that are	
	covered by both the IATTC and WCPFC	
	The IATTC staff provides data and advice for the assessments	
	Assessments are periodic, and the stocks assessed differ each year.	
Relevance for	The IATTC uses the results of the ISC assessments to provide management advice	
management		
Duration	Ongoing; ISC meets annually, usually in July	
Workplan and	See ISC website for details (http://isc.fra.go.jp/)	
status		
External	ISC	
collaborators		
Deliverables	Report to SAC meetings	

PROJECT H.6.a: Participate in assessments of shared species by the International Scientific Committee (ISC)

Updated: May 2023

Progress summary for the reporting period

February 2020: submitted a working paper for the Billfish working group

March 2020: Attended the virtual Pacific bluefin working group workshop. New benchmark assessment developed.

September 2020: Attended the virtual Albacore working group workshop about the progress on Management Strategy Evaluation

December 2020: Attended the virtual <u>Albacore working group workshop</u> about the progress on Management Strategy Evaluation

November 2020: Attended the virtual billfish working group biological workshop to assess histological and ageing methods for north Pacific billfishes.

November 2020: Attended the virtual billfish working group data preparation workshop to prepare data inputs for the 2021 blue marlin stock assessment.

February 2021: Started a Basecamp North Pacific Albacore MSE – ISC albacore working group discussions for managers and other stakeholder

March 2021: Attended the 5th North Pacific Albacore MSE workshop; the objectives were: (i) help managers and stakeholders understand MSE results, (ii) get feedback to ALBWG on the presentation of MSE results.

March 2021: Made a presentation to the Billfish working group on the "1th technical workshop on S EPO swordfish, Stock structure of swordfish in the Pacific Ocean"

April 2021: Participated in the north Pacific bluefin working group meeting

December 2021: Attended the virtual billfish working group data preparation workshop to prepare

data inputs for the 2022 striped marlin stock assessment.

May 2022: Attended the <u>webinar of the North Pacific Albacore Working Group</u>. Collaborated on a working paper.

November 2022: participated in the shortfin make working group meeting on biological assumptions. Assisted with the development of the shortfin make conceptual model with provision of habitat use and post release survival data.

November 2022: Attended the virtual billfish working group data preparation workshop to prepare fishery and biological data inputs for the 2023 North Pacific swordfish stock assessment.

December 2022: Attended the virtual billfish working group biological data workshop on billfish ageing.

December 2022: Made a presentation on the use of conceptual models to improve stock assessment models at the Shark Working group meeting (Shimizu, Japan).

December 2022: Attended the North Pacific Albacore Working Group <u>data preparatory meeting</u>. The goal of the meeting was to review the inputs to the 2024 stock assessment (Yokohama, Japan).

March 2023: Attended the Bluefin Tuna Working Group meeting. The goals of the meeting were to evaluate the data for the next benchmark assessment and discuss MSE

March 2023: Attended the North Pacific Albacore Working Group meeting. The goal of the meeting was to conduct the stock assessment (La Jolla, USA).

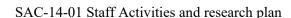
April 2023: Attended the Billfish Working Group meeting. The goals of the meeting were to revise the conservation information for striped marlin and to conduct the stock assessment of the north Pacific swordfish (Honolulu, USA).

Challenges and key lessons learnt

_

Reports/publications/presentations

See working group reports on the ISC website



PROJECT H.7.a: Pa	acific-wide exploratory assessment for bigeye tuna	
THEME: Sustainable fisheries		
GOAL: H. Research and development of stock assessment models and their assumptions		
TARGET: H.7. Other assessments		
EXECUTION: Stock Assessment Program		
Objectives	Conduct an exploratory assessment for bigeye tuna in the Pacific Ocean	
Background	The assessment for bigeye tuna in the EPO shows a regime shift in recruitment.	
	Both conventional and archival tagging data suggest that juvenile bigeye tend to	
	move from the WCPO to the EPO.	
	Bigeye tuna in the EPO and WCPO have notably different growth curves.	
	The exploratory Pacific-wide assessment for bigeye tuna can help test the	
	hypothesis that the regime shift in the recruitment of EPO bigeye tuna is caused	
	by ignoring the immigration of bigeye tuna from the WCPO.	
Relevance for	Improvements in the stock assessment will improve the management advice	
management		
Duration	2021-2022	
Workplan and	Obtain data for bigeye tuna in the WCPO	
status	Build a single-area assessment model for bigeye tuna in the WCPO using Stock	
	Synthesis	
	Build a two-area Pacific-wide assessment model for bigeye tuna with assumed	
	movement rates between WCPO and EPO	
	Conduct the exploratory assessment and evaluate the sensitivity of the stock	
	status of EPO bigeye to the assumed movement rates	
	Report to SAC-13 in 2022	
External	Scientists from the Pacific Community (SPC)	
collaborators		
Deliverables	Report to SAC-13 in 2022	

PROJECT H.7.a: Pacific-wide exploratory assessment for bigeye tuna

Updated: May 2021

Progress summary for the reporting period

July 2020: Obtained the data needed to build a single-area assessment model for bigeye tuna in the WCPO using Stock Synthesis

August 2020: Built a single-area assessment model for bigeye tuna in the WCPO using Stock Synthesis November 2020: Built a two-area Pacific-wide assessment model for bigeye tuna with assumed movement rates between WCPO and EPO

Challenges and key lessons learnt

Fitting selectivity curves to length compositions are more difficult in the Pacific-wide model where the population consists of two groups of bigeye tuna with notably different growth curves.

Results are sensitive to the assumed movement rates between the WCPO and EPO while the values

for Pacific bigeye, especially those for adult, are unknown.

Reports/publications/presentations

_

Comments:

-

PROJECT H.7.b: South Pacific swordfish assessment		
THEME: Sustainable fisheries		
GOAL: H. Research and development of stock assessment models and their assumptions		
TARGET: H.7. Oth	er assessments	
EXECUTION : Stoc	k Assessment Program	
Objectives	Conduct an assessment for South Pacific swordfish	
Background	The South Pacific swordfish stock has not been assessed since 2011.	
	The longline fishery has recently increased targeting of swordfish	
	An updated assessment is needed to provide management advice	
Relevance for	The stock assessment is needed to provide management advice	
management		
Duration	2019-2022	
Workplan and	Organize a workshop to review the knowledge and start the collaborations	
status	Obtain data	
	Report progress to SAC-12 in 2021	
	Pending on data submission by main fishing fleets:	
	Host a second workshop to discuss the data and other model inputs	
	Conduct assessment	
	Host a third workshop to discussion of modelling results	
	Report to SAC-13 in 2022	
External	Scientists from Chile, European Union, Peru, Japan, Korea, Chinese Taipei, China	
collaborators	and the Pacific Community (SPC)	
Deliverables	Report to SAC-12 in 2021	
	Report to SAC-13 in 2022	

PROJECT	`H.7.b:	South Pa	acific swor	dfish	assessment
---------	---------	----------	-------------	-------	------------

Updated: May 2023

Progress summary for the reporting period

Progress on this project to date is incidental to research on other topics (<u>CAPAM workshop</u> on spatio-temporal models; <u>workshop</u> on longline indices of abundance

February 2019: Exploratory work for the <u>workshop</u> included analyses that used the data for swordfish. Contacts in key areas of expertise have been established to start collaborative work

Ongoing since August 2020 Collaboration with Chile regarding the workshop organization and data sharing

December 2021: The <u>1st Technical Workshop on Swordfish</u> in the South EPO was organized and took place virtually on XXX

December 2021: An MOU was signed with Korea to use their operational-level catch and effort data February 2021: Collaborative work was undertaken with Japan to construct indices of abundance

Ongoing since January 2021: communication with Spain and Ecuador regarding data sharing

March 2021: Presentation at the ISC Billfish working group meeting on the discussions that took place during the 1st Technical Workshop on Swordfish

March 2021: Participation on the 2021 SPC Pre-Assessment workshop, when discussion about the S WCPO swordfish assessment took place

May 2022: An update on the progress to complete the assessment was presented at SAC-13 August 2022: The assessment was completed, and a draft report was published in the 100th IATTC meeting

May 2023: The final report will be presented at SAC-14 and published in the SAC-14 webpage

Challenges and key lessons learnt

The workshop done before starting the assessment was essencial to build a conceptual model for the stock (including key uncertainties), identify data sources, and foster collaboration. The workshop was very successful, despite being on of the first workshops done online during the COVID-19 pandemic ,due to a good mix of stakeholders and experts in several aspects related to the assessment. The capabilities of online meeting were used efficiently by doing a mix of recorded presentations and short live discussions. The workshop participants agreed on a list of recommendations for the assessment work and for future research that were very useful. Several CPC committed to collaborate with the assessment effort and to share their data.

The main challenged faced during the assessment work was to access the operational-level logbool data for longliners. In some cases, the access was denied, and aggregated data was provided instead. In order cases, the data was incomplete. Finally, the access was delayed other cases. Those difficulties delayed the the work and an adjustment of the workplan had to be done. A routine submission of the necessary data in the future will facilitate the next benchmark assessment. Collaboration with CPCs was key to complete the assessment

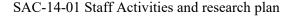
The three stock of swordfish in the Pacific Ocean were assessed during 2021-2023, the discussions in several fora about those assessments showed a synergic effect, all assessment benefited from the continuing the dialog among the modelers.

Reports/publications/presentations

- -Report of the 1st Technical Workshop on swordfish in the S EPO
- -SAC-12-07 South EPO swordfish assessment: progress report
- -IATTC-100-INF-B South EPO swordfish assessment:draft
- SAC-12-14 South EPO swordfish assessment: final report
- SAC-12-14 Presentation

Comments:

This project is completed



PROJECT H.7.c: Pa	articipate in south Pacific albacore assessment		
THEME: Sustainable fisheries			
GOAL: H. Researc	h and development of stock assessment models and their assumptions		
TARGET: H.7. Oth	er assessments		
EXECUTION : Stock	k Assessment Program		
Objectives	Staff participation in development and improvement of the south Pacific albacore		
	assessment		
	Understand the assessment results, and communicate them to the Commission		
Background	The assessment is for albacore in the south Pacific that are covered by both the		
	IATTC and WCPFC		
	The IATTC staff provides data and advice for the assessment		
Relevance for	The IATTC uses the results of the assessment to provide management advice		
management			
Duration	Ongoing; SPC to deliver assessment results in the 2021 SC		
Workplan and	See <u>SPC website</u> for details		
status			
External	SPC		
collaborators			
Deliverables	Report to SAC meetings		

PROJECT H.7.c: Participate in south Pacific albacore assessment

Updated: May 2022

Progress summary for the reporting period

January 2021: Attend the SPC stock assessment meetings for south Pacific albacore

March 2021: Made a presentation in the SPC pre-assessment workshop (PAW) on the fishery

stratification for albacore in the southern EPO

August 2021: Presented the assessment results in SPC's 17th regular session of the scientific

committee

May 2022: Present the assessment results in SAC-13

Challenges and key lessons learnt

Movement scenario is the largest axis of uncertainty in the south Pacific albacore assessment

The south Pacific albacore stock is healthy and the recent fishing mortality was much lower than the fishing mortality corresponding to MSY

Spawning biomass decreased fast in recent years due likely to high longline catch

The stock should be monitored in the future through for example stock status indicators and conduct another benchmark assessment in 3 or 4 years

Reports/publications/presentations

The stock assessment report can be found at https://meetings.wcpfc.int/node/12551

Comments:

SAC-14-01 Staff Activities and research plan

PROJECT H.7.d: Pa	articipate in south EPO blue shark assessment	
THEME: Sustainable fisheries		
GOAL: H. Research and development of stock assessment models and their assumptions		
TARGET: H.7. Oth	·	
EXECUTION : Stock	k Assessment Program	
Objectives	Staff participation in development of the south Pacific blue shark assessment	
	Understand the assessment results, and communicate them to the Commission	
Background	The assessment is for blue shark in the south Pacific covered by both the IATTC	
	and the CPPS	
	The IATTC staff provides data and advice for the assessment	
Relevance for	The IATTC uses the results of the assessment to provide management advice	
management		
Duration	5 years: 2022 – 2026	
Workplan and	A Memorandum of Understanding was signed between the IATTC and the CPPS for the	
status	mutual goal of doing a stock assessment for the blue shark in the south EPO, the	
	following activities are planned, they will be implemented by CPPS with assistance	
	from the IATTC staff:	
	2022 – Coordination meeting (September 2022)	
	2023 – Workshop about the fisheries for blue shark	
	2024 – Workshop on the conceptual model for blue shark and data	
	2025 – Workshop on stock assessment of blue shark	
	2026 – Workshop on management strategy evaluation	
External	Comisión Permanente del Pacífico Sur (CPPS), the focal point is Dr. Patricio Barría	
collaborators	(IFOP-Chile), chair of the Comité Científico y Técnico PAR-Tiburón	
Deliverables	Report to SAC meetings	

PROJECT H.7.e: So	PROJECT H.7.e: South EPO swordfish monitoring and research		
THEME: Sustainable fisheries			
GOAL: H. Researc	h and development of stock assessment models and their assumptions		
TARGET: H.7. Oth	er assessments		
EXECUTION : Stoc	k Assessment Program		
Objectives	Monitor the South EPO swordfish using indicators		
	Continue the research for improving the assessments		
Background	The South EPO swordfish stock benchmark assessment was finalized in 2023.		
	The stock needs to be monitored due to the increase in catches and indices.		
	Several hypotheses may explain this pattern, it is not clear which one is more		
	likely.		
	Collaborative research with CPCs should be continued to improve the		
	understanding about this stock and its fisheries		
Relevance for	The stock assessment is needed to provide management advice		
management			
Duration	2023-2025		
Workplan and	Exploratory data analysis for the Ecuadorian fleet		
status	Improvement on indices of abundance		
	Report to SAC		
External	Scientists from Chile, European Union, Peru, Japan, Korea, Chinese Taipei, China		
collaborators	and the Pacific Community (SPC)		
Deliverables	Documents for SAC-15 and SAC-16		

PROJECT H.8.b: Se	PROJECT H.8.b: Second trial dolphin survey in the eastern tropical Pacific Ocean (ETP)			
THEME: Sustainab	ole Fisheries			
GOAL: H. Improve and implement stock assessments, based on the best available science				
	TARGET: H.8. Assess status of dolphin stocks in the eastern tropical Pacific			
	Assessment Program, Ecosystem and Bycatch Program			
Objectives	Fully field-test the drone protocol to be used in a main dolphin survey, as outlined			
	by Oedekoven et al. (2021)			
Background	Population dynamics modelling has been the preferred approach for evaluating			
	the stock status of ETP dolphins, and those models have relied on estimates of			
	abundance from fishery-independent surveys that were conducted by the			
	National Marine Fisheries Service (NMFS).			
	As a result of a hiatus in the NMFS surveys since 2006, there are currently no			
	reliable indicators with which to monitor the status of ETP dolphin populations.			
	This lack of information poses obvious problems for management. For example,			
	the Antigua Convention of the Inter-American Tropical Tuna Commission (IATTC)			
	requires that the status of all species potentially impacted by the tuna fisheries in			
	the eastern Pacific Ocean be monitored.			
	In addition, abundance estimates are needed to ensure that incidental dolphin			
	mortalities are both sustainable and insignificant because the stock mortality			
	limits are based on estimates of abundance.			
	These needs provide impetus for a new ship-based line-transect survey to obtain			
	new estimates of absolute abundance so that population trends can be updated.			
	In preparation for a new dolphin survey, trial survey was conducted in November			
	2019 (Oedekoven et al. 2021) to field-test the ship and drone survey protocols			
	that would be used in the new survey.			
	During this trial survey it was not possible to fully test the drone protocol because			
	the drone camera systems and data acquisition systems, and drone personnel,			
	provided to the project were not according to the specified protocol, and thus a			
	second trial survey is necessary.			
Relevance for	Improve the management of dolphin stocks in the ETP.			
management	improve the management of dolprin scools in the ETT			
Duration	November 2022 – May 2024			
Work plan and	November 2022 – March 2023: preparation of a detailed trial survey work plan			
status	and budget.			
010.00	April 2023 – October 2023: preparation for second trial survey.			
	November 2023: conduct second trial survey.			
	December 2023 – May 2024: data analysis, prepare report.			
External	University of St Andrews (and contractors hired by the University of St Andrews)			
collaborators	Pacific Alliance for Sustainable Tuna			
	Government of Mexico			
Deliverables	Presentation at SAC-14 (May 2023) on trial survey plan; report on the results			
	presented at SAC-15 (May 2024).			
Comments	In as much as funding for this project has not yet been secured, the timeline			
	shown above is preliminary.			
	and the second s			

PROJECT H.8.c: Co	PROJECT H.8.c: Cow-calf separation study		
THEME: Sustainable Fisheries			
GOAL: H. Improve and implement stock assessments, based on the best available science			
	TARGET: H.8. Assess status of dolphin stocks in the eastern tropical Pacific		
	EXECUTION : Ecosystem and Bycatch Program		
Objectives	Evaluate whether permanent separation of dolphin mothers and their calves		
	occurs during purse-seine fishing operations on dolphin-associated tuna.		
Background	With the drastic decrease in dolphin mortality due to entanglement in tuna purse-		
0 0	seine nets during the 1990s, more attention was paid to other possible sources of		
	mortality.		
	Some studies have shown that in the 1980s and 1990s there were cases of		
	orphaned nursing calves due to maternal mortality.		
	Based on analysis of biological samples collected by fisheries observers, it has also		
	been suggested that mothers and calves may be separated during chases leading		
	to purse-seine sets.		
	However, it remains an open question whether current fishing operations lead to		
	permanent separation of cows and calves.		
	The objective of this study is to resolve this question by determining, through		
	direct observation, whether dolphin mothers and calves are indeed separated		
	during chase and/or backdown.		
Relevance for	Improve the management of dolphin stocks in the ETP.		
management			
Duration	1 year		
Work plan and	May 2022: obtain commitment from one or more purse-seiners to participate in		
status	the study.		
	June – August 2022: hold workshop on development of a detailed field protocol;		
	consultation with drone team on project details; hire graduate students and an		
	observer to assist with project.		
	September – November 2022: preparation for study.		
	December 2022 – January 2023: Conduct field study.		
	January – May 2023: data analysis; report preparation.		
External	Michael Scott;		
collaborators	Workshop participants: Drs. Karin Forney and Eric Archer (NMFS); Drs. Lisa Balance		
	and John Durban (Oregon State University).		
	Drone company; several graduate students, one or more purse-seine vessels.		
	Pacific Alliance for Sustainable Tuna		
Deliverables	Presentation of results at SAC-14 (May 2023).		
Comments	In as much as full funding for this project has not yet been secured, the timeline		
	shown above is preliminary.		

PROJECT I.1.a: Co	nduct a Management Strategy Evaluation (MSE) for tropical tunas in the EPO		
THEME: Sustainable fisheries			
GOAL: I. Test harvest strategies using management strategy evaluation (MSE)			
	TARGET: I.1. Conduct a comprehensive MSE for bigeye tuna and plan MSEs for the other tropical tuna		
	the multi-species fishery for tropical tunas		
	Assessment Program		
Objectives	Continue technical development of MSE for tropical tunas.		
	Provide training and enhance dialogue / communication among scientists,		
	industry, managers and other stakeholders regarding the MSE process for tropical		
	tunas through the facilitation of a series of workshops.		
	Elicit alternative candidate reference points, harvest control rules, performance		
	metrics from stakeholders to be tested in addition to the interim ones.		
Background	The Performance Review of the IATTC, the proposed Strategic Science Plan, and		
	the SAC all recommended improving knowledge sharing, human-institutional		
	capacity building and communication of scientific advice.		
	MSE is a major objective at IATTC and other organizations. Part of the MSE process		
	is highly technical and done by scientists. Another part (defining objectives,		
	performance metrics, candidate management strategies), requires input and		
	participation of managers and other stakeholders. These parts evolve in synergy.		
	Stakeholder participation throughout the MSE process is central to its success and		
	will be facilitated by understanding the MSE process, its components and by		
	strengthening communication among scientists, managers and other stakeholders.		
	Initial introductory workshops on MSE in 2015, 2018, restricted to Latin-American		
	developing countries. Further MSE training workshops for the tuna Industry were		
	held in 2019. Three IATTC MSE Workshop were held (2019, 2021, 2022).		
Relevance for	Key elements of IATTC's current management strategy, such as its control rule and		
management	reference points, along with alternatives, are currently being evaluated via MSE.		
	The technical support will allow for better model development and directly		
	influence the relevance of the MSE results.		
	Workshops will improve scientists, managers and other stakeholder		
	communication and important input for the technical work.		
	Results will facilitate adopting a permanent tropical tuna HCR as per Res. C-16-02		
Duration	MSE Workplan for BET extended to 2024, however funds expire at the end of 2023		
Work plan and	Continue technical development of MSE and support of IATTC Staff.		
status	Development/tailoring of MSE Workshop materials and online resources to EPO		
	tropical tuna fisheries including presentations and hands-on working sessions.		
	Conduct annual Workshops with managers, industry and other stakeholders to		
	improve understanding of the MSE process, elicit objectives, performance metrics,		
0 11 1 .	alternative control rules, and risk, as well as to show initial results/gather feedback		
Collaborators	Work carried out by external contractor and IATTC staff.		
Deliverables	Reporting to SAC of MSE development, progress, and results. Series of Workshops,		
	Workshop reports and associated training and online materials.		

PROJECT I.1.a: Conduct a Management Strategy Evaluation (MSE) for tropical tunas in the EPO

Updated: May 2023

Progress summary for the reporting period

Modified MSE demonstration tool (https://valeromaspez.shinyapps.io/TunaMSE_EPO_ENG/)
Customized computer code for MSE simulation work.

2nd and 3rd IATTC MSE workshops were conducted during May 2021 and December 2023.

Challenges and key lessons learnt

Pandemic altered the timeline and format of the 2nd and 3rd WS, continuation of funding not secured yet.

Reports/publications/presentations (selected)

Presentations:

May 2021: 2nd IATTC MSE Workshop Presentations

December 2022: 3rd IATTC MSE Workshop Presentations

Reports:

- Valero, J. L. 2023. Management strategy evaluation (MSE) for tropical tuna fisheries in the EPO: progress report. Document SAC-14-INF-F. Inter-Amer. Trop. Tuna Comm.
- Valero, J. L., and A. Aires-da-Silva. 2023. 3rd IATTC Workshop on Management Strategy Evaluation (MSE) for tropical tunas: management objectives and performance metrics. IATTC Meeting Report.
- Valero, J. L., and A. Aires-da-Silva. 2022. 2nd IATTC Workshop on Management Strategy Evaluation (MSE) for tropical tunas: management objectives and performance metrics. IATTC Meeting Report.
- IATTC. 2021. Development, Communication And Evaluation Of Management Strategies (MSE) For Tropical Tuna Fisheries In The EPO Involving Managers, Industry, Scientists And Other Stakeholders. Document IATTC-98-INF-I. Inter-Amer. Trop. Tuna Comm., 98th Annual Meeting.

PROJECT J.1.a: Te fishing	mporal trends and variability in the spatial distribution of tropical tuna purse-seine		
THEME: Sustainable fisheries			
GOAL: J. Relationship between purse-seine fishing strategies and fishing mortality			
	tify and monitor changes in technology and fishing strategies		
	ystem and Bycatch Program and Stock Assessment Program		
Objectives	Evaluate the reliability of the data obtained on identification of FADs.		
	Develop spatial-temporal indices and statistics of tropical tuna purse-seine fishery		
	distribution in the EPO.		
	Understand the dynamics of the purse-seine fishing operations and fishing		
	behavior in the eastern Pacific Ocean.		
Background	Catch per unit effort (CPUE) standardization and model-based stock assessments		
	are the standard for assessing the abundance and stock status of exploited		
	species.		
	However, these approaches are complex and it can be difficult to identify all		
	covariates for estimating stock size while controlling for changes in fishing		
	efficiency.		
	If these approaches are not properly implemented, they can lead to hyperstability,		
	wherein CPUE values remain constant despite stock decline.		
	Therefore, it is useful to complement more sophisticated stock assessment models		
	with simpler approaches based on catch and effort data to maximize the		
	probability of detecting overexploitation and hyperstability as early as possible.		
	Time series of spatial indices of fisheries can help identify temporal patterns with a		
	focus on long-term trends that might be indicative of declining stock status for		
	both tuna and bycatch species or hyperstability.		
Relevance for	This project will contribute to advance our understanding of tropical tuna purse-		
management	seine fisheries spatial-temporal dynamics and their relationship to both target and		
	non-target species catch and propose, as needed, conservation and management		
	measures for the IATTC fisheries, as necessary.		
	This project is also expected to receive feedback and support of well-established		
	working groups in other t-RFMOs, such as the tropical tuna, FAD or Bycatch and		
	Ecosystem working groups of IOTC and ICCAT.		
Duration	12 months		
Work plan and	Develop a series of annual spatial indices for the catch of the three major species		
status	of tropical tunas and the most important bycatch species, as a function of ocean		
	and fishing mode.		
	Examine the time series of these indices to identify trends and/or unique events		
	with a particular eye towards any long-term trends that might be indicative of		
	declining stock status and hyperstability.		
	Analyses will be conducted adapting the methodologies developed for the Atlantic		
	and Indian Oceans and described in <u>SCRS/2021/148</u> .		
External	Institut de Recherche pour le Développement (IRD), Instituto Español de		
collaborators	Oceanografía (IEO), Secretariat of the Pacific Community (SPC)		
Deliverables	A report for the SAC, Bycatch Working Group and the FAD Working Group in 2023,		
	as well as peer-reviewed publications		

PROJECT J.1.a: Temporal trends and variability in the spatial distribution of tropical tuna purse-seine fishing

Updated: May 2023

Progress summary for the reporting period

A first version of the code has been prepared and is ready to be run on IATTC data.

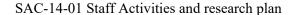
Coordination with other t-RFMOs on data availability and formatting has been achieved so results are region-specific but also comparable.

Challenges and key lessons learnt

Reports/publications/presentations (selected)

Comments:

Due to logistical and scheduling issues with the main author of the study, the project has been extended for another year. Results will be presented in 2024.



PROJECT J.2.a: Quantify the relationship between vessel operational characteristics and fishing				
mortality				
THEME: Sustainable fisheries				
	GOAL: J. Relationship between purse-seine fishing strategies and fishing mortality			
	TARGET: J.2. Relationship between vessel operational characteristics and fishing mortality			
	k Assessment Program			
Objectives	Evaluate the reliability of the data obtained on identification of FADs. Investigate methods to determine purse-seine set type from various sources of data (i.e. Observers, vessel logbooks, canneries, etc.).			
	Evaluate the relationship between catch and number of FAD deployments. Investigate more precise measures of fishing capacity that take into consideration			
	days fished, set type, and vessel characteristics.			
	Investigate the relationship between fishing mortality and fleet capacity.			
	Evaluate alternative management measures such as closed areas, individual vessel			
	limits, and gear restrictions.			
B. J				
Background	The constantly increasing capacity of the purse-seine fleet in the EPO requires			
	more stringent management measures.			
	Several management measures have been investigated as an alternative to			
	increasing the seasonal closure.			
	However, the measure of fishing capacity used to determine the days of closure is			
	somewhat simplistic, and a more precise measure of capacity, and the relationship			
	between capacity and fishing mortality, needs to be investigated.			
	Also, the relationship between the number of FADs deployed and catches needs to be better understood.			
	Although the staff has conducted some initial analyses, further studies need to be			
	carried out to provide alternative management measures.			
	carried out to provide alternative management measures.			
Relevance for	The results of the project will enable the staff to refine current measures and			
management	develop alternative recommendations for managing tropical tunas in the EPO, and			
management	provide the Commission with additional tools when developing management			
	measures.			
Duration	24 months			
Work plan and	2018 – Initial analyses of the data that will lead to new insights			
status	2019 – Further analyses to improve the staff's management advice			
	2020 – Apply the lessons learnt from the project and provide recommendations on			
	both alternative management measures and additional data collection.			
External				
collaborators				
Deliverables	Multiple reports for the meetings of the SAC and the Commission, including			
	recommendations on tuna conservation and possibly on improvements to data			
	collection.			
	Software will be created that can be used to update the analyses with new data			
	and/or alternative assumptions and new methods.			

PROJECT J.2.a: Quantify the relationship between vessel operational characteristics and fishing mortality

Updated: May 2023

Progress summary for the reporting period

Task 1 (*Evaluate the reliability of the data obtained on identification of FADs*): an extensive review of FAD data reporting under Resolutions C-16-01 and C-17-02 led to:

- i. modifications of Resolution C-16-01 to require only vessels without an observers onboard to fill FAD form 9/2018;
- ii. multiple agreements to provide high-resolution buoy data, including biomass, in a voluntary basis for a pilot project (J.3.a, FAD-05-INF-E, FAD-06-03, FAD-07-03);
- iii. continuous update of a database on buoys reported under Resolution C-17-02 and the creation of a preliminary database on buoys with biomass information;
- iv. a new pilot project on remotely and electronically identifying FADs (Project D.1.a); and
- v. creation of a new high-resolution buoy database submitted to the secretariat under C-21-04.

Task 2 (*Investigate methods to determine purse-seine set type*): following promising tests of a preliminary set type classification algorithm, a new version is being developed, incorporating additional information to reduce the error rates. The tool has been proved to be useful and was published in a peer-reviewed journal in 2023 (Lennert-Cody et al. 2023).

Task 3 (Evaluate the relationship between catch and number of FAD deployments): see Lennert-Cody et al. 2018, SAC-10-INF-K, FAD-04-01, FAD-05-INF-A, FAD-05-INF-C, FAD-06-01, IATTC-98-INF-J. Further analysis may be required once FAD tracking data are available for the entire fleet.

Task 4, 5 (Investigate more precise measures of fishing capacity/the relationship between fishing mortality and fleet capacity): the staff expects to incorporate the results of its preliminary research in in-depth analyses during year 4-5 of the project. In addition, a collaboration pilot project on developing alternative abundance indices using echo-sounder buoy data is underway (J.3.a) (see FAD-05 presentation and FAD-05-INF-E, FAD-06-03, FAD-07-03). Preliminary indices were, and will be, presented in 2021, 2022 and 2023 FAD WG and SAC meetings. The buoy index developed in 2022 was used in the interim skipjack assessment (SAC-13-07). Similarly, the relationship between bigeye fishing mortality estimated by the benchmark stock assessment models and the number of OBJ sets have been investigated (FAD-05-INF-D). The document is currently being prepared to be submitted to a peer-reviewed journal.

Task 6 (*Evaluate alternative management measures*): the staff is pursuing various alternatives, including a multi-species <u>dynamic management approach</u> and reducing the number of active buoys allowed per vessel (see FAD-04-01, SAC-11-INF-M, SAC-12-08 and IATTC-98-INF-J).

Challenges and key lessons learnt

Current limits on the number of active buoys per vessel may be too high to be effective.

The dynamic management approach looks promising for developing alternative conservation and management measures for juvenile bigeye and yellowfin in a multi-species fisheries context, as well as for sensitive bycatch species and groups.

Despite the new forms and training workshops, FAD data reporting is still imperfect. Training of managers, fishers and observers should continue.

High-resolution buoy data, which will be available for the staff in 2022 (see Res. C-21-04), are needed to link IATTC databases (*i.e.* observers, FAD logbooks, buoy data). A single reporting format for all CPCs is desirable and thus, the staff prepared format templates and letters to effectively receive this data directly from buoy manufacturers. Similarly, the IATTC staff prepared a buoy deactivation/reactivation reporting format to comply with C-21-04, which can be found at the IATTC website.

High-resolution buoy data, including biomass, is key to develop fisheries-independent abundance

indices and test alternative hypothesis for fishing mortality. The buoy index was proven to be useful and was included in the skipjack interim assessment of 2022 (SAC-13-07).

Because active FADs, not FAD deployments, are subject to limits, analyses using this data were performed in <u>FAD-04-01</u>, <u>FAD-05-INF-A</u>, <u>FAD-05-INF-C</u>, <u>FAD-06-01</u> and <u>considered in SAC-11-INF-M</u>, <u>SAC-12-08 and IATTC-98-INF-J</u> but may need to be repeated with high-resolution FAD tracking data in the future.

The relationship between bigeye fishing mortality and the number of OBJ sets is positive for all but one area in the EPO, including the predominant offshore equatorial OBJ fishing area where the majority of bigeye catch occurs (FAD-05-INF-D). This work is currently being prepared for submission to a peer-reviewed journal.

Reports/publications/presentations

Presentations:

September 2019: American Fisheries Society 2019 annual conference

Reports:

FAD-04-01 Active FAD limits

FAD-05 INF-A Floating object fishery indicators: a 2019 report

FAD-05-INF-C Floating object fishery indicators: a 2020 report

FAD-05-INF-D Relationship between floating-object effort and fishing mortality

FAD-05-INF-E Tropical tuna biomass indicators from echosounder buoys in the EPO

FAD-06-01 - Floating object fishery indicators: a 2021 report

FAD-06-03 - Updated biomass indicators from echosounder buoys

FAD-07-01 - Floating object fishery indicators: a 2022 report

FAD-07-03 - Updated biomass indicators from echosounder buoys

SAC-11-INF-M FAD management measures

SAC-12-08 FAD management options

SAC-13-07 Skipjack tuna in the eastern Pacific Ocean, 2021: interim assessment

 $\underline{\mathsf{IATTC\text{-}98\text{-}INF\text{-}J\text{-}}} \ \mathsf{Active} \ \mathsf{FAD} \ \mathsf{limits} \ \mathsf{for} \ \mathsf{the} \ \mathsf{purse} \ \mathsf{seine} \ \mathsf{fishery:} \ \mathsf{staff's} \ \mathsf{considerations}$

Publications:

Lennert-Cody, C. E., J. Lopez and M. N. Maunder (2023). "An automatic purse-seine set type classification algorithm to inform tropical tuna management." Fisheries Research 262.

Comments:

Because the lead researcher of the project is now permanent staff, additional research will be conducted for some of the tasks in 2020-2024

PROJECT 1.2.b. Ide	entifying operational characteristics associated with mobulid bycatch in the eastern			
Pacific Ocean				
THEME: Sustainable fisheries				
	GOAL: J. Relationship between purse-seine fishing strategies and fishing mortality			
	TARGET: J.2. Relationship between vessel operational characteristics and fishing mortality			
	ystem and Bycatch Program			
Objectives	Understand the nature of mobulid bycatch in the purse seine fishery, and in			
	particular, the effect of different operational characteristics on mobulid bycatch			
	rates.			
	Build on and inform ongoing research to host workshops with purse seine skippers			
	and crew to identify feasible onboard gear, handling and release modifications to			
	reduce mobulid mortality.			
	Tailor bycatch mitigation options for variability in vessel and gear type, as well as			
	the operational details of the vessel.			
Background	Manta and devil rays (i.e. mobulids) range overlaps with that of the world's tuna			
	fleets, leading to the potential for interactions with fisheries.			
	Recent interest in mobulid conservation has focused on reducing post-release			
	mortality. However, the operational characteristics of vessels that might			
	determine bycatch rates for mobulids are not well understood yet.			
	Understanding operational characteristics that are related to variability in			
	mobulids bycatch rates will help target specific segments of the fleet for bycatch			
	mitigation and improve discussions with stakeholders and fishers.			
Relevance for	The results of this work will help prioritize vessels with relatively high bycatch and			
management	help to identify vessels with feasible mitigation options to reduce mobulid			
	mortality. Similarly, the results of the project will enable the staff to better			
	understand the effect of operational characteristics of purse seiners and mobulids			
	bycatch and propose both additional experiments and conservation and			
	management measures for mobulids in the EPO, as necessary.			
Duration	12 months			
Work plan and	2022 – analyze observer data and build models for sets with reported bycatch of			
status	mobulids as well as for sets without mobulids as a function of several operational			
	characteristics. The analysis will focus on areas and months previously identified as			
	bycatch "hotspots" (Lezama-Ochoa et al. 2019). The potential effect of			
	environmental variables (e.g. SST, temperature at depth, MLD, chlorophyll) on			
	catch rates will also be tested, and, if possible, modelled to obtain a clearer signal between vessels operational characteristics and the bycatch rates.			
	2023 – production of dissemination materials and reports for the SAC and the			
	Bycatch Working group			
External	University of California Santa Cruz			
collaborators	Oniversity of Camorina Santa Cruz			
Deliverables	A report for the Bycatch Working Group and the SAC in 2023			
Deliverables	Dissemination material for skippers' workshops and the tuna conference 2023			
	Dissernmenton material for skippers workshops and the tuna conference 2025			

PROJECT J.2.b: Identifying operational characteristics associated with mobulid bycatch in the eastern Pacific Ocean

Updated: May 2023

Progress summary for the reporting period

Coordination and discussions with the main author on data availability and formatting.

Survey conducted with the fleet on the use of different elements for bycatch avoidance (e.g. use of aerial surveys, helicopters).

Preparation of a peer-reviewed publication describing the use of helicopters for bycatch mitigation.

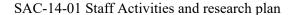
Challenges and key lessons learnt

Reports/publications/presentations (selected)

Waldo et al. – Exploring helicopter vessel communication for Mobulid bycatch avoidance (EBWG-01)

Comments:

Due to scheduling issues with the main author of the study, the project has been extended for another year. Results are expected to be presented in 2024.



PROJECT J.3.a: De	eveloping alternative buoy-derived tuna biomass indexes		
THEME: Sustainal	THEME: Sustainable fisheries		
GOAL: J. Relations	GOAL: J. Relationship between purse-seine fishing strategies and fishing mortality		
TARGET: J.3. Stud	y the impact of FAD operations on fishing mortality to improve management advice		
EXECUTION : Byca	tch Mitigation and Gear Technology Group and Stock Assessment Program		
Objectives	Determine the feasibility of echo-sounder buoy data to be used for developing		
	alternative abundance indices for tropical tuna.		
	Develop preliminary catch-independent abundance indices for tropical tunas.		
	Evaluate the usefulness of these indices to inform and complement traditional		
	stock assessment and other projects of interest for the Commission (e.g. MSE,		
	habitat models).		
	Explore the future availability of echo-sounder buoy data in the region for		
	scientific purposes.		
	Develop strategies and plans to improve the robustness of results and help		
	interpretation.		
	Recommend new feasible technological developments to buoy manufacturers.		
Background	Fishing efficiency of the tropical tuna purse seines are rapidly evolving due to		
	technology and effort creep and obtaining reliable CPUE is challenging task.		
	New technologies also provide new opportunities for science. Echo-sounder buoys		
	have the potential to daily sample thousands of FADs in a systematic and non-		
	invasive manner.		
	This information could be used to develop alternative abundance indices for tunas		
	using catch-independent data.		
	Other t-RFMOs (e.g. ICCAT) have explored the use of buoy derived abundance		
	indices in their recent stock assessments. Those indices were developed by AZTI.		
	The good relationship with AZTI, OPAGAC and Cape Fisheries granted access to		
	historical satellite-linked echosounder buoy data used by the fleet in the Pacific		
	Ocean.		
Relevance for	This project will advance our understanding of tropical tuna species population		
management	dynamics and stock status. Project activities will support several objectives for		
	increasing the sustainability of exploited resources described in the SSP as well as		
	will advance on the use of new technologies and data sources to improve decision-		
	making.		
Duration	12 months, extended to 36 due to COVID-19		
Work plan and	2020 – data extraction and preparation. Run standard procedures and		
status	methodologies to obtain preliminary indices. Start discussing and exploring new		
	approaches and uses of the data.		
	2021 – an AZTI researcher will visit the IATTC headquarters and preliminary indices		
	will be updated. Preparation of dissemination materials and recommendations.		
External	AZTI Foundation, OPAGAC, Cape Fisheries, ISSF		
collaborators			
Deliverables	A series of alternative abundance indices for the three species of tropical tuna		
	using catch-independent information.		
	Dissemination material, including documents and presentations for the Scientific		
	Advisory Committee and the workshop on developing alternative abundance		
	indices for tropical tuna that ISSF is organizing, likely, in 2021.		

PROJECT J.3.a: Developing alternative buoy-derived tuna biomass indexes

Updated: May 2023

Progress summary for the reporting period

Several online meetings have been conducted with collaborators in 2020-2022. A research stay of 3 months has been conducted by an AZTI researcher in 2023. The research stay helped streamline the work and the methodology and trained some new IATTC staff members on the process and the data. In addition, the feasibility of echo-sounder buoy data to be used for developing alternative abundance indices for tropical tuna has been determined.

A series of preliminary catch-independent abundance indices for tropical tunas have been produced. A list with research ideas, approaches and plans to improve the robustness of results and help interpretation has been produced and updated every year, and the team will work on them in the future.

The buoy derived abundance index for skipjack has been used in the interim assessment conducted in 2022 and will be tentatively explored for 2023 yellowfin and bigeye assessments.

Challenges and key lessons learnt

Several additional tasks have been identified to improve the model output. A list of the ideas to be explored in 2021-2024 are described in FAD-05-INF-E, FAD-06-03 and FAD-07-03.

Access to high-resolution buoy data, including biomass information, is key to advance the scientific advice but has also been identified as problematic and confidential by some fleet owners. The staff does not require real time data and guarantees that all the IATTC confidentiality and privacy rules are followed, if access to historic data is granted. The present project, where data has been provided by OPAGAC and Cape Fisheries in a voluntary basis, is a good example of success. Other voluntary agreements are currently being explored by the IATTC staff, while officially recommending the reporting of historic high-resolution buoy data.

The buoy derived abundance index was proven to be useful to improve skipjack assessment in 2022 and its use will be explored for the 2023 yellowfin and bigeye tuna assessments.

Reports/publications/presentations

Presentations:

FAD-05-Pres

FAD-06-03

Reports:

FAD-05-INF-E Tropical tuna biomass indicators from echosounder buoys in the EPO

FAD-06-03 Tropical tuna biomass indicators from echosounder buoys in the EPO

FAD-07-03 Updated biomass indicators from echosounder buoys

SAC-13-07 Interim skipjack assessment

Other products

A series of preliminary buoy-derived abundance indices for tropical tuna species for internal discussion and use in the skipjack interim assessment in 2022, as well as preliminary indices for the 2023 yellowfin and bigeye assessments.

Comments:

Because of the pandemic, the research stay of the main-researcher in La Jolla was postponed to 2023. The research stay was successful and help the IATTC staff better understand the process to derive the buoy index.

A workshop on echo-sounder buoy data is expected to be organized by ISSF in 2023/2024, where the results and methods of this project will be presented and discussed.

PROJECT K.1.a: PC	OSEIDON project progress report
THEME: Sustainab	le fisheries
GOAL: K. Improve	our understanding the socio-economic aspects of sustainable tropical tuna fisheries
-	aborate in socio-economic studies by other organizations
	Assessment Program
Objectives	Build and evaluate an agent-based, adaptive fishing fleet model as an analytic tool
	to support management
Background	POSEIDON is a coupled human-ecological model that combines an agent-based,
	adaptive fishing fleet model with existing fishery models or simple biological data,
	to simulate vessel behavior and fishery outcomes based on policies, market
	influences, and environmental factors.
	POSEIDON provides a powerful platform for policy evaluation and decision
	support, with a strong focus on the spatial and human dimensions of fisheries
	management.
	POSEIDON was originally developed by a multidisciplinary team from the
	University of Oxford, Ocean Conservancy, George Mason University, the University
	of California, Santa Barbara, and Arizona State University, as part of an effort to
	advance innovation in fisheries management.
	The model has been calibrated and validated to the U.S. West Coast groundfish
	fishery. It is now being adapted to explore MSC certification for Indonesia's deep-
	water snapper fishery (in partnership with The Nature Conservancy, Indonesia).
Relevance for	The model will be used to explore timely research questions, including FAD
management	management, understanding the spatial dynamics of the fishery, as well as some
	of the social and economic issues which effect management.
Duration	3 years (end year 2024)
Work plan and	A researcher will be based at the IATTC's office in La Jolla, and will be charged with
status	1) scoping model application and designing a use cases that are supportive of
	IATTC policy evaluation processes, 2) understanding and accessing relevant
	datasets from IATTC, and 3) conducting statistical analyses of data to support
	model development.
	This researcher will work closely with the modeling team based at the University
	of Oxford and Ocean Conservancy to drive model design, calibration and validation
	of the tool and its outputs, as well as evaluation of model results.
External	University of Oxford, Ocean Conservancy
collaborators	
Deliverables	A computer algorithm with which to run simulations to explore management
	options.
	A project report and publications in peer-reviewed journals.

PROJECT K.1.a: POSEIDON project progress report

Updated: May 2023

Progress summary for the reporting period

Following the developing of an initial version of the POSEIDON operating model, the POSEIDON team developed a joint research plan in 2021 to continue developing the simulation tool in support of IATTC priorities. Following that plan, the POSEIDON team has recently completed a series of model development milestones. The POSEIDON model was expanded to include several feature expansions and updates, as follows. To represent a complete picture of the purse seine fishery, the POSEIDON team revised the fleet behavioral model to incorporate dolphin-setting vessels and improving the realism of unassociated sets in the simulation. They also augmented the model with an agestructured population dynamics model for Yellowfin, Bigeye and Skipjack tuna. In consultation with key international FAD researchers, changes were implemented to improve FAD aggregation dynamics. Further, an additional module was added to the model to represent value chain dynamics, such that the model can support evaluation of economic impacts of changes in the fishery. A joint diagnostics plan was developed to outline the standards that the tool must meet to match the IATTC's standard of accuracy and scientific rigor. Thus, a model selection process was performed to identify the best performing model across a set of different FAD dynamic and trip planning algorithms.

The revised model was used to perform a full calibration on 2017 observer and other supporting data. The results were compared to a series of diagnostics, co-developed by IATTC staff and the POSEIDON team, to measure the performance and skill of the model to capture important elements of the fishery including spatial and non-spatial catch, actions, and other trip planning indicators such as trip length.

Overall, the POSEIDON model was able to reproduce catch, effort, and overall trip dynamics with low error. The spatial results were more error prone but overall were able to capture large scale patterns in fishing effort as well as the heterogeneity of actions from class 6 fishing vessels.

The POSEIDON team is currently working to address comments and clarifications requested by IATTC to better understand the elements of the calibration process as well as suggestions made to improve the spatial "fit" of the calibrated model.

Last, the model dynamics and infrastructure are being tailored to the management needs requested by IATTC staff by 1) improving the usability of the model by developing and R interface and 2) refining the spatial model validation process to be more flexible so that IATTC staff can better understand model skill for a range of spatial resolutions.

Challenges and key lessons learnt

The greatest challenge has been identifying a proper set of diagnostics to evaluate the model performance as agent-based models are not typically used in a fisheries management capacity. The co-development of these diagnostics with POSEIDON and IATTC staff was a significant undertaking but resulted in a tangible and novel set of diagnostics to judge the model. We expect these metrics to evolve over time as both teams learn more about the management needs and model capabilities and constraints.

Another challenge was to identify the secondary drivers of the spatial fit in the southern region of the eastern Pacific Ocean.

Reports/publications/presentations

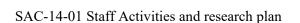
Presentations:

- -EPO POSEIDON model diagnostics. IATTC staff. Jan 2023
- -Development of an Agent-Based Bio-Economic Model for Tropical Tunas (POSEIDON). ICCAT SCRS. 2023

- Benefits of an Agent-Based Bio-Economic Model for the Indian ocean Tropical Tunas. 3rd IOTC Ad Hoc Working Group on Fads. 2023
- Modeling fish aggregating device drift in the Eastern Pacific Ocean using estimated ocean currents. 5^{th} IATTC Ad Hoc Working Group on Fads. 2021
- POSEIDON Model of Eastern Pacific Tropical Tunas can inform management issues. 5th IATTC Ad Hoc Working Group on Fads. 2021
- Exploring FAD Management in the Eastern Pacific Ocean using an Agent-Based Bio-Economic Model: POSEIDON. World Fisheries Congress. 2021

Comments:

Given the positive outcomes of the initial model diagnostics there has been some interest in applying the POSEIDON EPO-tuna model to other tropical tuna fisheries. The POSEIDON team is currently performing a data gap analysis to implement a similar model in the Atlantic Ocean with the goal of developing a joint project with several research institutions.



ECOLOGICAL IMPACTS OF FISHERIES: ASSESSMENT AND MITIGATION

PROJECT L.1.a: De	evelop habitat models for bycatch species caught in the EPO to support ecological		
risk assessments	(ERAs)		
THEME: Ecological impacts of fisheries: assessment and mitigation			
	GOAL: L. Evaluating ecological impacts		
	elop analytical tools to identify and prioritize species at risk for data collection,		
research and man	· ·		
	ystem and Bycatch Program		
Objectives	To use presence-only catch data to develop habitat models for key bycatch species caught in EPO tuna fisheries to facilitate mapping of their geographic range.		
	To make distribution maps available in a format suitable for use as base maps for		
Background	ecological risk assessment models (e.g., PSA, EASI-Fish) Many bycatch species caught in EPO tuna fisheries lack sufficient biological and		
Background	catch data to undertake traditional stock assessment to determine their		
	vulnerability to fishing.		
	Data-limited Ecological Risk Assessment (ERA) methods are now increasingly used		
	to determine the most vulnerable species to fishing, which have a strong reliance		
	on estimating impacts using the overlap of fishing effort with a species' distribution.		
	Given the success of using the EASI-Fish approach for assessing the vulnerability of data-poor bycatch species in the EPO (e.g. sharks, devil rays, leatherback turtles),		
	further development of SDMs for other species is required.		
Relevance for	Developing habitat models for bycatch species will improve the fishing mortality		
management	estimates using ERAs, from which their status can be determined and guide		
	managers.		
Duration	24 months		
Work plan and	Jun-Dec 18: model development		
status	Jan-Feb 19: apply habitat model to bycatch species to be included in ERAs		
	Mar-April 19: Finalize habitat maps for bycatch species		
	May 19: present final model and assessment results at SAC-10.		
	Jun 21-Sept 22: use Pacific-wide datasets to explore the use of a range of		
	alternative SDMs in isolation or as ensembles for shark species caught in EPO		
	pelagic fisheries		
External	CPCs, SPC		
collaborators			
Deliverables	Presentations at SAC-10, SAC-13 and at WCPFC, if required.		
	Procedure, if successful, to be used annually within ERA models to assess the		
	vulnerability of bycatch species in the EPO.		

PROJECT L.1.a: Develop habitat models for bycatch species caught in the EPO to support ecological risk assessments (ERAs)

Updated: May 2023

Progress summary for the reporting period

Initial models were developed using Integrated Nested Laplace Approximation (INLA) and Generalized Additive Models (GAMs) for one species of mobulid, and the leatherback turtle, which formed the basis of EASI-Fish assessments for these species.

Subsequent explorations of SDMs were undertaken in 2021-2022 for 32 shark species caught in the EPO, in collaboration with SPC staff.

In 2022, IATTC staff collaborated with SPC staff and combined all available Pacific-wide datasets to develop SDMs from an ensemble of four models for 32 shark species caught in EPO pelagic fisheries. The SDMs were then used in a vulnerability assessment for sharks in the EPO using the EASI-Fish approach.

Challenges and key lessons learnt

Even highly sophisticated models in data-rich settings can predict habitat poorly, depending on the environmental data used for the prediction.

It is likely that many more presence points occur within the EEZ of coastal nations in the EPO, however, obtaining high resolution data from domestic fisheries is a major challenge. Although the collaboration with SPC utilized data from across the entire Pacific, the SDMs predicted relatively low probability of occurrence for several very common species in the EPO. This was thought to be due to relative differences in relationships between presence and some environmental variables across a vast environmental gradient of the Pacific Ocean. It was found that predicting presence at the RFMO scale produced significantly more realistic distribution maps and that a ensemble approach to SDMs may be required in future for large scale SDMs, such as the basin scale. Because of potential differences in methods, SPC-IATTC are currently considering putting together a working group to discuss best practices in SDMs for tunas, sharks and other prioritized species.

Reports/publications/presentations

Five manuscripts that use the habitat models have been published in scientific journals or given as IATTC presentations:

Griffiths, S.P., Lezama-Ochoa, N., 2021. A 40-year chronology of spinetail devil ray (*Mobula mobular*) vulnerability to eastern Pacific tuna fisheries and options for future conservation and management. *Aquatic Conservation: Marine and Freshwater Ecosystems* 31, 2910–2925. Griffiths, S.P., Lezama-Ochoa, N., Román, M.H., 2019. Moving towards quantitative ecological risk assessment for data-limited tuna fishery bycatch: application of "EASI-Fish" to the spinetail devil ray (*Mobula mobular*) in the eastern Pacific Ocean. *9th Meeting of the IATTC Working Group on Bycatch, 11 May 2019, San Diego, California, USA. Document BYC-09-01*.

Griffiths, S.P., Kesner-Reyes, K., Garilao, C., Duffy, L.M., Román, M.H., 2019. Ecological Assessment of the Sustainable Impacts of Fisheries (EASI-Fish): a flexible vulnerability assessment approach to quantify the cumulative impacts of fishing in data-limited settings. *Marine Ecology Progress Series* 625, 89-113.

Griffiths, S.P., Wallace, B., Swimmer, Y., Alfaro-Shigueto, J., Mangel, J.C., Oliveros-Ramos, R., 2020. Vulnerability status and efficacy of potential conservation measures for the east Pacific leatherback turtle (*Dermochelys coriacea*) stock using the EASI-Fish approach. *10th Meeting of the IATTC Working Group on Bycatch, 10 September 2020, La Jolla, California, USA. Document BYC-10-01*. Griffiths, S.P., Fuller, L.M., Potts, J., Nicol, S., 2022. Vulnerability assessment of sharks caught in eastern Pacific Ocean pelagic fisheries using the EASI-Fish approach. *13th Meeting of the Scientific Advisory Committee of the IATTC, 16-20 May 2022, La Jolla, California, USA. Document SAC-13-11, 80*.

Comments:			
_			



PROJECT L.2.b: Vu	ulnerability assessment of elasmobranch bycatch in EPO tuna fisheries using the EASI-		
Fish approach			
THEME: Ecological impacts of fisheries: assessment and mitigation			
GOAL: L. Evaluatir	ng ecological impacts		
TARGET: L.2. Deve	elop analytical tools to identify and prioritize species at risk for data collection,		
research and man	agement		
EXECUTION : Ecos	ystem and Bycatch Program		
Objectives	To use the EASI-Fish ERA approach to assess the vulnerability status of elasmobranch		
	species caught as bycatch in EPO fisheries		
	To identify vulnerable species using traditional biological reference points		
Background	IATTC is committed, through the Antigua Convention, to ensure the long-term		
	sustainability of all non-target species impacted by EPO tuna fisheries.		
	Elasmobranchs have been identified in previous qualitative ERAs to be among the		
	most vulnerable species to tuna fishery impacts in the EPO. However, these species		
	lack sufficient biological and catch data for stock assessment, so data-limited		
	approaches are required to assess vulnerability.		
	In 2019, the IATTC developed EASI-Fish (Ecological Assessment for the Sustainable		
	Impacts of Fisheries) to quantitatively assess vulnerability using traditional biological		
	reference points used in fisheries stock assessment (e.g. F _{MSY} , SPR _{20%}).		
Relevance for	The EASI-Fish assessment will transparently identify vulnerable elasmobranch species		
management	in the EPO (and across the Pacific where applicable). Vulnerable species can then be		
	subjected to further assessment where managers can be advised on the efficacy of		
	potential conservation and management measures that may be implemented to		
	reduce vulnerability to sustainable levels.		
Duration	12 months		
Work plan and	Nov 2021-Jan 2022: in collaboration with SPC, develop Pacific-wide species		
status	distribution models for 32 species of sharks.		
	Sep-Apr 22: complete EASI-Fish assessment and identify vulnerable species		
	May 22: present assessment results at SAC-13.		
External	CPCs, SPC.		
collaborators			
Deliverables	Paper and oral presentation at SAC-13 (SAC-13-11)		
	Scientific journal publication		

PROJECT L.2.b: Vulnerability assessment of elasmobranch bycatch in EPO tuna fisheries using the EASI-Fish approach

Updated: May 2023

Progress summary for the reporting period

July-Sept 2021: Collated available effort and shark interaction data for 8 fisheries in the EPO from IATTC databases and publicly available publications

Sept 2021-Mar 2022: Collated available biological information for 32 shark bycatch species with supporting references and entered into the IATTC ecosystems database.

Nov 2021-Jan 2022: Developed species distribution models for 32 shark bycatch species using Maxent. Jan-Feb 2022: Improved SDMs for 32 species by beginning a collaboration with SPC, who assisted in developing SDMs using an ensemble approach from 4 SDM algorithms using all data from the Pacific Ocean

Feb-April 2022: Completed testing, diagnostics checks, and produced final results of EASI-Fish models for 32 shark species.

March-Apr 2022: Completed final report and delivered oral presentation for SAC 13 (Document SAC-13-11).

Challenges and key lessons learnt

Very little catch, biological and ecological information exists for most shark bycatch species resulting in the use of several approaches to estimate required model parameters

The IATTC database contains a large number of records where taxa are identified only to high taxonomic levels, potentially missing important presence locations that are critical for the development of SDMs, especially for rarer species.

Presence predictions can vary greatly depending on 1) the SDM approach used, and 2) the method used to determine probability of presence threshold values. Further research on aspects of SDMs required in this new research area.

The EASI-Fish assessment identified 20 shark species as "most-vulnerable".

Feedback from SAC 13 was very positive but comments from the Members indicated that future assessments should consider fine-scale management measures, such as those implemented within EEZs. Unfortunately, the effort data required to capture these fine-scale spatio-temporal management measures is lacking for the majority of countries and so it was agreed that increased efforts should be made to establish ongoing monitoring programs in the region.

Reports/publications/presentations

Griffiths, S.P., Fuller, L., Potts, J., Nicol, S., 2022. Vulnerability assessment of sharks caught in eastern Pacific Ocean tuna fisheries using the EASI-Fish approach. 13th Meeting of the Scientific Advisory Committee of the IATTC, 15-20 May 2022, La Jolla, California, USA. Document SAC-13-11.

Comments:

_

PROJECT L.2.c: Assessing the efficacy of potential management options on highly vulnerable shark			
species in the EPC			
	I impacts of fisheries: assessment and mitigation		
	GOAL: L. Evaluating ecological impacts		
	elop analytical tools to identify and prioritize species at risk for data collection,		
research and man			
	ystem and Bycatch Program		
Objectives	To use the EASI-Fish ERA approach to assess the efficacy of potential conservation		
	and management measures for reducing fishing impacts on shark species identified		
	in project L.2.b as being highly vulnerable in the EPO		
Background	IATTC is committed, through the Antigua Convention, to ensure the long-term		
	sustainability of all non-target species impacted by EPO tuna fisheries.		
	IATTC Project L.2.b used the EASI-Fish (Ecological Assessment for the Sustainable		
	Impacts of Fisheries) approach to identify the most vulnerable elasmobranch species		
	caught as bycatch in EPO tuna fisheries.		
	EASI-Fish has been used by the IATTC as an alternative approach to traditional		
	population models to assess the efficacy of management measures on data-limited		
	bycatch species including the critically endangered leatherback turtle and the		
	spinetail devil ray.		
	The staff has been tasked to conduct conventional stock assessments for priority		
	shark species, but the quality of the available fishery data remains prohibitive for this		
	purpose (see section 4 on shark workplan). As an interim data-limited alternative to		
	conventional stock assessments, EASI-Fish will be used to assess shark species		
	identified as being highly vulnerable.		
Relevance for	EASI-Fish assessments can transparently identify vulnerable elasmobranch species in		
management	the EPO. However, vulnerability may be reduced differently for each species.		
	Therefore, by undertaking separate EASI-Fish assessments for each vulnerable		
	species, management measures that may be most efficient and cost-effective may be		
	identified for each species, and for all species in concert. This will ultimately simplify		
	the development of fewer management measures (if required) and minimize the		
	losses of target species catch as a result.		
Duration	12 months		
Work plan and	Jun-Dec 22: develop species-specific EASI-Fish assessments for the most vulnerable		
status	species identified and pose potential management strategies to reduce vulnerability		
	Jan-Apr 23: Finalize EASI-Fish assessments		
	May 23: present final species-specific EASI-Fish assessment results at SAC-14.		
External	CPCs, SPC.		
collaborators	3. 33) 3. 3.		
Deliverables	Paper and oral presentation at SAC-14		
Deliverables	Scientific journal publication		
	Scientific journal publication		

PROJECT L.2.c: Assessing the efficacy of potential management options on highly vulnerable shark species in the EPO

Updated: May 2023

Progress summary for the reporting period

Apr 2022: Initial EASI-Fish assessment completed for 32 shark species caught in EPO tuna fisheries (Document SAC-13-13)

Apr-May 2022: 20 species identified from EASI-Fish as "most vulnerable" and require further consideration and/or more detailed assessment.

May 2022: SAC to determine which (and how many) species are the highest priority to include in this project.

Aug 2022: The IATTC Scientific Coordinator gained support from the Members to use EASI-Fish to undertake a vulnerability assessment for silky and hammerhead sharks, which were the most vulnerable shark species identified in project L.2.b. Coincidentally, these species were scheduled for conventional stock assessment under Resolution C-16-05, but insufficient catch and effort data thwarted efforts to undertake these assessments.

Oct 2022-Mar 2023: IATTC staff reviewed and analyzed existing and newly acquired catch and effort data from the ABNJ project to use in the EASI-Fish assessments.

Mar-Apr 2023: EASI-Fish models run for four species (silky and hammerhead sharks) and a range of hypothetical management measures simulated.

Apr 2023: Final report submitted to SAC 14 (SAC-14-12).

Challenges and key lessons learnt

The challenges and key lessons learned primarily related to the lack of data for the majority of species and fisheries included in the assessment. Even rudimentary morphometric relationships (e.g. lengthweight) and basic biological parameters (e.g. length at first maturity) we lacking for the EPO region (and often across the entire Pacific Ocean) for many species, even those commonly caught commercially, such as thresher sharks. As a result, information for several species was derived from different ocean basins, and in the cases of some small requiem and hammerhead sharks, from other species. Although high quality spatially-explicit fishing effort data were available for the purse-seine fleet of large vessels (I.e. Class 6), data were only available at low resolution for the important industrial longline fleet, or completely lacking for some artisanal gillnet and longline fleets. This severely compromised the estimates of overlap between these fisheries and the assessed species, and in most cases results in an underestimate of fishery impact. The key lesson arising from the work is that basic biological information on sharks, and fishing effort and catch information is severely lacking in the EPO. Recommendations from the work included regional studies on the basic biology of shark species in the EPO, and improved monitoring of catch and effort in commercial (purse seine Class 1-5 and industrial longline) and artisanal fleets. The impact of the artisanal fisheries should not be ignored and so concerted efforts are required to better understand the extend of catches for nearterm EASI-Fish assessments and also longer term conventional stock assessments. This required work expands significant spatial and temporal scales and is therefore costly to undertake, so close collaboration and coordination with coastal CPCs was recommended.

Reports/publications/presentations

SAC-14-12 Vulnerability status for silky and hammerheads in the EPO: EASI-fish assessment

Comments:

SAC-14-01 Staff Activities and research plan

PROJECT L.2.d: Pa	cific-wide vulnerability assessment of pelagic shark species caught as bycatch in tuna
	l impacts of fisheries: assessment and mitigation
_	ng ecological impacts
	elop analytical tools to identify and prioritize species at risk for data collection,
research and man	
EXECUTION : Ecosy	ystem and Bycatch Program
Objectives	In collaboration with SPC, use the EASI-Fish ERA approach to undertake a Pacific-wide vulnerability assessment of shark species caught as bycatch in tuna fisheries managed by the IATTC and WCPFC
D. J J	To identify the most vulnerable species using traditional biological reference points
Background	In 2021, SPC developed species distribution models for all shark bycatch species caught in WCPFC tuna fisheries with the intent to undertake a vulnerability assessment using the EASI-Fish approach.
	Many of the species examined by SPC have a Pacific-wide distribution and therefore cross the jurisdictional boundary between the IATTC and WCPFC.
	In 2022, SPC will conduct the first shark assessment using EASI-Fish. Therefore, in
	order to better model the true extent of fishery impacts on cross jurisdictional stocks, the SPC and IATTC staff will collaborate in the assessment.
Deleveres for	
Relevance for management	established biological reference points, thus minimizing the chances of incurring false positives that may require improper and costly management actions to be taken. Many ERAs have previously been undertaken on individual fisheries or jurisdictions, thus underestimating true fishery impacts on shared stocks. By undertaking a Pacific-wide EASI-Fish assessment for shared stocks both the IATTC and WCPFC will better understand the true extent of fishery impacts on assessed stocks, and be able to identify species of high vulnerability in order to subject to further assessment or management as required.
Duration	12 months
Work plan and	Sep 2021-June 2022: complete Pacific-wide EASI-Fish assessment in collaboration
status	with SPC and identify vulnerable species.
	Aug 2022: present assessment results at WCPFC SC in 2022.
	May 2023: present assessment results at SAC-14 in 2023, if required.
External	SPC
collaborators	
Deliverables	Paper and oral presentation at SAC-14 and WCPFC SC, if required. A scientific journal publication.
<u> </u>	

PROJECT L.2.d: Pacific-wide vulnerability assessment of pelagic shark species caught as bycatch in tuna fisheries

Updated: May 2023

Progress summary for the reporting period

July-Sept 2021: Collated available effort and shark interaction data for 8 fisheries in the EPO from IATTC databases, 5 fisheries in the WCPO from SPC databases, and publicly available publications Sept 2021-Mar 2022: Collated available biological information for ~50 shark bycatch species shared with the WCPO area from IATTC and SPC databases.

Jan-Feb 2022: SPC developed SDMs for ~50 species using an ensemble approach from 4 SDM algorithms using all data from the Pacific Ocean.

June 2022: Species to be selected for assessment in EASI-Fish with consultation with IATTC and WCPFC stakeholders.

Aug 2022: Discussions between SPC and IATTC staff revealed a technical issue in SDM development that posed a problem for undertaking a Pacific-wide assessment for shark species. The issue pertains to habitat preferences being modelled for the entire Pacific, but relative regional differences in the relationship strength between presence and environmental variables resulted in the EPO probability of occurrence being underestimated for several species. Staff are currently discussing how to resolve this issue by potentially creating an ensemble of subregions to develop a basin-wide SDM. Similarly, SPC-IATTC are in conversations to put together a working group on best practices for SDMs.

	Challeng	ges and	kev	lessons	learnt
--	----------	---------	-----	---------	--------

Comments:

_

PROJECT L.2.e: Vu	Ilnerability assessment and efficacy of potential conservation measures for the east			
Pacific leatherbac	Pacific leatherback turtle stock			
THEME: Ecologica	l impacts of fisheries: assessment and mitigation			
GOAL: L. Evaluatir	ng ecological impacts			
TARGET: L.2. Deve	elop analytical tools to identify and prioritize species at risk for data collection,			
research and man	agement			
EXECUTION : Ecos	ystem and Bycatch Program			
Objectives	To use the EASI-Fish ERA approach to assess vulnerability status and the efficacy of			
	conservation and management measures prescribed under IATTC Resolution C-19-04			
	for reducing fishing impacts on the East Pacific stock of leatherback turtle			
	(Dermochelys coriacea).			
Background	IATTC is committed, through the Antigua Convention, to ensure the long-term			
	sustainability of all non-target species impacted by EPO tuna fisheries.			
	On 1 January 2021 a revised resolution on sea turtles (C-19-04) entered into force			
	that requires EPO tuna fisheries to implement various measures designed to reduce			
	the bycatch of sea turtles, in particular the use of circle hooks and finfish baits in			
	shallow longline sets.			
	EASI-Fish has been used by the IATTC as an alternative approach to traditional			
	population models to assess the efficacy of management measures on data-limited			
	bycatch species, including the critically endangered spinetail devil ray.			
	In collaboration with the Inter-American Convention on the Protection and			
	Conservation of Sea Turtles (IAC) and EPO stakeholders, the staff developed a			
	preliminary EASI-Fish assessment for 2018. The project was extended to improve on			
	this model through the development of a dedicated species distribution model and			
	an update of the fishing effort by coastal artisanal fisheries.			
Relevance for	EASI-Fish can rapidly and cost-effectively quantify the cumulative impacts of multiple			
management	data-limited fisheries on species under proposed management measures—either			
	individually or in combinations—under IATTC Resolution C-19-04 to determine their			
	potential efficacy of reducing the vulnerability of the EP leatherback turtle stock to			
	becoming unsustainable in the long-term. This will ultimately simplify the choice of			
Duration	management measures required to meet conservation and fisheries objectives.			
Duration	12 months			
Work plan and	Jun-Sept 21: Collaborate with stakeholders to collate available fishing effort and			
status	leatherback presence data in the EPO. Sept 21-Jan 22: Develop a new approach to use presence and absence records to			
	produce a dedicated species distribution model (SDM) for the East Pacific			
	leatherback turtle stock.			
	Jan 22-Apr 22: Populate EASI-Fish model with biological and fisheries data and run 70			
	hypothetical scenarios			
	May 22: Presented final EASI-Fish assessment results and the special distribution			
	model to the Bycatch Working Group (BYC-11).			
External	IAC, CPCs			
collaborators	,			
Deliverables	Papers and oral presentations for BYC-11			
	Scientific journal publications			
	Scientific Journal publications			

PROJECT L.2.e: Vulnerability assessment and efficacy of potential conservation measures for the east Pacific leatherback turtle stock

Updated: May 2023

Progress summary for the reporting period

Jun-Sept 21: Collaborated with IAC, CPCs and stakeholders to collate available fishing effort and leatherback occurrence data in the EPO.

Sept 21-Jan 22: Developed a new machine-learning approach to use presence and absence records and a series of environmental variables to produce a dedicated species distribution model (SDM) for the East Pacific leatherback turtle stock.

Jan 22-Apr 22: Populated EASI-Fish model with biological and fisheries data and ran 70 hypothetical scenarios

Apr 22: Prepared EASI-Fish assessment and SDM results to present at BYC-11.

May 22: Presented EASI-Fish assessment and SDM results at BYC-11.

June 22: Presented EASI-Fish assessment to the IAC COP10 via video.

Both technical documents presented at BYC-11 were processed and submitted, as a joint submission, to a peer-reviewed journal.

Challenges and key lessons learnt

The machine learning algorithm used to generate the SDM and predictions for the EP leatherback turtle is capable of depicting hotspots of species habitat suitability and describe the species environmental preferences.

The estimated fishing mortality, and hence vulnerability status, is strongly influenced by predictions from an SDM and also the threshold value used to define cells where the species is predicted to be present. Although the new SDM was greatly improved, further exploration of how to best determine threshold values is desirable.

The complex life history of leatherback turtles presented new technical challenges for the EASI-Fish model that is constructed using a single annual timestep. Further model development is required to better represent spatial heterogeneity in fishing impacts and the potential impacts of spatial closures. For example, different size classes of animals are present in different regions during the breeding season, so a 2-stage model is desirable to characterize this aspect.

International highly collaborative projects can be successful to develop studies on data-limited species that require a significant amount of data and explore and assess the potential effect of different conservation and management measures, both individually or collectively.

Reports/publications/presentations

BYC-11-01 – A machine learning SDM for the EP leatherback turtle

BYC-11-02 – An EASI-Fish assessment of the EP leatherback turtle and effectiveness of measures in Res. C-19-04

Lopez J, Griffiths SP, Wallace B, Caceres V, Bustos LC, Cocas L, Vega R, Zárate P, Clavijo L, Cari I, Rodriguez-Baron JM, Carvajal JM, Piedra R, Andraka S, Rendón L, Herrera M, Suárez J, Santana H, Abrego M, Veelenturf C, Quiñones J, Perez M, Alfaro J, Mangel J, de Paz N (In Review) A machine learning species distribution model for the critically endangered east Pacific leatherback turtle (*Dermochelys coriacea*). Endangered Species Research.

Griffiths SP, Wallace B, Cáceres V, Rodríguez LH, Lopez J, Abrego M, Alfaro-Shigueto J, Andraka S, Brito MJ, Bustos LC, Cari I, Carvajal JM, Clavijo L, Cocas L, Paz Nd, Herrera M, Lauritsen AM, Mangel JC, Perez M, Piedra R, Dávila JAQ, Rendón L, Rguez-Baron JM, Santana H, Stacy B, Suárez J, Swimmer Y, Veelenturf C, Vega R, Zárate P (In Review) Vulnerability status and efficacy of potential conservation measures to reduce bycatch of the critically endangered East Pacific leatherback turtle (*Dermochelys coriacea*). Endangered Species Research.

Comments:



	valuate the effect of the depth of non-entangling FADs on catches of tunas and		
bycatches of other species in the purse-seine fishery THEME: Ecological impacts of fisheries: assessment and mitigation			
_	ng ecological impacts		
_	estigate gear technology to reduce bycatch and bycatch mortality		
	nistory and Behavior		
Objectives	Evaluate the performance of shallow non-entangling versus normal depth FADs in		
0.0,000.000	the EPO purse-seine fishery, with an emphasis on the tuna and non-tuna species		
	catch composition; seeking a practical solution to reduce fishing mortality on small		
	undesirable sizes of bigeye		
Background	The fishing mortality of small bigeye caught in sets on FADs should be reduced, to		
	increase the maximum sustainable yield from the bigeye fisheries in the EPO		
	Bigeye tuna associated with FADs in the EPO exhibit deeper depth distributions than		
	skipjack or yellowfin tunas		
	The presence of bigeye in the EPO purse seine catch was reported to be more likely		
	with deeper floating objects		
Relevance for	A potential solution for reducing fishing mortality on small undesirable sizes of		
management	bigeye and/or reducing fishing mortality on bycatch species associated with FADs,		
	including sharks and turtles		
Duration	2015-2018		
Work plan and	2015-2017: ISSF arranged for experiments to be undertaken at sea in collaboration		
status	with NIRSA, a seafood company located in Posorja, Ecuador, with a fleet of 11 purse-		
	seine tuna vessels.		
	The first experiment began in June-July 2015 with deployments of 50 shallow and 50		
	normal depth FADs and concluded on 31 October 2016. The second experiment		
	began in March-May 2017 with deployments of 100 shallow and 100 normal depth		
	FADs and concluded on 31 December 2017.		
	2018: The catch data collected by observers aboard NIRSA vessels from sets on the		
	experimental FADs from the two experiments is being examined to confirm FAD		
	types 2018: A statistical evaluation of the performance of the shallow non-entangling		
	versus normal depth FADs, including the tuna and non-tuna species catch		
	compositions, will be conducted		
External	ISSF, NIRSA		
collaborators			
Deliverables	Relevant information on performance of shallow non-entangling FADs versus normal		
	FADs based on field experiments		
	Full resolution FAD data was provided to the data team working on the POSEIDON		
	model project		
	Manuscript for peer review and publication in a scientific journal		

PROJECT M.1.a: Evaluate the effect of the depth of non-entangling FADs on catches of tunas and bycatches of other species in the purse-seine fishery

Updated: June 2019

Progress summary for the reporting period

Analyses of the catch-per-set data for tunas and non-tuna species, coupled with corresponding effort and environmental data, were completed.

Manuscript in final stages of preparation for submission to a peer-reviewed scientific journal in 2019'. Analyses complete and manuscript accepted for publication.

Challenges and key lessons learnt

There is no significant difference in the catch by tuna species, or the catch of total tunas between shallow (5m depth) non-entangling dFADs and a traditional dFAD design (40m depth) in the EPO

Drift speeds between shallow (5m depth) non-entangling dFADs and a traditional dFAD design (40m depth) were not significantly different.

Satellite buoy echo-sounder data was compared to total tuna catch to evaluate whether echo-sounder biomass estimates were accurate. Results from the evaluation of 67 sets indicated that there is no correlation between biomass reported under the buoy and what the vessel captured. Eighty-five percent of the buoy estimates over estimated biomass by a considerable margin.

Reports/publications/presentations

Schaefer, K.M., Fuller, D.W. and Chaloupka, M., 2021. Performance evaluation of a shallow prototype versus a standard depth traditional design drifting fish-aggregating device in the equatorial eastern Pacific tuna purse-seine fishery. *Fisheries Research*, *233*, p.105763.

Comments:

_

PROJECT M.1.b:	Test sorting grids		
	THEME: Ecological impacts of fisheries: assessment and mitigation		
_	ating ecological impacts		
_	vestigate gear technology to reduce bycatch and bycatch mortality		
EXECUTION : Eco	system and Bycatch Program		
Objectives	Reduce bycatches of small fishes (tunas and others) in purse-seine sets.		
Background	Small individuals of any species (target or non-target) of no market value should be		
	released to reduce the impacts of fishing operations and improve the sustainability of		
	the fishery.		
	Many seiners have sorting grids, different types of panels to allow the escape of fish of		
	a size determined by the dimensions of the grid used, but their use has not been well		
	documented because captains can lift them out of the water, and they do so not to		
	lose any potential catches.		
	Previous experiments have quantified unwanted species passing through the grid. It is		
	necessary to test their survival after escaping, since they may have been injured while		
	going through the grid.		
	Experiments to verify survival should follow the tests of the grid to release unwanted		
	individuals.		
Relevance for	Reduce the impacts of fishing and improve the sustainability of the fishery		
management			
Work plan and	Convene a workshop with fishing captains and gear experts to decide on the standard		
status	design for all tests, using previous experience from the region.		
	Build the design in 2 seiners, with a commitment to cooperate by leaving the grid fully underwater in all sets.		
	Monitor with a camera the utilization of the grid in all sets.		
	Deploy a speedboat with a researcher to film escape through the grid.		
	This initial pilot program will attempt to measure the quantity and characteristics of		
	escaped fish, not their survival		
	Evaluate the significance of the releases, assuming survival.		
	If significant, design a project to measure survival in a floating pen.		
	Discuss with captains ways to improve their operation if needed.		
Duration	18 months		
External			
collaborators			
Deliverables	May 2019: progress report for SAC-10		

PROJECT M.1.b: Test sorting grids Updated: May 2019 Progress summary for the reporting period See WSSG-01 Meeting Report

PROJECT M.1.c.	Acoustic discrimination to avoid purse seine catches of undersized yellowfin tuna
THEME: Ecological impacts of fisheries: assessment and mitigation	
GOAL: M. Mitigating ecological impacts	
TARGET: M.1. Investigate gear technology to reduce bycatch and bycatch mortality	
EXECUTION : Bio	
Objectives	Reduce bycatches of small yellowfin in purse-seine sets.
Background	The International Seafood Sustainability Foundation (ISSF) has been supporting investigations of acoustic methods for discrimination among tuna species caught in purse-seine sets Acoustic technologies could provide the ability to discriminate and avoid undersized
	yellowfin tuna by the purse-seine fishery to reduce the impacts of fishing operations and improve the sustainability of the fishery.
	To discriminate yellowfin from skipjack and bigeye, it is necessary to know the acoustic properties of yellowfin, in particular, the target strength (TS) and TS-fish length relationship.
	Acoustic studies will be conducted on juvenile yellowfin (1-yr-old) held in a previously deployed sea cage at the Achotines Laboratory
	The fundamental acoustic information obtained for yellowfin will then be compared
	to information previously obtained for skipjack and bigeye, hopefully enabling
	fishers to discriminate species before fishing
Relevance for	Reduce the impacts of fishing and improve the sustainability of the fishery
management	
Work plan and	Early 2020 purchase materials used to anchor and deploy sea cage
status	January-April 2022 install sea cage and collect juvenile yellowfin in waters adjacent to the Achotines Laboratory
	June 2021-April 2022 staging of ISSF acoustic equipment at Achotines Laboratory
	May-June 2022 acoustic trial was completed at Achotines Laboratory
	Late 2022 draft report of study results completed by ISSF researchers:
	Boyra, Guillermo, Bea Sobradillo, Udane Martinez, Iker Urtisberea, Jon Uranga, and
	Gala Moreno. Target strength of yellowfin tuna.
	Late 2022 workshop organized to present the results and discuss them with
D	scientists and buoy manufacturers
Duration	36 months
External collaborators	International Seafood Sustainability Foundation (ISSF) researchers Drs. Gala Moreno and Guillermo Boyra
Deliverables	Study report developed by ISSF researchers and workshop organized by ISSF
Deliverables	Publication of results by ISSF researchers in peer-reviewed journal – in preparation
	- Tubilication of results by issi researchers in peer-reviewed journal – in preparation

PROJECT M.1.d.	Developing and testing bycatch release devices in tuna purse seiners	
THEME: Ecologic	THEME: Ecological impacts of fisheries: assessment and mitigation	
GOAL: M. Mitiga	ting ecological impacts	
TARGET: M.1. In	vestigate gear technology to reduce bycatch and bycatch mortality	
EXECUTION : Eco	system and Bycatch Program	
Objectives	Develop and test bycatch release devices in tuna purse seiners to improve post	
	release survival, handling and release of sensitive key bycatch species, with particular	
	emphasis on sharks	
Background	Bycatch of Endangered, Threatened and Protected (ETP) species, especially	
	elasmobranchs, are a concern in tropical tuna purse seine fisheries	
	While the IATTC has resolutions promoting the application of best bycatch handling	
	and releasing practices (e.g., for mobulids, sharks, turtles), there is a lack of clear	
	guidelines for the fleet, and current release methods are quite rudimentary, often	
	involving manual handling or basic self-made tools	
	As part of fisheries improvement projects, several fishing organizations have	
	implemented voluntary programs to improve bycatch handling and releasing	
	practices.	
	Associating and collaborating with experienced research institutions and fishing	
	organizations would help explore, discuss and progress towards a reduction of	
	bycatch mortality through the promotion of new tools that facilitate best handling	
Relevance for	and releasing practices	
management	Contributes to increase crew safety and survival of key sensitive bycatch species accidentally caught in tuna purse seiners	
Work plan and	Coordinate the testing of a number of novel technological devices to release bycatch	
status	species in large tuna purse seiners	
Status	These specific devices will be designed to achieve more efficient releases (e.g. faster,	
	less handling stress, safer for the crew)	
	The benefits of these devices will be assessed in terms of species survival using	
	satellite tags and other biological indicators (e.g. lactate levels, vitality indicators, etc.)	
	Collect device utilization data through IATTC observers and scientific cruises with	
	embarkment of AZTI/IATTC/ISSF scientists	
	Use results of the project to inform conversations during skippers' workshops	
	Promote the utilization of the most efficient devices and methods in the region and,	
	as appropriate, help shape recommendations	
Duration	24 months	
External	AZTI Foundation, the International Seafood Sustainability Foundation (ISSF) and	
collaborators	OPAGAC	
Deliverables	A report showing results from novel alternative bycatch release devices tested at sea	
	in large tuna purse seiners	
	Dissemination material, including documents and presentations for the IATTC	
	Bycatch Working Group, the SAC and the tuna conference.	

PROJECT M.1.d. Developing and testing bycatch release devices in tuna purse seiners

Updated: May 2023

Progress summary for the reporting period

Jun-Sept 21: Discuss, decide, and build specific tools for large purse-seine vessels.

Sept 21-Jan 22: Develop data collection forms and protocols as well as discuss and agree the sampling design.

Jan 22-Apr 22: Finalize dedicated data collection forms and instructions and coordinate logistics for the first scientific cruise with a researcher from AZTI and an IATTC observer.

Apr 22: The first scientific cruise had to be postponed at the last minute due to issues related to COVID-19.

May 22: the first scientific cruise happened where 16 silky sharks were tagged.

Jun-Dec 22: information on shark handling and releasing practices was collected on two more trips.

May 23: a second scientific cruise has been organized to tag sharks and take blood samples to better understand the effect of stress in survivorship of the species.

A third scientific cruise is expected in 2023 and project-specific observer-only data collection will also happen in additional trips.

Challenges and key lessons learnt

Some technological devices seem promising to improve both fishing crews' safety and sharks post-release survival.

New cutting-edge promising technologies (i.e., suction discs) are currently being explored as a potential technology to be used in purse seiners.

Blood samples are needed to better understand the effect of stress on post-release survival of the species and develop size and fishing-operation-specific survival curves.

Reports/publications/presentations

A <u>presentation</u> at the BYC-10 meeting.

A presentation at the EBWG-01 meeting.

Comments:

-

PROJECT M.2.b: E	PROJECT M.2.b: Evaluate best handling practices for maximizing post-release survival of silky sharks	
	es, and identification of silky shark pupping areas for bycatch mitigation	
THEME: Ecological impacts of fisheries: assessment and mitigation		
GOAL: M. Mitigating ecological impacts		
TARGET: M.2. Develop best practices for release of bycatch species		
EXECUTION: Life-l	history and Behavior Group	
Objectives	Estimate post-release survival of silky sharks captured by Mexican longline vessels in the eastern tropical Pacific, utilizing a best handling practice, and define	
	boundaries encompassing the probable distribution silky shark pupping areas in the EPO	
Background	Apparent severe decline in the population of silky sharks in the EPO, based on trends in standardized catch-per-unit-of-effort indices	
	Domestic longline fleets from Latin America conduct multi-species fisheries including retaining silky sharks	
	Defining the probable distribution of silky shark pupping areas would be useful for	
	better understanding population structure and for consideration of conservation measures including spatiotemporal closures	
Relevance for	Resolution C-16-06 on conservation measures for silky sharks stipulates to	
management	improve handling practices for live sharks to maximize post-release survival, and	
	identification of pupping areas of the silky shark	
Duration	2018-2020	
Work plan and	2018-2019: 69 silky sharks will be tagged with archival tags on Mexican longline	
status	vessels, using best handling practices	
	2019-2020: The data obtained will be analyzed for post-release survival and	
	movements during 2019 and 2020.	
	2019-2020: Exploratory analyses of silky shark size at capture data, compiled from	
	various fisheries in the EPO, will be conducted to determine the areas and times where silky shark pupping most likely occurs	
External	INAPESCA, Mexico	
collaborators	INALESCA, MICKICO	
Deliverables	Silky shark post-release survival rate captured by Mexican longline vessels, using	
Deliverables	best handling practices	
	Probable distribution of silky shark pupping areas	

PROJECT M.2.b: Evaluate best handling practices for maximizing post-release survival of silky sharks in longline fisheries, and identification of silky shark pupping areas for bycatch mitigation

Updated: February 2022

Progress summary for the reporting period

57 silky sharks were tagged with archival tags on Mexican longline vessels, using best handling practices

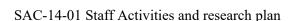
The satellite data sets obtained have been compiled

A table of metadata has been compiled, including release and pop-up dates and locations for all tags reporting to date, along with the fate of each shark.

Challenges and key lessons learnt:

Reports/publications/presentations

Schaefer, K., Fuller, D., Castillo-Geniz, J.L., Godinez-Padilla, C.J., Dreyfus, M. and Aires-da-Silva, A., 2021. Post-release survival of silky sharks (*Carcharhinus falciformis*) following capture by Mexican flag longline fishing vessels in the northeastern Pacific Ocean. Fisheries Research, 234, p.105779.



PROJECT M.2.c: M	PROJECT M.2.c: Manta and devil ray post-release survival, movement ecology, and genetic	
	population structure	
THEME: Ecological impacts of fisheries: assessment and mitigation		
GOAL: M. Mitigating ecological impacts		
TARGET: M.2. Develop best practices for release of bycatch species		
EXECUTION : Bycatch Mitigation and Gear Technology Group		
Objectives	Quantify baseline capture and survival probabilities of mobulid species and	
	identify best practices for handling and release	
	Identify vertical and horizontal habitat use of the species to improve selectivity	
	Quantify the accuracy of onboard observer species identification	
	Characterize population genetic structure and effective population size across the	
	Eastern Pacific for four mobulid species.	
Background	Manta and devil ray populations are impacted globally by targeted fisheries and	
	bycatch, including purse seine fisheries operating in the EPO	
	The IATTC forbids retention of mobulid rays and requires release without the use	
	of gaffs, hooks, or damage to the body or gills.	
	Fishing crews have begun employing a variety of handling and release methods,	
	from release by hand to the use of cargo nets. To date, there is no quantitative	
	data to estimate the effect of these methods on the survivorship of the species	
Relevance for	Contribute to a cleaner fishing, reducing interaction and post-release mortality of	
management	sensitive bycatch species, and providing guidelines for best handling and release	
	practices	
Duration	2021-2023	
Work plan and	Train selected observers to deploy satellite tags and collect tissue samples	
status	Develop specific complementary data collection forms and protocols for data	
	collection and tagging	
	Analyze satellite tags to investigate animals' post release survival, ecology, and	
	horizontal and vertical behavior	
	Analyze tissue samples using Restricted Site Associated Sequencing (RAD-Seq)	
	techniques to infer population structure and size from genetic information, as well	
	as assess the accuracy of onboard observer species identifications	
	Conduct skippers' workshops to discuss potential improvements and help shape	
	best handling and release practices	
	Develop bycatch mitigation and management measures based on scientific	
External	The Manta Trust, The Monterey Bay Aquarium, The Conservation Action Lab at	
collaborators	University of California Santa Cruz	
Deliverables	A peer-reviewed publication on the post-release survivorship of manta and devil	
Deliverables	rays released alive from tuna purse seine vessels	
	Empirically derived guidelines for the best handling and releasing practices	
	Peer-reviewed publications on the horizontal and vertical distribution of mobulid	
	rays, and their environmental preferences	
	A peer-reviewed publication on the population genetic structure of four mobulid	
	species	
	A peer-reviewed publication on the accuracy of species identification and the	
	effort to improve species identification forms and training for observers	
	Dissemination material for the Bycatch Working Group	

PROJECT M.2.c: Manta and devil ray post-release survival, movement ecology, and genetic population structure

Updated: May 2023

Progress summary for the reporting period

2021: Develop data collection forms and protocols as well as discuss and agree the sampling design.

2021-2022: distribute tagging kits to IATTC and TUNACONS observers for opportunistic tagging.

Collect tissue samples at sea, on land, and from collaborators.

At least 48 tags were deployed on mobulids to date: 23 *M. mobular*, 9 *M. Thurstoni*, 12 *M. tarapacana*, 2 *M. birostris*.

398 usable tissue samples were collected and analyzed up to date, belonging to 4 species. About 350 more samples were analyzed in 2022.

A manuscript on mobulids genetic and population structure was prepared and submitted to a peer-reviewed journal.

Challenges and key lessons learnt

Preliminary tagging analyses suggest species-specific post-release mortality: 50% for *M. birostris*, 60% for *M. Tarapacana*, 8% for *M. mobular* and 80% for *M. thurstoni*.

Preliminary genetic analyses suggest weak but significant population structure for all the species with good data – *M. birostris, M. thurstoni,* and *M. munkiana*. Strong evidence of connectivity exists, but local selection may also be occurring.

For *M. thurstoni* and *M. munkiana*, very low diversity and high inbreeding has been detected, suggesting potential genetic bottleneck or depletion.

There is clear distinction between Indian Ocean/W Pacific and eastern Pacific Oceans, suggesting EPO should likely be managed distinctly. Additionally, there are significant differences from northern and southern EPO, though this varies slightly by species. For some, subregions-subpopulations (north-south) may exist within the ETP.

Other regional mobulid mitigation initiatives exist, and active collaboration is being undertaken at the moment (i.e., mobulid bycatch mitigation tools in purse-seiners operating in both WCPO-EPO). Several tags failed to report, and arrangements were made with the tag provider to replace them. New tags will be deployed in 2023.

Reports/publications/presentations

A presentation at the BYC-10 meeting.

Several presentations for the skippers' workshops in 2020, 2021 and 2022.

A peer-reviewed publication.

Cronin et al. 2022, Harnessing Stakeholder Knowledge for the Collaborative Development of Mobulid Bycatch Mitigation Strategies in Tuna Fisheries, ICES Journal of Marine Science.

Other peer-reviewed publications are either in preparation or under review.

	PROJECT M.2.d: Evaluating knowledge and data gaps to the implementation of best handling and	
•	release practices for vulnerable species in IATTC fisheries	
THEME: Ecological Impacts of Fisheries: Assessment and Mitigation		
GOAL: M. Mitigate the ecological impacts of tuna fisheries		
TARGET: M.2. In collaboration with the industry, conduct scientific experiments to develop a best		
	practices manual for the handling and release of prioritized bycatch species	
	ystem and Bycatch Program	
Objectives	Conduct a review to identify knowledge and data gaps hindering the	
	implementation of best handling and release guidelines for vulnerable species in	
	IATTC fisheries	
Background	Improving the post release fate of prioritized, vulnerable and/or no retention species is key to support sustainable fisheries.	
	Handling and release practices have been shown to have significant impacts on	
	survival outcomes for discarded species.	
	Therefore, accurate guidance on handling and release practices that maximize the	
	potential for survival post release for prioritized species is desirable across IATTC	
	fisheries.	
Relevance for	Improved handling and release practices will reduce the impact of IATTC fisheries	
management	on vulnerable species and populations	
Duration	24 months	
Workplan and	Year 1: Collate and review available data on post release survival and current	
status	handling practices; write a review document for the EBWG; make	
	recommendations to improve research and knowledge gaps and priorities.	
	Year 2: Start developing a live document with improved handling and release	
	guidelines for vulnerable species across fishing sectors where possible, seek CPC	
	input, explore options to improve communication with fishers, including	
	developing illustrations to accompany guidelines or online resources.	
External	CPCs, fishing organizations	
collaborators		
Deliverables	Review document collating available information and identification of research	
	and knowledge gaps to be addressed in future efforts (EBWG-01-01)	
	Identification of areas where vulnerable species resolutions can be improved, and	
	make recommendations to the SAC and the Commission accordingly.	
	Dissemination material (e.g., illustrated guides, online resources) for the fleet, the	
	Ecosystem and Bycatch Working Group, the SAC, and other meetings and	
	organizations of interest.	
	0.0020.00.00.	

fy
,
is a
n
od
n
-
)
ing
to
d on
atch
aller
6
nd

	evelop and test non-entangling and biodegradable FADs
THEME: Ecological impacts of fisheries: assessment and mitigation	
GOAL: M. Mitigating ecological impacts	
TARGET: M.5. Dev	velop best practices to mitigate anthropogenic impacts on EPO habitats
EXECUTION : Ecosy	ystem and Bycatch Program
Objectives	Construction of non-entangling FADs from biodegradable materials, not only to
	decrease mortality of non-target species by net-webbing entanglement, but also
	minimize contributions to ocean debris and pollution by commercial tuna fishing.
Background	Non-target species are also found in association with FADs, and in some instances,
	may become entangled in the FADs and perish.
	Some FAD components that are lost at sea or not retrieved, particularly those
	including plastics or other materials that are not readily degradable may last many
	years in the environment as pollutants, and threatening vulnerable ecosystems.
	There is an increasing interest in identifying non-entangling and biodegradable
	components that could be used in FAD construction, while still providing similar
	function in terms of tuna aggregation.
Relevance for	Ecological impacts on vulnerable ecosystems may be considered an important
management	factor for FAD fishery management purposes.
	Results may be used by the Commission members in the development of best
	fishing practices and management measures
Duration	29 months
Work plan and	August 2015 – April 2017: Purchase of FAD and mooring materials. FAD
status	deployment at test site. FAD monitoring.
	April – December 2017: Ongoing research on alternative non-entangling and
	biodegradable materials to extend the durability of the FADs.
	January 2018: Project report
External	
collaborators	
Deliverables	May 2016. Ad hoc working group on FADs. La Jolla, USA.
	May 2017. 68th Tuna Conference. Lake Arrowhead, USA.
	October 2017. ECOFAD meeting. Manta, Ecuador.
	March 2018. Project final report (Phase 1)

PROJECT M.5.a: Develop and test non-entangling and biodegradable FADs

Updated: May 2023

Progress summary for the reporting period

February—December 2018: Research on alternative non-entangling and biodegradable materials to extend the durability of the FADs.

December 2018: Agreement with vessel companies concerning methodology and allocation of FAD prototypes to vessels through Memorandums of Understanding.

April 2019: Agreement with companies regarding purchase and allocation of materials.

August 2019: Deployment and data collection of non-entangling devices (NEDs) and control pairs (traditional FADs). Observers record condition of NEDs and catches. Database on interactions with NEDs created.

June 2020: reporting of satellite buoy data attached to experimental objects starts.

January-December 2022: resume NED deployment for the last batch of experimental objects.

January 2023: 744 NEDs have been deployed by the participant vessels, with 143 sets made and with 33.6 mt of tuna caught per set, as average.

December 2022-April 2023: Collect and analyze the satellite buoy data used in the project for the experimental objects. Write a document with updated results for the FAD WG, including trajectory and biomass data from satellite buoys.

Challenges and key lessons learnt

Reaching agreement with vessel captains on using a limited number of standard FAD prototypes. Simplifying the materials to purchase.

The flotation of NEDs made of natural materials was satisfactory during the period observed. NED design using canvas and ropes made with abaca fiber showed 'very good' to 'good' condition after, at least, 2-3 months at sea. Improvements on condition were achieved by smearing this fiber with natural rubber or animal lard. 20% of FADs on board TUNACONS's vessel fleets are now using this design on a voluntary basis.

The use of the first selected cotton seems to be inappropriate. Modifications have been made to accommodate fleet's concerns. Modified prototypes are being currently tested. On-land trials to improve cotton condition are currently in development.

Preliminary analyses of tuna catches between close NEDs and FADs showed similar values. When compared to traditional FADs that were set nearby in time and space, in about 50% of the cases NED catches were greater or equal than traditional FADs' catch per set. Control pairs were greater or equal than other traditional FADs in the 36% of the cases.

COVID-19 pandemic caused delays on NED construction. Meetings with fleet managers and stakeholders have been held to adapt to this situation. Works have been already resumed.

Reports/publications/presentations

Several presentations made at skippers' workshops in the region.

Online technical meetings with researchers involved in similar projects in the Atlantic and Indian Oceans, and ISSF staff.

SAC-09; SAC-11; SAC-12; SAC-13 and SAC-14: progress reports and presentations.

A project overview and preliminary results presented during 2020-2021; 2021-2022, and 2022-2023 skippers' workshops (Manta-Ecuador).

FAD-06: progress report and staff's recommendations (FAD-06-02).

FAD-07: progress report and staff's recommendations (FAD-07-02).

Comments:

Project was suspended during March-July 2018, thus missing the fishing season off Peru. In 2020-2021, 81 NEDs were deployed off Peru and in 2019-2021, 457 NEDs were deployed west of Galapagos. A project extension proposal was approved in October 2019 for a total of 38 months. Matters related to COVID-19 pandemic and the need for new suppliers and materials led to an additional project extension proposal, approved in March 2021, for a total of 52 months.

PROJECT M.5.b: Reducing losses, and fostering recovery of FADs in the purse-seine fishery in the		
EPO		
THEME: Ecological impacts of fisheries: assessment and mitigation		
_	GOAL: M. Mitigating ecological impacts	
	velop best practices to mitigate anthropogenic impacts on EPO habitats	
	Collection and Database Program, Ecosystem and Bycatch Program	
Objectives	Evaluate the extent of stranded, abandoned or lost FADs (SAL-FADs) in the EPO. Evaluate the impact of SAL-FADs on coastal areas and islands of the EPO, with special emphasis on identification of deploying locations. Identify or develop oceanographic models to forecast strandings of FADs. Based on findings, develop mitigation and management measures and strategies to minimize SAL-FADs. Promote recovery of SAL-FADs and evaluate its effectiveness.	
Background	SAL-FADs have an impact on coastal areas in the EPO, but the information	
	available is mostly anecdotal.	
	Some FAD components lost at sea or not retrieved, particularly those made of	
	plastics or other materials that are not readily degradable, can last many years in	
	the environment as pollutants and threaten vulnerable ecosystems.	
	SAL-FADs can also be a danger to navigation.	
	SAL-FADs may produce 'ghost-fishing' in the EPO.	
Relevance for	Ecological impacts on vulnerable ecosystems are an important factor in FAD	
management	fishery management.	
	Results may be useful for CPCs in the development of best fishing practices and management measures for FADs	
Duration	28 months	
Work plan and	May 2022-March 2023: Survey stakeholders about areas and impacts of SAL-FADs.	
status	Previous versions of this document planned research on identifying or develop	
Status	ocean circulation model to forecast FAD trajectories beyond fishing grounds. This	
	plan has been combined with M.5.c	
	Based on models from project K.1.a [Poseidon] and the result of surveys, identify	
	levels of sensitivity and categorize possible stranding areas.	
	As permitted by restrictions due to pandemic allow: Workshop with stakeholders	
	and ISSF scientists to identify mitigation strategies for SAL-FADs, based on findings	
	of survey and models	
	Based on results from above: Present a report of all findings and proposals for	
	mitigation strategies at.	
External	Poseidon team	
collaborators		
Deliverables		
	At this point, due to restrictions due to pandemic, a schedule of timing is not	
	possible.	

PROJECT M.5.b: Reducing losses, and fostering recovery of FADs in the purse-seine fishery in the EPO

Updated: May 2023

Progress summary for the reporting period

Development and distribution of survey on impact of SAL-FADs. 20 responses to date: academic (1), consultant (1), industry (2), environmental NGOs (3), industry NGO (6), government (7).

Two staff members attended the ISSF-sponsored <u>workshop</u> on the reduction of the impact of FADs in September 2018.

Two staff members participated in a SPC-WCPFC sponsored workshop on the implementation of a framework for data collection on FAD stranding events. Arrangements are being made to present this WCPO initiative in the 2023 FAD WG meeting.

Challenges and key lessons learnt

In despite to repeated notices to encourage stakeholders to participate in the survey, the response has been poor.

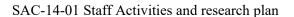
Pandemic conditions have not allowed in-person meetings which in the opinion of the staff is necessary to foster discussion.

Reports/publications/presentations

Comments:

Original project start date was early 2018, but it was delayed, and to date only the first objective has been addressed, as noted with minimum success.

The modelling of FAD movements is being combined with other projects (K1.a and M.5.c).



PROJECT M.5.c: Definition of guidelines to reduce the impact of lost and abandoned FADs on		
marine turtles		
THEME: Ecological impacts of fisheries: assessment and mitigation GOAL: M. Mitigating ecological impacts		
TARGET: M.5. Develop best practices to mitigate anthropogenic impacts on EPO habitats		
	EXECUTION: Bycatch Mitigation and Gear Technology Group	
Objectives	Minimize the impacts caused by lost and abandoned FADs on sea turtles, while	
Objectives	also defining future guidelines to reduce the impact of FAD structures on sea	
	turtles' habitats	
Background	It is estimated that around 20% of FADs are lost or abandoned every year in the	
	Pacific Ocean	
	Recent scientific literature identified potential FAD accumulation areas in Papua	
	New Guinea, Solomon Islands, French Polynesia, Hawaii, Perú and Galapagos,	
	among others	
	Most of these areas are essential habitats for many sea turtles, including nesting	
	areas for leatherback turtle	
	Despite most of the FADs in the region are low entanglement risk FADs, the exact	
	magnitude of turtles that become entangled, partially or permanently, is	
5.1	unknown, as well as their effects on their habitats	
Relevance for	Reduce interaction of FADs with non-target species as well as decreasing stranding	
management	events in habitats of interest for sea turtles, with special emphasis on foraging and	
Duration	nesting areas 20 months – December 2020 to July 2022, extended until the end of 2022 due to	
Duration	COVID-19 pandemic	
Work plan and	Evaluation of the starting point, through collecting information on current FAD loss	
status	and stranding events and FAD interactions with turtles	
	Modelling FAD trajectories arriving at essential habitats for turtles, with special	
	focus on leatherback turtle and Hawaiian Islands	
	Evaluating options to reduce FAD impact and definition of guidelines for best	
	practices, including outreach and conversations with stakeholders, fishing crew	
	and managers	
	Several workshops will be organized during the project to promote discussion and	
	acceptance of results	
External	Hawaii Pacific University, ISSF, NOAA, SPC	
collaborators		
Deliverables	Reports of the workshops organized during the workshop	
	A peer-reviewed publication on the results of the modelling of FAD drifts	
	A report with guidelines to reduce the impact of FAD structures on sea turtles and	
	their habitat Dissemination material for the Bycatch Working Group, likely in 2022 and 2023.	
	Dissemination material for the bytatth working Group, likely in 2022 and 2023.	

PROJECT M.5.c: Definition of guidelines to reduce the impact of lost and abandoned FADs on marine turtles

Updated: May 2022

Progress summary for the reporting period

A series of passive-drift Lagrangian simulation experiments were undertaken based on possible FAD drifting behavior.

Guidelines to reduce the impact of lost and abandoned drifting FADs on sea turtles have started to be drafted. The guidelines will identify means to reduce the interactions and mortalities associated with (i) entanglement in FADs structure, and (ii) FAD stranding events in turtle's essential habitats. Several workshops were held to discuss results with different fleets operating in the Pacific Ocean and define potential guidelines for FAD construction that may reduce impacts on sea turtles. Three staff members attended an in-person workshop in Hawai'i in late 2022 to discuss projects results.

A series of documents and peer-reviewed manuscripts are currently being prepared (e.g. EBWG-01, FAD-07-04).

Challenges and key lessons learnt

Corridors of connectivity between industrial FAD fishing grounds and zones of important habitats for sea turtles were identified.

For FADs deployed in the EPO, the main areas of concern appear to be the turtle habitats in the south-eastern Pacific Ocean, corresponding to oceanic leatherback (*Dermochelys coriacea*) migration and feeding grounds. Moderate accumulation of FADs was also detected in the equator, coastal and oceanic habitats and nesting sites around Mexico, Costa Rica and Panama.

A large equatorial area, south of Hawai'i, important leatherback foraging habitat, exhibited large numbers of FADs transiting when deployed in the equatorial zones north of the equator, from both the EPO and WCPO.

The detected connectivity patterns appear to be somewhat mitigated against by the current deployment distribution of FADs in the EPO.

Reports/publications/presentations

BYC-11-05 – Simulating FAD trajectories for key sea turtle habitats in the Pacific Ocean.

BYC-11-INF-A – Progress report on guidelines for to reduce the impact of lost FADs on sea turtles Abstract submitted to the International Marine Debris Conference in Korea in 2022

FAD-07-04 - Guidelines for turtle friendly FAD construction

A series of peer-reviewed publications are either in preparation or under review.

INTERACTIONS AMONG THE ENVIRONMENT, THE ECOSYSTEM, AND FISHERIES

PROJECT N.1 Inve	stigate the effects of wind-induced microturbulence on yellowfin larval survival	
THEME: Interactions among the environment, the ecosystem. and fisheries		
GOAL: N. Understanding the interactions among environmental drivers, climate, and fisheries		
TARGET: N.1. Und	TARGET: N.1. Understanding the effects of short-term environmental fluctuations	
EXECUTION : Early	Life-history Group	
Background	Studies have shown that feeding success and survival of marine fish larvae can be	
	influenced by the levels of wind-induced microturbulence in the larval feeding	
	environment	
	Multiple experiments were conducted over 4 years to examine microturbulence	
	effects on yellowfin larval survival, and optimal turbulence estimates for larval	
	survival were converted to optimal wind speeds	
	Estimated optimal wind speeds for larval survival have been examined for	
	correlations with yellowfin recruitment during 1987-2007	
Relevance for	The wind speed-recruitment analysis is promising for assessing yellowfin	
management	recruitment patterns in relation to larval survival	
Duration	36 months	
Work plan and	June-December 2019: Refine analyses of survival and feeding data and finalize wind	
status	speed-recruitment analysis	
	January-December 2023: Complete manuscript and submit to scientific journal	
External	University of Tokyo	
collaborators		
Deliverables	Presentations for SAC-09, SAC-10 and SAC-11	
	Publication of results in a scientific journal	

PROJECT N.1.b: Investigate the effects of wind-induced microturbulence on yellowfin larval survival

Updated: March 2023

Progress summary for the reporting period

Analysis of experimental survival and feeding data in response to microturbulence completed.

Feeding parameters examined in relation to microturbulence included average prey and biomass consumption and size of prey captured.

A meeting with Dr. Shingo Kimura at University of Tokyo in August 2019 included adjustments and improvements to the final modeling of the experimental turbulence results.

During 2022 the experimental analysis of larval feeding responses to microturbulence was expanded A manuscript summarizing experimental estimates of optimal microturbulence and a wind speed-recruitment analysis of select areas of the EPO is nearing completion

Challenges and key lessons learnt

Measuring microturbulence in experimental tanks is difficult on a scale that is relevant to the foraging environment of larval yellowfin. This was addressed by using a microacoustic doppler velocimeter (ADV) to measure turbulent dissipation rates in the tanks at microscale (5 mm x 5 mm) precision; they were also estimated using a small-scale (m³) model developed by a colleague at the University of Tokyo.

Reports/publications/presentations

Presentation at SAC-10 and SAC-11

Presentation at 45th Larval Fish Conference, August 2022

Comments:

This project will be completed with the submission of a manuscript by late 2023.

	eveloping dynamic species distributions models to inform conservation and		
management of non-target species and communities in the eastern Pacific Ocean			
	THEME: Interactions among the environment, the ecosystem, and fisheries		
	anding the interactions among environmental drivers, climate, and fisheries		
TARGET: N.1. Und	erstanding the effects of short-term environmental fluctuations		
EXECUTION : Ecosy	ystem and Bycatch Program		
Objectives	Contribute to the development of high-resolution dynamic habitat models for key		
	non-target species and ecological functional groups impacted by tuna fisheries to		
	better understand the dynamics of target-bycatch-environment co-occurrence and		
	assess the vulnerability of the species under existing and projected effort and		
	environmental regimes using EASI-Fish.		
Background	Managing the diverse range of co-occurring species is a significant challenge owing		
	to the dynamic biophysical environment of the EPO at different scales		
	Understanding the likelihood of species-fishery interactions requires knowledge of		
	each species' spatio-temporal distribution relative to that of the fishing effort under		
	specific environmental conditions		
	Besides, dynamic models can assist in the assessment of the potential vulnerability		
	of species and ecological functional groups (e.g. hammerhead sharks) to existing or		
	predicted levels of fishing effort using EASI-Fish		
	The IATTC has done significant progress on dynamic models of distribution for the		
	main tropical tuna species (e.g. SAC-10-INF-D) but models for some of the most		
	important key bycatch species are missing		
	The project will produce models for a total of 8 species, selected based on IATTC's		
	current conservation and management priorities and data availability		
Relevance for	Advancing our understanding of the relationship between environment, biological		
management	community structure and vulnerable bycatch species to guide the development of		
Dti	alternative and/or complementary bycatch mitigation measures		
Duration	18 months, starting in March 2021		
Workplan and	Mar-Apr 2021: Conduct exploratory data analysis and extraction of environmental		
status	covariates Apr Dos 2021: Develop models and evaluations for 8 key bysatch species		
	Apr-Dec 2021: Develop models and evaluations for 8 key bycatch species Dec 2021-Apr 2022: Run model predictions		
	Dec 2021-Apr 2022: Null model predictions Dec 2021-Aug 2022: Preparation of written reports and peer-reviewed manuscripts		
	Apr 2022-Aug 2022: Development of a beta online portal for decision makers		
	Aug 2021-Aug 2022: Continuous engagement with IATTC CPCs, fishers, and other key		
	EPO resource stakeholders		
External	Stockholm Resilience Center at the University of Stockholm		
collaborators	Stockholm hesine de tree at the shirtershy of stockholm		
Deliverables	A compendium of spatially-explicit dynamic species distribution models for key non-		
	target bycatch species		
	A beta-version user-friendly online platform to visualize main results and promote		
	engagement and conversations with decision-makers		
	Dissemination of material, including peer review publications, documents and		
	presentations for the IATTC SAC and working groups on Bycatch and FADs, capacity		
	building workshops with stakeholders, and other national and international scientific		
	forums		
	1 verenie		

PROJECT N.1.c: Developing dynamic species distributions models to inform conservation and management of non-target species and communities in the eastern Pacific Ocean

Updated: May 2023

Progress summary for the reporting period

Long-term empirical data was analyzed to assess the effectiveness of static vs dynamic management options for two vulnerable shark species.

Machine-learning species distribution models were run for key bycatch species, including certain species of sharks and the critically endangered leatherback turtle.

A set of predictions for those key sensitive bycatch species are being run to help improve EASI-Fish models.

Challenges and key lessons learnt

Closing areas of high fishing inefficiency, and reallocating effort proportionally to reflect historical patterns, yearly tuna catch may have increased while the bycatch of certain sharks could have decreased significantly.

Static closures seem less effective than dynamic and adaptive measures, which should be considered to more efficiently fulfill conservation and sustainability objectives in the EPO.

Machine-learning algorithms are powerful tools to deal with data-limited species and can produce accurate and reliable species distribution models for sensitive species.

Data confidentiality issues were experienced by participants, which delayed the project significantly. However, a solution was found, and analyses are being run preserving all confidentiality aspects of the data.

Predictions for sharks are underway, beginning with silky shark.

Reports/publications/presentations

Presentation at BYC-10

Presentations and documents at BYC-11 (BYC-11-01, BYC-11-04)

A manuscript is under review in a peer-reviewed journal.

Comments:

The COVID-19 pandemic and issues with data sharing and confidentiality delayed the project. The number of SDMs to de delivered will be revised to meet conservation priorities and deadlines.

The postdoctoral position of the main collaborator is over, and this work will be revised and taken over by the new members of the Ecosystem and Bycatch Program.

PROJECT N.2.a. De	PROJECT N.2.a. Develop models of the effects of climate change on pre-recruit life stages of tropical	
THEME: Interactions among the environment, the ecosystem. and fisheries		
GOAL: N. Improving our understanding of the EPO ecosystem		
TARGET: N.2. Understanding the effects of long-term climate drivers		
	Life-history Group	
Objectives	Investigate experimentally the effects of important climate change factors on early	
Objectives	life stages of tropical tunas, and incorporate those results into models that can	
	predict climate change effects on the distribution and abundance of tropical tunas	
Background	Tuna populations are key components of pelagic ecosystems, but the effects of	
	climate change on tuna biomass, distributions and recruitment are almost	
	unknown	
	The Achotines Laboratory provides an essential experimental center for	
	investigations of the effects of climate change factors on pre-recruit life stages of	
	tropical tunas	
	A study of the effects of ocean acidification on yellowfin egg and larval stages was	
	conducted at the Achotines Laboratory in 2011 and the results published in two	
	papers in 2015 and 2016, with an additional two papers in preparation	
	A new study investigating molecular effects of ocean acidification and ultraviolet	
	irradiance on yellowfin eggs and embryos was conducted by University of Miami	
	scientists at the Achotines Laboratory in late 2019. The IATTC early life history	
	group is collaborating on the study.	
	The effects of additional climate change factors, such as ocean warming and	
	anoxia, can be studied at the Achotines Laboratory and incorporated into models	
	of multifactor effects on pre-recruit life stages	
Relevance for	Potential impacts of climate change on early life stages are an important	
management	consideration in future assessments of tunas in the EPO, and experimental results	
	can allow models to be parameterized to include climate change effects on pre-	
	recruit survival and spawning and nursery habitat	
Duration	4 years	
Work plan and	January 2018-June 2022: Completion of analyses and manuscripts from the 2011	
status	study describing ocean acidification effects on larval otolith morphology and	
	genetic expression of resistant traits in yellowfin	
	May 2020 – June 2022: Completion of analyses and manuscript from the 2019	
	molecular study led by University of Miami	
	January 2020-December 2023: There are plans to develop experimental	
	investigations to study the effects of ocean warming and anoxia on pre-recruit life	
Fortonical	stages of yellowfin	
External	ABARES and AFMA, Australia; Secretariat of the Pacific Community, Macquarie	
collaborators	University, Australia	
Dalinaralda	Drs. Rachael Heuer, Christina Pasparakis and Martin Grosell, University of Miami	
Deliverables	Presentations for SAC-09, SAC-10 and SAC-11	
	Publication of results in several scientific journals	

PROJECT N.2.a. Develop models of the effects of climate change on pre-recruit life stages of tropical tunas

Updated: March 2023

Progress summary for the reporting period

Analysis of the effects of ocean acidification on yellowfin larval otolith morphology has been completed; studies of the genetic expression of resistant traits continue.

The larval otolith analysis was completed and submitted as a manuscript in late 2022. The genetic analysis of expression of resistant traits in response to ocean acidification has been slower

The experimental results from the 2011 study have been used in several modeling efforts to estimate the impacts of ocean acidification on yellowfin in the Pacific Ocean

The molecular study of ocean acidification effects led by University of Miami was conducted at the Achotines Laboratory in late 2019 with 3 scientific publications produced

Challenges and key lessons learnt

Combining rearing larval tunas with precise control of the physical carbonate system was particularly challenging. A large collaborative research group, with expertise in larval ecology, carbonate system testing, and modeling was developed to complete the study. Studies of the effects of additional climate change factors, such as ocean warming and anoxia, will require additional funding, which to-date has not been secured.

Reports/publications/presentations

Presentations:

- SAC-10, SAC-11 and SAC-12
- 69th Tuna Conference (May 2018) and 71st Tuna Conference (May 2021)
- 42nd Larval Fish Conference (June 2018) and 43rd Larval Fish Conference (May 2019)
- Three scientific papers using experimental results from the 2011 study presented modeling predictions of the effects of ocean acidification on yellowfin abundance in the Pacific Ocean, and the most recent publication during 2022 was:
- Nicol, Simon, Patrick Lehodey, Inna Senina, Don Bromhead, Andrea Y. Frommel, John Hampton, Jon Havenhand, Daniel Margulies, Philip L. Munday, Vernon Scholey, Jane E. Williamson, and Neville Smith. 2022. Ocean futures for the world's largest yellowfin tuna population under the combined effects of ocean warming and acidification. Frontiers in Marine Science 9:816772. Three manuscripts summarizing results of the 2019 molecular study led by University of Miami with IATTC collaboration have been published, and the most recent publication during 2023 was:
 - Heuer, Rachael, Yadong Wang, Christina Pasparakis, Wenlong Zhang, Vernon Scholey, Daniel Margulies, and Martin Grosell. 2023. Effects of elevated CO₂ on metabolic rate and nitrogenous waste handling in the early life stages of yellowfin tuna (*Thunnus albacares*). Comparative Biochemistry and Physiology, Part A 280, 111398.
- SAC-12-15 Review of research at the Achotines Laboratory

Comments:

The multirelational analyses of experimental results from the 2011 study was completed in 2022.

	PROJECT N.2.b: Supporting climate-ready and sustainable fisheries: using satellite data to conserve	
and manage life in the ocean and support sustainable fisheries under climate change THEME: Interactions among the environment, the ecosystem and fisheries		
GOAL: N. Improving our understanding of the EPO ecosystem		
TARGET: N.2. Understanding the effects of long-term climate drivers		
EXECUTION : Ecosystem and Bycatch Program		
Objectives	Produce forecasted dynamic species and vessel distributions under different	
	anomaly and climate change scenarios in the near, mid and long-term based on	
	changing environmental drivers.	
	Quantify shifts in overlap among species and vessels given shifting habitat for both.	
	Understand the impact of climate anomalies, changing oceanographic conditions	
	and future scenarios on forecasted dynamic species and vessel distributions with a	
	specific focus on forecast skill and accounting for uncertainty.	
Background	Balancing short, medium and long-term sustainability, food security and economic	
	objectives in a changing environment is a challenge to fisheries management.	
	Current conservation measures have not been specifically designed to adapt to a	
	changing environment, particularly in the medium-long term.	
	Previous research has documented distributional shifts of pelagic predators and	
	fishing effort in response to climate-driven changes, but no particular study has	
	been conducted for the tropical tuna and bycatch species in the EPO.	
	A better understanding of climate-induced shifts in the spatial distribution of target and non-target species is needed to develop climate-resilient fisheries.	
Relevance for	Understanding tuna stocks and fishers' response to medium and long-term	
management	changing ocean conditions is important to develop subsequent policy and	
management	management strategies and ensure climate-resilient fisheries in the EPO.	
Duration	24 months, extended to 36 months due to COVID-19	
Work plan and	2021 – Develop vessel distributions models; gather model outputs from target	
status	species; assemble projected environmental data.	
	2022 – Develop forecasted target and vessel distributions; target species and	
	vessels models validation; gather distribution model outputs from bycatch species;	
	develop forecasted bycatch distributions; bycatch models validations.	
	2023 – preparation of dissemination material; present at the SAC, the Bycatch WG	
	and other IATTC meetings of interest.	
External	San Diego State University-Conservation Ecology Lab, The Ocean Conservancy	
collaborators		
Deliverables	A series of climate change medium and long-term projected dynamic species	
	distributions for both target and non-target species and vessels.	
	Compilation of reliable environmental data for different climate scenarios.	
	Web-based tools and forecast products. Open source code to allow replication.	
	Dissemination material, including documents and presentations for the Scientific	
	Advisory Committee and the Bycatch working Group in 2021 and 2022.	

PROJECT N.2.b: Supporting climate-ready and sustainable fisheries: using satellite data to conserve and manage life in the ocean and support sustainable fisheries under climate change

Updated: May 2023

Progress summary for the reporting period

Several coordination and discussion meetings have been conducted with the <u>FaCet</u> (Fisheries and Climate Toolkit) group in 2020, 2021, 2022, and 2023.

In house produced dynamic size-specific tropical tuna species distribution models (e.g. <u>SAC-10 INF-D</u>) as well as key bycatch species models (e.g., EP leatherback turtle) have been shared with collaborators, which will be used as a baseline to assess the impact of climate change on species' future distribution. Similar methods are expected to be applied to additional key bycatch species (e.g., sharks).

Dynamic vessel distribution models will be produced by collaborators to infer fleet's response to species distribution changes.

A profound investigation on potential data sources for different climate scenarios is being conducted. A better understanding and assessment of impacts other type of large-scale environmental processes will be explored, in particular, the effect of marine heatwaves on species distribution and fleet's productivity and behavior.

The integration of online resources and platforms is being discussed with partners to better disseminate projects results and methods.

Challenges and key lessons learnt

The uncertainty associated with climate projections may need to be considered in detail, and solutions explored to find the best way to incorporate it in the final products.

Reports/publications/presentations

A website has been created, here.

A presentation was given at AGU 2020, which can be found here.

Comments:

Similar Pacific-wide efforts are being explored, which need to be coordinated, and possibly expanded with existing projects at the IATTC.

PROJECT O.2.a: Develop and implement analytical tools for understanding the trophic ecology of		
apex predators	apex predators	
THEME: Interactions among the environment, the ecosystem. and fisheries		
GOAL: O. Improve understanding of the EPO ecosystem		
TARGET: 0.2. Imp	TARGET: O.2. Improve analytical tools to evaluate anthropogenic and climate impacts on the EPO	
ecosystem	ecosystem	
EXECUTION : Ecos	ystem and Bycatch Program	
Objectives	To further develop and validate statistical tools for the analysis of complex	
	datasets in trophic studies of apex predators.	
	To enhance external collaborations and professional development through the	
	analysis of Atlantic bluefin tuna diets in relation to biological and environmental	
	variables.	
Background	IATTC staff have developed an innovative approach for analyzing complex diet	
	data using classification trees. The approach has been used for regional diet	
	studies of yellowfin tuna in the EPO and for a broad-scale global comparison of	
	yellowfin, bigeye and albacore diets.	
	To facilitate more widespread adoption of the method, it requires validation of	
	regional studies in other ocean basins, given the importance of spatio-temporal	
	differences in available prey taxa.	
	Collaboration with other scientists studying the trophic ecology of apex predators	
	can assist with validating the approach, while also enhancing collaborative	
	relationships.	
Relevance for	Optimizing statistical tools to analyze trophic data is crucial for understanding the	
management	trophodynamics of apex predators in the EPO and whether predator-prey	
	relationships may be impacted by fishing.	
	Diet analyses are fundamental for the identification of ecological functional	
	groups, which are required in the development of ecosystem models to	
	understand the potential ecological impacts of fishing.	
	Integrating environmental factors into analyses of regional studies provides	
	managers with information on effects of climate change on variation in forage	
	communities to verify observed global patterns.	
Duration	9 months	
Work plan and	Jun 2018: data analyses	
status	Aug – Nov 2018: Discuss preliminary outputs with collaborators and implement	
	necessary collaborator inputs into method development	
	Nov 2018-Mar 2019: Manuscript preparation	
External	Massachusetts Division of Marine Fisheries; numerous other universities and	
collaborators	government agencies	
Deliverables	Manuscript summarizing the revised approach, using an Atlantic-wide analysis of	
	bluefin trophic ecology as a case study.	

PROJECT O.2.a: Develop and implement analytical tools for understanding the trophic ecology of apex predators

Updated: May 2023

Progress summary for the reporting period

• Improvements have been made to a statistical tool for analyzing complex diet data, developed in collaboration with scientists at CSIRO (Australia), used to represent trophic interactions in ecosystem models

Challenges and key lessons learnt

- The project had previously been stalled pending provision of data by external collaborators and then by COVID-19. Data assembly and quality checking of the various datasets by external collaborators was completed in late 2022.
- Exploratory analyses and initial classification trees commenced in late 2022, and results were sent to the Principal Investigator at the Massachusetts Division of Marine Fisheries. Collaborative discussions and initial manuscript drafts are expected to occur in 2023.

Reports/publications/presentations

• The statistical tool is being used by various organizations, including IRD (France) and SPC.

PROJECT O.2.b: An updated ecosystem model of the tropical EPO for providing standardized	
ecological indicators for monitoring of ecosystem integrity	
THEME: Interactions among the environment, the ecosystem, and fisheries	
GOAL: O. Improve our understanding of the EPO ecosystem	
TARGET: O.2. Improve analytical tools to evaluate anthropogenic and climate impacts on the EPO	
ecosystem	
EXECUTION : Ecosys	tem and Bycatch Program
Objectives	Update the Ecopath ecosystem model developed for the eastern tropical
	Pacific Ocean (ETP) by Olson and Watters (2003).
	Convert the model to Ecopath with Ecosim (EwE) software version 6.5.
	Update the model with annual catch, discards, fishing mortality and fishing
	effort data for each functional group from 1993 to present.
	Calibrate the model with new catch and effort time series to improve the
	reliability of model forecast outputs.
	Produce annual ecological indicators for inclusion in the <i>Ecosystems</i>
	Considerations report as standardized measures of ecosystem integrity.
Background	IATTC is committed, through the Antigua Convention, to ensuring the long-
	term sustainability of all target, associated and dependent species impacted
	by EPO tuna fisheries.
	Although the IATTC undertakes stock assessments for economically important
	species and ecological risk assessments (e.g. PSA, EASI-Fish) to prioritize
	research and management of non-target species, these single-species
	assessments do not take into account possible impacts on ecosystem
	dynamics through changes in the strength of trophic linkages due to
	anthropogenic and/or climate impacts.
	Olson and Watters (2003) developed an Ecopath ecosystem model of the ETP
	for 1993, with dynamic simulations extended to 1999.
	No further updates or development of ecosystem models for the EPO have
	been undertaken by the IATTC staff, due to the departure of key members
D. L. C. C.	with ecological modelling expertise.
Relevance for	The ETP model will be available in EwE 6.6, which can more rapidly provide
management	annual updates of a range of ecological indicators to provide standardized
	measures of the integrity of the ETP ecosystem.
	The ETP model can be used to simulate 'what if' hypotheses relating to
	changes in fishing activities (e.g. use of FADs) and/or climate drivers on the
	ETP ecosystem structure, and individual functional groups and key species. Conservation and management recommendations for vulnerable species may
	be developed, based on model outputs.
Duration	36 months
Work plan and	Jun–July 2018: Convert model to EwE version 6.5.
status	Mar 2019: Update model with new catch data for 1993-2017.
Status	Apr–May 2019: Produce ecological indicator values for 1993-2017 and run
	hypothetical fishery scenarios and present findings at SAC-10.
	Jun–Dec 2019: Collaborate with the Stock Assessment Group to update time
	series of biomass, fishing mortality and catch data for the ETP.
	Jan–Mar 2020: Calibration of model to new data time series.
	Jan-Ivial 2020. Calibration of model to flew data tille selles.

	Apr–May 2020: Produce ecological indicator values for 1993-2018 and run hypothetical fishery scenarios and present findings at SAC-11. Jun–Dec 2020: Explore expansion of ETP model to be spatially explicit using Ecospace. Jan–Mar 2021: Update model with new data for 1993-2019 and calibrate model to new data time series. Apr–May 2021: Produce ecological indicator values for 1993-2019 and run
	spatially-explicit hypothetical fishery scenarios and present findings at SAC-12.
External	None
collaborators	
Deliverables	A new version of the ETP model Olson and Watters (2003) that will exist in the latest version of EwE software with updated data time series of catch, effort, and also biomass and fishing mortality where available. Annual updates of ecological indicators to provide standardized measures of the integrity of the ETP ecosystem.

PROJECT O.2.b: An updated ecosystem model of the tropical EPO for providing standardized ecological indicators for monitoring of ecosystem integrity

Updated: May 2023

Progress summary for the reporting period

- Model updated with new catch data time series for 1993–2018.
- Ecological indicator values for 1993–2018 produced from new model and included in the *Ecosystem Considerations report*.
- Staff successfully completed a 1-week Ecopath training course in Florida in December 2019 to develop skills that will be necessary to construct a spatially-explicit ecosystem model of the EPO.

Challenges and key lessons learnt

The predator-prey matrix underlying the ecosystem model is based on stomach contents data from the early 1990s. The staff <u>recommends</u>, that Proposal F.3.a be funded, to obtain updated morphometric measurements and biological samples to best represent the current dynamics of the EPO ecosystem.

Reports/publications/presentations

- SAC-12-13 Ecosystem model of the EPO: progress report
- Presentation at SAC-10
- SAC-10-14 Ecosystem considerations
- SAC-10-15 Towards standardized ecological indicators for monitoring ecosystem health: an updated ecosystem model of the tropical EPO
- SAC-12-13 Ecosystem model of the EPO: progress report
- SAC-14-14 Ecosystem Considerations

_

Comments:

SAC-14-01 Staff Activities and research plan

PROJECT O.2.c: Tem	nporal network analysis of bycatch communities caught in purse-seine fisheries
THEME: Interactions among the environment, the ecosystem, and fisheries	
GOAL: O. Improve our understanding of the EPO ecosystem	
TARGET: O.2. Improve analytical tools to evaluate anthropogenic and climate impacts on the EPO	
ecosystem	
EXECUTION : Ecosys	tem and Bycatch Program
Objectives	Investigate the connectivity among bycatch species caught in the purse-seine
	fishery and how the structure of these community relationships changes over
	time and space (if feasible) in the eastern Pacific Ocean (EPO).
	Investigate the vulnerability of those connections and the role of key bycatch
	species for the community/network
Background	Ecological risk assessment (ERA) is an approach currently used by IATTC staff
	to evaluate the ecological impact of tuna fisheries in the EPO
	ERA can also help ensure the long-term sustainability of 'associated' and
	'dependent' species that share the same ecosystem as principal tuna species
	Scientists and managers require novel quantitative methods to reliably
	identify communities that may include vulnerable species
	Temporal network analysis (TNA) may help identify the communities with
	vulnerable species and their evolution, and, where appropriate, help prioritize the call for mitigation measures, further detailed analysis, or the
	prioritize the call for mitigation measures, further detailed analysis, or the prioritization of data collection on potentially vulnerable species
Relevance for	The proposed TNA can support ERA by identifying distinct ecological
management	assemblages within the purse-seine bycatch
Duration	12 months, extended to 24 months due to COVID-19 pandemic
Work plan and	Understand the network structures that emerge from the recurrences of the
status	relationships among bycatch species and how these networks change through
Status	time.
	Detect bycatch communities within networks and key bycatch species as
	centralized actors of these communities.
	Explore impacts of key bycatch species on their communities through control
	theory analysis (node removal simulation).
External	Scripps Institution of Oceanography
collaborators	
Deliverables	A series of dissemination material: documents and presentations for the IATTC
	Bycatch Working Group, as well as a peer-reviewed scientific publication

PROJECT O.2.c: Temporal network analysis of bycatch communities caught in purse-seine fisheries

Updated: May 2023

Progress summary for the reporting period

- A number of meetings were organized with Scripps Institution of Oceanography during 2021-2023.
- Exploratory analyses of different bycatch metrics by set type were conducted for 2006–2021 data.
- Preliminary connectivity, network and temporal-network analyses were conducted for the most common bycatch species for each set type.
- New state-of-the art algorithms and methods are currently being explored by the main researcher to better infer potential relationships between species and communities.

Challenges and key lessons learnt

• Preliminary results suggest differences in the inshore vs offshore bycatch communities and their structures and between different set types.

Reports/publications/presentations

Comments:

Results of the project are expected to be presented at the EBWG-02 in 2024.



KNOWLEDGE TRANSFER AND CAPACITY BUILDING

PROJECT P.1.a: Fu	PROJECT P.1.a: Fulfil requests for development of database and data processing applications for	
entities outside the IATTC		
THEME: Knowledge transfer and capacity building		
GOAL: P. Responding to requests from CPCs and other organizations		
TARGET: P.1. Respond to requests by CPCs		
EXECUTION : Data	Collection and Database Program	
Objectives	Provide support to CPCs through the development of data collection forms and the	
	most appropriate computer application to allow the collection, entry, editing and	
	analysis of locally-collected datasets.	
Background	IATTC staff receives requests to develop data entry and editing solutions for data	
	collected by outside organizations.	
	IATTC staff possesses years of experience in these tasks, which is not otherwise	
	available to outside organizations.	
	Through a policy of capacity-building, the staff collaborates with outside	
	organizations to develop the requested applications.	
Relevance for	Through collaboration with data collectors, the staff may be granted access to new	
management	sources of data.	
Duration	Ongoing	
Work plan and	Currently developing an MS Access database to process FAD information collected	
status	through Resolution C-16-01.	
	Request for additional form to be incorporated into the OSPESCA artisanal longline	
	database.	
	Evaluate ability to accept participation in additional requests as they occur.	
External	OSPESCA	
collaborators		
Deliverables	Completion of requested computer applications.	
	Provide technical support and training of the new applications.	

PROJECT P.1.a: Fulfil requests for development of database and data processing applications for	
entities outside the IATTC	
Updated: May 2019	
Progress summary for the reporting period	
All requests received have been addressed.	
Challenges and key lessons learnt	
-	
Reports/publications/presentations	
-	
Comments:	
The current system for dealing with such requests appears adequate.	

PROJECT P.1.b: Respond to requests for scientific analyses

THEME: Knowledge transfer and capacity building

GOAL: P. Responding to requests from CPCs and other organizations

TARGET: P.1. Respond to requests by CPCs **EXECUTION**: Stock Assessment Program

EXECUTION. Stock	Assessment Flogram
Objectives	Respond to requests by CPCs and other entities in a timely manner
Background	The information necessary for making important management decisions is
	often situation-dependent and evolves as discussions progress.
	CPCs and other entities regularly make requests for analyses and other
	work that is not included in the staff work plan
	The type of requests varies widely.
Relevance for	Many requests by CPCs are directly used to inform management decisions
management	
Duration	Ongoing
Work plan and	The workplan cannot be anticipated
status	
External	Varies
collaborators	
Deliverables	Vary. Can include reports and/or presentations to SAC and the IATTC meetings.

PROJECT P.1.b: Respond to requests for scientific analyses

Updated: May 2023

Progress summary for the reporting period

All requests received have been addressed.

Challenges and key lessons learnt

MSC certification has increased the amount of requests and current level of staff is insufficient to address all request without impacting other core staff activities.

Reports/publications/presentations

_

Comments:

The current system for dealing with such requests requires additional staff.

PROJECT Q.1.a: A	chotines Laboratory support of Yale University's Environmental Leadership	
Training Initiative (ELTI) in Panama		
THEME: Knowledge transfer and capacity building		
GOAL: Q. Training	GOAL: Q. Training	
TARGET: Q.1. Hos	t visiting scientists and students from CPCs	
EXECUTION : Early	Life-history Group	
Objectives	To support the ELTI objectives of facilitating cooperation, training and research on the conservation, rehabilitation and restoration of forest lands and watersheds in Panama, and to conserve coastal and marine living resources and ecosystems	
Background	The Yale-ELTI Program has been holding training workshops at the Achotines Laboratory for several years and has created a teaching trail in the Achotines Forest which is a key component of their training workshops To demonstrate good stewardship of the Achotines Forest and surrounding watershed, the Achotines Laboratory has expanded its support of the ELTI Program and will serve as the host center for the ELTI Program and training workshops The ELTI training workshops have no footprint on the tuna research facilities at the Achotines Laboratory, and are restricted to the Laboratory conference center and the Achotines Forest	
Relevance for management	The Achotines Laboratory support of the ELTI Program in Panama provides an important contribution to regional watershed restoration and conservation of coastal ecosystems in Panama	
Duration	4 years	
Work plan and	April 2018-March 2022: Four training courses will be held each year at the	
status	Achotines Laboratory, with ELTI affiliates coordinating periodic updates and annual technical reports of activities	
External collaborators	Yale University, ELTI Program	
Deliverables	Presentations for SAC-09, SAC-10 and SAC-11 Annual technical reports prepared by ELTI affiliates	

PROJECT Q.1.a: Achotines Laboratory support of Yale University's Environmental Leadership Training Initiative (ELTI) in Panama

Updated: March 2023

Progress summary for the reporting period

Fourteen training courses, focused on the conservation, rehabilitation and restoration of forest lands and watersheds in Panama, were held annually at the Achotines Laboratory during April 2019-December 2022. An agreement has been finalized to continue the Achotines-ELTI initiative for the period of April 2023 through September 2023.

Challenges and key lessons learnt

-

Reports/publications/presentations

Brief summaries of this initiative were included in presentations at SAC-09 and SAC-10. An ELTI technical report covering the April 2019-March 2020 period was completed.

Comments:

This initiative has been very successful. The Yale/ELTI Program has continued its focus on training for reforestation without any footprint on the tuna research facilities of the Achotines Laboratory. The IATTC has promoted good stewardship of the Achotines forest and is supporting watershed restoration and conservation of coastal ecosystems in Panama.

SCIENTIFIC EXCELLENCE

PROJECT U.1.a: Lo	ong-term plan to strengthen research at the Achotines Laboratory	
	THEME: Scientific Excellence	
GOAL: U. Strengthen research at the Achotines Laboratory		
TARGET: U.1. Stre	TARGET: U.1. Strengthen and diversify the research program at the Achotines Laboratory	
	EXECUTION: Early Life-history Group	
Objectives	Use of Achotines Laboratory as support for a wide array of research activities	
	under the Strategic Science Plan	
	Improved links among early life history research, stock assessment and	
	management of tropical tunas under a changing climate	
	Increased use of the Laboratory as support for IATTC's capacity-building activities	
Background	A long-term (5-10 years) plan to strengthen and diversify the research program of	
	the Laboratory is needed beyond 2020	
	The Director, Coordinator of Scientific Research and members of the Early Life	
	History Group have identified areas of research emphasis to be expanded and	
	diversified	
	Planning will include improvements in infrastructure, optimal utilization of human	
	resources and identification of new sources of funding	
	The development of the plan will also include staff internal review, review by SAC,	
	and external review of the draft plan and research programs of the Laboratory	
Relevance for	The plan will strengthen links among early life history research, stock assessment	
management	and management of tropical tunas	
	The plan will improve the use of the Laboratory to develop a program of great	
	return value to IATTC Members and the goals of the Antigua Convention	
Duration	16 months. The plan will be developed during 2020 and 2021, and the	
	implementation of the plan will extend long-term (5-10 years)	
Work plan and	November 2021 draft plan completed	
status	Mid-2022 staff internal review of the plan	
	Late 2022 external review of plan	
	Late 2022 final plan developed with initial implementation of plan	
	In March 2021, a grant was awarded to the Achotines Laboratory by the	
	Panamanian Secretaría Nacional de Ciencia, Tecnología e Innovación (SENACYT)	
	for 2 years of funding for infrastructure and equipment improvements at the	
	Achotines Laboratory.	
	May 2023 Early Life History Group will present an overview of the plan at SAC-14	
	meeting	
External	Independent reviewers	
collaborators		
Deliverables	Final plan developed by staff	
	New sources of funding for infrastructure improvements	

PROJECT X.1.a: W	Orkshop on fisheries stock assessment good practices	
THEME: Scientific excellence		
GOAL: X. Promote the advancement of scientific research		
TARGET: X.1. Conf	TARGET: X.1. Continue the annual CAPAM workshops	
	K Assessment Program	
Objectives	Bring together researchers to present and discuss the best practices for	
	conducting fisheries stock assessment	
	Review all the topics covered in previous CAPAM workshops	
	Use the information learned to improve the tropical tuna assessments and	
	assessments of other species	
Background	All stock assessments have uncertain assumptions that need to be addressed	
	Stock assessment authors make different assumptions	
	The CAPAM workshop series has covered aa broad range of topics related to	
	fishery stock assessment	
	A review of the knowledge learnt from the CAPAM workshops and other research	
	will help improve stock assessments	
Relevance for	Knowledge gained from the workshop will be uses to improve the tropical	
management	tuna stock assessment and stock assessments for ther species	
Duration	2021-2022	
Work plan and	2021 – invite keynote speakers	
status	Summer 2022 – prepare background material	
	October 2022 – Conduct workshop	
	November 2022 – Write workshop report	
	May 2023 – report to SAC	
External		
collaborators		
Deliverables	Workshop report	

PROJECT X.1.a: Workshop on fisheries stock assessment good practices

Updates: May 2023

Progress summary for the reporting period

The workshop was held in FAO headquarters in Rome, Italy on 24-Oct 28, 2022. An additional workshop specifically on tuna stock assessment good practices was held in Wellington, New Zealand, on 7-10 March, 2023.

Challenges and key lessons learnt

Funding was difficult to obtain

FAO rules has made it difficult to publish presentation recordings online

Insufficient staff time to complete reports

Reports/publications/presentations

The reports from both of these workshops are in preparation and a summary of the workshops will be presented at SAC 2023.

Comments:

This initiative has been very successful, as has the whole CAPAM workshop series, however, lack of funding has limited its ability to make full use of the initiative.

PUBLICATIONS

Peer-reviewed journal publications

- Abascal, F.J., Peatman, T., Leroy, B., Nicol, S., **Schaefer, K., Fuller, D.W.**, Hampton, J. 2018. Spatiotemporal variability in bigeye vertical distribution in the Pacific Ocean. Fish. Res. 204: 371-379.
- Báez, J. C., S. Déniz, M. L. Ramos, M. Grande, J. Ruiz, H. Murua, J. Santiago, A. Justel-Rubio, M. Herrera, I. Moniz, J. Lopez, P. J. Pascual-Alayón, A. Muniategi, N. Alzorriz, M. González-Carballo, V. Rojo and F. Abascal (2022). "Data Provision for Science-Based FAD Fishery Management: Spanish FAD Management Plan as a Case Study." Sustainability 14(6).
- Basurko, O. C., G. Gabiña, **J. Lopez**, I. Granado, H. Murua, J. A. Fernandes, I. Krug, J. Ruiz and Z. Uriondo (2022). "Fuel consumption of free-swimming school versus FAD strategies in tropical tuna purse seine fishing." Fisheries Research 245: 106139.
- Brodie, S., A. Frainer, M. G. Pennino, S. Jiang, L. Kaikkonen, J. Lopez, K. Ortega-Cisneros, C. A. Peters, S. A. Selim and N. Văidianu (2021). "Equity in science: advocating for a triple-blind review system." Trends in Ecology & Evolution.
- Brodie, S., C. I. Addey, C. Cvitanovic, B. S. Dias, A. Frainer, S. García-Morales, S. Jiang, L. Kaikkonen, J. Lopez, S. Mathesius, K. Ortega-Cisneros, M. G. Pennino, C. A. Peters, S. A. Selim, R. Shellock and N. Vaidianu (2022). "Editorial: Solving Complex Ocean Challenges Through Interdisciplinary Research: Advances from Early Career Marine Scientists." 9.
- Cadrin, S.X., **Maunder, M.N.**, Punt, A.E. 2020. Spatial Structure: Theory, estimation and application in stock assessment models. Fish. Res. 105608.
- Carvalho, F., Winker, H., Courtney, D., Kapur, M., Kell, L., Cardinale, M, Schirripa, M., Kitaka, T., Yemane, D., Piner, K.R., **Maunder, M.N.**, Taylor, I., Wetzel, C.R., Doering, K., Johnson, K.F., Methot, R.D. 2021. A cookbook for using model diagnostics in integrated stock assessments. Fish. Res. 240, 105959
- **Compean, G.A**. 2018. Review of Management and Conservation Measures for Tropical Tunas in the Eastern Pacific Ocean. Ocean Year Book 32: 317-328.
- Crone, P. R., **Maunder, M. N.**, Lee, H. H., Piner, K. R. 2019. Good practices for including environmental data to inform spawner-recruit dynamics in integrated stock assessments: Small pelagic species case study. Fisheries Research. 217: 122-132.
- Cronin, M. R., D. A. Croll, M. A. Hall, N. Lezama-Ochoa, J. Lopez, H. Murua, J. Murua, V. Restrepo, S. Rojas-Perea, J. D. Stewart, J. L. Waldo and G. Moreno (2022). "Harnessing stakeholder knowledge for the collaborative development of Mobulid bycatch mitigation strategies in tuna fisheries." ICES Journal of Marine Science 80(3): 620-634.
- Druon, J.-N., S. Campana, F. Vandeperre, F. Hazin, H. Bowlby, R. Coelho, N. Queiroz, F. Serena, F. Abascal, D. Damalas, M. Musyl, **J. Lopez**, B. Block, P. Afonso, H. Dewar, P. S. Sabarros, B. Finucci, A. Zanzi, P. Bach, I. Senina, F. Garibaldi, D. Sims, J. Navarro, P. Cermeño, A. Leone, G. Diez, M. Teresa, M. Deflorio, E. Romanov, A. Jung, M. Lapinski, M. Francis, H. Hazin and P. Travassos (2022). "Global-scale environmental niche and habitat of blue shark (Prionace glauca) by size and sex: a pivotal step to improving stock management." Frontiers in Marine Science 9.
- **Duffy, L.M., Lennert-Cody, C.E.,** Olson, R.J., **Minte-Vera, C.V.,** and **Griffiths, S.P.** 2019. Assessing vulnerability of bycatch species in the tuna purse-seine fishery of the eastern Pacific Ocean. Fisheries Research, 219 150316.
- Fajardo-Yamamoto, A, Aalbers, S., Sepulveda, C., Valero, J. L., Sosa-Nishizaki, O. 2022. Balancing the asymmetry of knowledge of the transboundary white seabass (Atractoscion nobilis) fishery resource:

- landings reconstruction along the west coast of the Baja California Peninsula. Regional Studies in Marine Science.
- Fiedler, P.C. and **Lennert-Cody, C.E.** 2019. Seasonal and interannual variations in the distributions of tuna-associated dolphins in the eastern tropical Pacific Ocean. *J. Cetacean Res. Manage.* 20: 67-79.
- Frisk, M. G., Dolan, T. E., McElroy, A. E., Zacharias, J. P., **Xu, H.**, & Hice, L. A. (2018). Assessing the drivers of the collapse of Winter Flounder: Implications for management and recovery. Journal of sea research, 141, 1-13.
- **Fuller, L., Griffiths, S.**, Olson, R., Galván-Magaña, F., Bocanegra-Castillo, N. and Alatorre-Ramírez, V. 2021. Spatial and ontogenetic variation in the trophic ecology of skipjack tuna, *Katsuwonus pelamis*, in the eastern Pacific Ocean. Marine Biology 168: 73.
- Gilman, E., Chaloupka, M., Dagorn, L., **Hall, M**., Hobday, A., Musyl, M., Picher, T., Poisson, F., Restrepo, V., Suuronen, P. Robbing Peter to Pay Paul; replacing unintended cross-taxa conflicts with intentional tradeoffs by moving from piecemeal to integrated fisheries bycatch management. January 2019. Rev Fish Biol. Fisheries Online Dec 2018
- **Griffiths, S.P.**; Allain, V.; Hoyle, S.D.; Lawson, T.A.; Nicol, S.J. 2018. Just a FAD? Ecosystem impacts of tuna purse-seine fishing associated with fish aggregating devices in the western Pacific Warm Pool Province. Fisheries Oceanography. 28: 94-112.
- Griffiths, S.P., Zischke, M.T., Van Der Velde, T., Fry, G., 2019. Reproductive biology and estimates of length and age at maturity of longtail tuna (*Thunnus tonggol*) in Australian waters based on histological assessment. Marine and Freshwater Research 70, 1419–1426. **Griffiths, S.P.**, Kesner-Reyes, K., Garilao, C., **Duffy, L.M.** and **Román, M.H.** 2019. Ecological Assessment of the Sustainable Impacts of Fisheries (EASI-Fish): a flexible vulnerability assessment approach to quantify the cumulative impacts of fishing in data-limited settings. Marine Ecology Progress Series 625: 89-113.
- Griffiths, S.P., 2020. Restricted vertical and cross-shelf movements of longtail tuna (*Thunnus tonggol*) in Australian waters as determined by pop-up archival tags. Marine Biology 167, 1-12.
- Griffiths, S.P., Leadbitter, D., Willette, D., Kaymaram, F., Moazzam, M., 2020. Longtail tuna, *Thunnus tonggol* (Bleeker, 1851): a global review of population dynamics, ecology, fisheries, and considerations for future conservation and management. Reviews in Fish Biology and Fisheries 30, 25–66.
- **Griffiths, S.P.** and Lezama-Ochoa, N. 2021. A 40-year chronology of spinetail devil ray (*Mobula mobular*) vulnerability to eastern Pacific tuna fisheries and options for future conservation and management. Aquatic Conservation: Marine and Freshwater Ecosystems: 31, 2910-2925.
- Hamel, O. S., Ianelli, J. N., **Maunder, M. N.,** Punt, A. E. 2023. Natural mortality: Theory, estimation and application in fishery stock assessment models. Fish. Res. 261, 106638.
- Harrison, A.L., Costa, D.P., Winship, A.J., Benson, S.R., Bograd, S.J., Antolos, M., Carlisle, A.B., Dewar, H., Dutton, P.H., Jorgensen, S.J., Kohin, S., Mate, B.R., Robinson, P.W., **Schaefer, K.M.**, Shaffer, S.A., Shillinger, G.L., Simmons, S.E., Weng, K.C., Gjerde, K.M., Block, B.A. 2018. The political biogeography of migratory marine predators. Nature Ecology & Evolution, 2(10), p.1571.
- Heuer, R.M., Wang, Y., Pasparakis, C., **Scholey, V., Margulies, D.**, Grosell, M. 2020. Effects of elevated CO2 on yellowfin tuna (*Thunnus albacares*) early life stage respiration and ammonia excretion. Journal of the Federation of American Societies for Experimental Biology 34(S1): 1-1. 10.1096/fasebj.2020.34.s1.09653.
- Hoyle, S.D., **Maunder, M.N.**, Punt, A.E., Mace, P.M., Devine, J.A., A'mar, Z.T. 2022. Preface: Developing the next generation of stock assessment software. Fish. Res. 246, 106176

- Hoyle, S.D., Williams, A.J., **Minte-Vera, C.V. Maunder, M.N.** 2023. Approaches for estimating natural mortality in tuna stock assessments: Application to global yellowfin tuna stocks. Fish. Res. 257, 106498.
- Kwan, G.T., Wexler, J.B., Wegner, N.C., Tresguerres, M. 2019. Ontogenetic changes in cutaneous and branchial ionocytes and morphology in yellowfin tuna (*Thunnus albacares*) larvae. Journal of Comparative Physiology B 189:81–95 (https://doi.org/10.1007/s00360-018-1187-9).
- **Lennert-Cody, C. E., J. Lopez and M. N. Maunder** (2023). "An automatic purse-seine set type classification algorithm to inform tropical tuna management." Fisheries Research 262: 106644.
- Lennert-Cody, C.E., McCracken, M., Siu, S., Oliveros-Ramos, R., Maunder, M.N., Aires-da-Silva, A., Miguel, Carvajal Rodrigues, J. M., Opsomer, J. 2022. Single-cluster sampling designs for shark catch size composition in a Central American longline fishery. Fisheries Research 251 (2022) 106320. https://doi.org/10.1016/j.fishres.2022.106320
- **Lennert-Cody, C.E., Maunder, M.N., Román, M.H., Xu, H.,** Minami, M., **Lopez, J.** 2020. Cluster analysis methods applied to daily vessel location data to identify cooperative fishing among tuna purseseiners. Environmental and Ecological Statistics 27: 649-664.
- **Lennert-Cody, C.E.**, Clarke, S.C., **Aires-da-Silva, A., Maunder, M.N.**, Franks, P.J.S., **Roman, M.**, Miller, A.J., Minami, M. 2019. The importance of environment and life stage on interpretation of silky shark relative abundance indices for the equatorial Pacific Ocean. Fisheries Oceanography 28(1): 43-53.
- **Lennert-Cody, C. E.,** Buckland, S. T, Gerrodette, T., Webb, A., Barlow, J., Fretwell, P., **Maunder, M. N.**, Kitakado, T., Moore, J. E., **Scott, M. D.**, Skaug, H. J. 2018. Review of potential line-transect methodologies for estimating abundance of dolphin stocks in the eastern tropical Pacific. Journal of Cetacean Research and Management, 19: 9-21.
- **Lennert-Cody, C.E.** Moreno, G., Restrepo, V., **Román, M.H.**, **Maunder, M.N.** 2018. Recent purse-seine FAD fishing strategies in the eastern Pacific Ocean: what is the appropriate number of FADs at sea? ICES Journal of Marine Science 75 (5), 1748-1757.
- **Lennert-Cody, C.E.**, McCracken, M., **Siu, S.**, **Oliveros-Ramos, R.**, **Maunder, M.N.**, ... 2022. Single-cluster systematic sampling designs for shark catch size composition in a Central American longline fishery. Fish. Res. 251, 106320
- **Lennert-Cody, C. E., Lopez, J., Maunder, M. N.** 2023. An automatic purse-seine set type classification algorithm to inform tropical tuna management. Fish. Res. 262, 106644.
- **Lezama-Ochoa, N; Hall,M; Roman,M; Vogel, N.** Spatial and temporal distribution of mobulid ray species in the eastern Pacific Ocean ascertained from observer data from the tropical tuna purse-seine fishery. 2019. Springer Nature B.V.pdf Online Dec 2018
- Lin, C.-Y., Wang, S.-P., Chiang, W.-C., Griffiths, S., Yeh, H.-M., 2021. Ecological risk assessment of species impacted by fisheries in waters off eastern Taiwan. Fisheries Management and Ecology 27, 345-356.
- Maunder, M.N., Deriso, R.B., Schaefer, K.M., Fuller, D.W., Aires-da-Silva, A.M., Minte-Vera, C.V., Campana, S.E. 2018. The growth cessation model: a growth model for species showing a near cessation in growth with application to bigeye tuna (*Thunnus obesus*). Marine Biology (2018) 165:76.
- **Maunder M.N.**, Thorson, J.T. 2019. Modeling temporal variation in recruitment in fisheries stock assessment: A review of theory and practice. Fisheries Research. 217: 71-86.
- **Maunder, M.N.**, Thorson, J.T., **Xu, H.**, **Oliveros-Ramos, R.**, ... 2020. The need for spatio-temporal modeling to determine catch-per-unit effort based indices of abundance and associated composition data for inclusion in stock assessment models. Fish. Res. 105594.

- **Maunder, M.N.** 2022. Stock-recruitment models from the viewpoint of density-dependent survival and the onset of strong density-dependence when a carrying capacity limit is reached. Fis. Res. 249, 106249
- **Maunder, M.N.**, Hamel, O.S., Lee, H-H., Piner, K.R., Cope, J.M., Punt, A.E., Ianelli, J.N., Castillo-Jordan, C., Kapur, M.S., 2023. A review of estimation methods for natural mortality and their performance in the context of fishery stock assessment. Fish. Res. 257, 106489.
- Médieu, A., D. Point, T. Itai, H. Angot, P.J. Buchanan, V. Allain, **L. Fuller, S. Griffiths**, D.P. Gillikin, J.E. Sonke, L.-E. Heimbürger-Boavida, M.-M. Desgranges, C.E. Menkes, D.J. Madigan, P. Brosset, O. Gauthier, A. Tagliabue, L. Bopp, A. Verheyden, and A. Lorrain. 2022. Evidence that Pacific tuna mercury levels are driven by marine methylmercury production and anthropogenic inputs. Proceedings of the National Academy of Sciences 119(2): e2113032119.
- Minte-Vera, C.V., Maunder, M.N., Schaefer, K.M. Aires-da-Silva, A. M. 2019. The influence of metrics for spawning output on stock assessment results and evaluation of reference points: An illustration with yellowfin tuna in the eastern Pacific Ocean. Fisheries Research 217: 35-45.
- Minte-Vera, C.V. Maunder, M.N., Aires-da-Silva, A.M. 2021. Auxiliary diagnostic analyses used to detect model misspecification and highlight potential solutions in stock assessments: application to yellowfin tuna in the eastern Pacific Ocean. ICES Journal of Marine Science 78 (10), 3521-3537
- Moore, B.R., Bell, J. D., Evans, K.; Farley, J., Grewe, P. M., Hampton, J., Marie, A. D.; **Minte-Vera, C.**; Nicol, S.; Pilling, G. M. 2020. Defining the stock structures of key commercial tunas in the Pacific Ocean I: current knowledge and main uncertainties. Fisheries Research 230: 105525 https://doi.org/10.1016/j.fishres.2020.105525
- Moore, B.R., Adams, T., Allain, V., Bell, J.D., Bigler, M., Bromhead, D., Clark, S., Davies, C.; Evans, K., Faasili Jr, U., Farley, J., Fitchett, M., Grewe, P.M., Hampton, J. Hyde, J. Leroy, B., Lewis, A. Lorrain, A. Macdonald, J.I, Marie, A.D., **Minte-Vera, C.**, Natasha J., Nicol, S., Obregone, P., Peatman, T., Pecoraro, C., Phillip Jr, N.B., Pilling, G.M., Rico, C., Sanchez, C., Scott, R., Phillips, J.S., Stockwell, B., Tremblay-Boyer, L., Usu, T., Williams, A.J., Smith, N.. 2020. Defining the stock structures of key commercial tunas in the Pacific Ocean II: Sampling considerations and future directions. Fisheries Research, 230:105524
- Murua, H., **S. P. Griffiths**, A. J. Hobday, S. C. Clarke, E. Cortés, E. L. Gilman, J. Santiago, H. Arrizabalaga, P. de Bruyn, **J. Lopez, A. M. Aires-da-Silva** and V. Restrepo (2021). "Shark mortality cannot be assessed by fishery overlap alone." Nature 595(7866): E4-E7.
- Nataniel, A., P. F. M. Lopes, J. Lopez and M. Soto (2021). "Socio-ecological and economic aspects of tropical tuna fisheries in the Mozambique Channel." Fisheries Management and Ecology n/a(n/a).
- Nataniel, A., **J. Lopez** and M. Soto (2021). "Modelling seasonal environmental preferences of tropical tuna purse seine fisheries in the Mozambique Channel." Fisheries Research 243: 106073.
- Nataniel, A., M. G. Pennino, J. Lopez and M. Soto (2021). "Modelling the impacts of climate change on skipjack tuna (Katsuwonus pelamis) in the Mozambique Channel." Fisheries Oceanography n/a(n/a).
- Pasparakis, C., Wang, Y., Heuer, R.M., Zhang, W., Stieglitz, J.D., McGuigan, C.J., Benetti, D.D., Scholey, V.P., Margulies, D., Grosell, M. 2021. Ultraviolet avoidance by embryonic buoyancy control in three species of marine fish. Science of the Total Environment, https://doi.org/10.1016/j.scitotenv.2021.150542
- Pennino, M. G., S. Brodie, A. Frainer, P. F. M. Lopes, **J. Lopez**, K. Ortega-Cisneros, S. Selim and N. Vaidianu (2021). "The Missing Layers: Integrating Sociocultural Values Into Marine Spatial Planning." Frontiers in Marine Science 8(848).
- Pethybridge, H.; Choy, C.; Logan, J.; Allain, V.; Lorrain, A.; Bodin, N.; Somes, C.J.; Young, J.; Ménard, F.; Langlais, C.; **Duffy, L**.; Hobday, A.; Kuhnert, P.; Fry, B.; Menkes, C.; **Olson, R.** 2018. A global meta-

- analysis of marine predator nitrogen stable isotopes: Relationships between trophic structure and environmental conditions. Global Ecology and Biogeography. 27:1043-1055.
- Pons, M., J. T. Watson, **D. Ovando**, S. Andraka, S. Brodie, A. Domingo, M. Fitchett, R. Forselledo, M. Hall, E. L. Hazen, J. E. Jannot, M. Herrera, S. Jiménez, D. M. Kaplan, S. Kerwath, **J. Lopez**, J. McVeigh, L. Pacheco, L. Rendon, K. Richerson, R. Sant'Ana, R. Sharma, J. A. Smith, K. Somers and R. Hilborn (2022). "Trade-offs between bycatch and target catches in static versus dynamic fishery closures." Proceedings of the National Academy of Sciences 119(4): e2114508119.
- Punt, A.E., Dunn, A., Elvarsson, B., Hampton, J., ... **Maunder, M.N.**, ... 2020. Essential features of the next-generation integrated fisheries stock assessment package: A perspective. Fish. Res. 105617.
- Punt, A.E., Castillo-Jordán, C., Hamel, O.S., Cope, J.M., **Maunder, M.N.**, Ianelli, J.N., 2021. Consequences of error in natural mortality and its estimation in stock assessment models. Fish. Res. 233, 105759.
- Fujioka, K., Fukuda, H., Tei, Y., Okamoto, S., Kiyofuji, H., Furukawa, S., Takagi, J., Estess, E., Farwell, C.J., **Fuller, D.W**. and Suzuki, N., 2018. Spatial and temporal variability in the trans-Pacific migration of Pacific bluefin tuna (*Thunnus orientalis*) revealed by archival tags. Progress in Oceanography, 162, p. 52-65.
- Satoh, K., **Xu, H., Minte-Vera, C. V., Maunder, M. N.**, Kitakado, T. 2021. Size-specific spatiotemporal dynamics of bigeye tuna (Thunnus obesus) caught by the longline fishery in the eastern Pacific Ocean. Fish. Res. 243, 106065.
- **Schaefer, K.M. and Fuller, D.W.,** 2018. Spatiotemporal variability in the reproductive dynamics of skipjack tuna (*Katsuwonus pelamis*) in the eastern Pacific Ocean. Fish. Res. 209: 1-13.
- Schaefer, K.M., Fuller, D.W., Aires-da-Silva, A., Carvajal, J.M., Martinez, J. and Hutchinson, M.R., 2019. Post-release survival of silky sharks (*Carcharhinus falciformis*) following capture by longline fishing vessels in the equatorial eastern Pacific Ocean. Bull. Mar. Sci. 95(3):355-369.Sharma, R., Porch, C. E., Babcock, E. A., Maunder, M. N., Punt, A. E. 2019. Recruitment: Theory, estimation, and application in fishery stock assessment models. Fisheries Research. 217: 1-4.
- Schaefer, K.M., Fuller, D.W. and Chaloupka, M., 2021. Performance evaluation of a shallow prototype versus a standard depth traditional design drifting fish-aggregating device in the equatorial eastern Pacific tuna purse-seine fishery. Fish. Res. 233. 105763.
- Schaefer, K., Fuller, D., Castillo-Geniz, J.L., Godinez-Padilla, C.J., Dreyfus, M. and Aires-da-Silva, A., 2021. Post-release survival of silky sharks (*Carcharhinus falciformis*) following capture by Mexican flag longline fishing vessels in the northeastern Pacific Ocean. Fish. Res. 234. 105779.
- **Schaefer, K.M**. and **Fuller, D.W**., 2022. Spatiotemporal variability in the reproductive biology of yellowfin tuna (*Thunnus albacares*) in the eastern Pacific Ocean. Fish. Res. 248. 106225.
- **Schaefer, K.M.** and **Fuller, D.W.**, 2022. Horizontal movements, utilization distributions, and mixing rates of yellowfin tuna (*Thunnus albacares*) tagged and released with archival tags in six discrete areas of the eastern and central Pacific Ocean. Fish. Ocean. 31: 84-107.
- Sharma, R., Polina, L., Toshihide, K., Kell, L., Mosqueira, I, Kimoto, A.; Scott, R., **Minte-Vera, C.**, De Bruyn, P., Ye, Y. 2020. Operating model design in tuna Regional Fishery Management Organizations: Current practice, issues and implications. Fish and Fisheries, 21 (5): 940-961.
- **Stein, M., Margulies, D., Wexler, J.B., Scholey, V.P.**, Katagiri, R., Honryo, T., Sasaki, T., Guillen, A., Agawa, Y., Sawada, Y. 2018. A comparison of the effects of two prey enrichment media on growth and survival of Pacific bluefin tuna, *Thunnus orientalis*, larvae. Journal of the World Aquaculture Society, 49: 240-255.

- Sun, C.H., **Maunder, M.N.**, Pan, M., **Aires-da-Silva, A.**, **Bayliff, W.H.**, **Compeán, G.A.** 2019. Increasing the economic value of the eastern Pacific Ocean tropical tuna fishery: Tradeoffs between longline and purse-seine fishing. Deep Sea Research Part II: Topical Studies in Oceanography 169, 104621
- Tanaka, T., Honryo, T., Sawada, Y., **Margulies, D., Scholey, V., Wexler, J., Stein, M.**, Biswas, A., Takii, K. 2022. Biochemical changes occurring in yellowfin tuna eggs during embryonic development. Fishes 2022, 7, 62.
- Thorson, J.T., **Maunder, M.N.**, Punt, A.E. 2020. The development of spatio-temporal models of fishery catch-per-unit-effort data to derive indices of relative abundance. Fish. Res. 105611.
- Valencia-Gasti, J.A., Weber, E. D., Baumgartner, T., Durazo, R., **Lennert-Cody, C.E.** and McClatchie, S. 2018. Spring Spawning Habitat of Pacific Sardine in US and Mexican Waters. CalCOFI Reports 59: 79-85.
- Xu, H., Miller, T. J., Hameed, S., Alade, L. A., & Nye, J. A. (2018). Evaluating the utility of the Gulf Stream Index for predicting recruitment of Southern New England-Mid Atlantic yellowtail flounder. Fisheries oceanography, 27(1), 85-95.
- Xu, H., Thorson, J. T., Methot, R. D., & Taylor, I. G. (2018). A new semi-parametric method for autocorrelated age-and time-varying selectivity in age-structured assessment models. Canadian Journal of Fisheries and Aquatic Sciences, 76(2), 268-285.
- Xu, H., Lennert-Cody, C. E., Maunder, M. N., Minte-Vera. C. V. 2019. Spatiotemporal dynamics of the dolphin-associated purse-seine fishery for yellowfin tuna (*Thunnus albacares*) in the eastern Pacific Ocean. Fisheries Research, 213, 121-131.

Reports

- Clarke, S., Langley, A., **Lennert-Cody, C., Aires-da-Silva, A.,** and **Maunder, M**. 2018. Pacific-wide Silky Shark (*Carcharhinus falciformis*) Stock Status Assessment. Western and Central Pacific Fisheries Commission Document WCPFC-SC14-2018/SA-WP-08.
- **Duffy, L.; Griffiths, S.** 2018. Ecosystem Considerations. SAC-09-11. Inter-American Tropical Tuna Commission Scientific Advisory Committee Ninth Meeting. La Jolla, CA USA. 14–18 May 2018.
- **Fuller, L., Vogel, N., Griffiths, S., Roman, M., Lennert-Cody, C.** 2022. History of the IATTC bycatch data collection and description of the 'Bycatch database' for use in ecosystem and bycatch research. IATTC Special Report 25:1-70.
- **Griffiths, S.P.**; Kesner-Reyes, K.; Garilao, C.V.; **Duffy, L.; Roman, M.** 2018. Development of a flexible ecological risk assessment (ERA) approach for quantifying the cumulative impacts of fisheries on bycatch species in the eastern Pacific Ocean. SAC-09-12. Inter-American Tropical Tuna Commission Scientific Advisory Committee Ninth Meeting. La Jolla, CA USA. 14–18 May 2018.
- Griffiths, S.P., Fuller, L., 2019. An updated ecosystem model of the eastern tropical Pacific Ocean: analysis of ecological indicators and the potential impacts of FAD fishing on ecosystem dynamics SAC-10 INF-H. Inter-American Tropical Tuna Commission Scientific Advisory Committee Tenth Meeting. La Jolla, CA USA. 13–17 May 2019.
- Griffiths, S.P., Lezama-Ochoa, N., Román, M.H., 2019. Moving towards quantitative ecological risk assessment for data-limited tuna fishery bycatch: application of "EASI-Fish" to the spinetail devil ray (Mobula mobular) in the eastern Pacific Ocean. BYC-09-01. Inter-American Tropical Tuna Commission Working Group on Bycatch Ninth Meeting. La Jolla, CA USA. 11 May 2019.
- Griffiths, S.P., Wiley, B., 2019. Standardization of reporting formats and effort reporting for longline fisheries (Resolution C-11-08). Inter-American Tropical Tuna Commission Working Group on Bycatch Tenth Meeting. La Jolla, CA USA. 13-17 May 2019.

- Griffiths, S.P., Wallace, B., Swimmer, Y., Alfaro-Shigueto, J., Mangel, J.C., Oliveros-Ramos, R., 2020. Vulnerability status and efficacy of potential conservation measures for the east Pacific leatherback turtle (*Dermochelys coriacea*) stock using the EASI-Fish approach. 10th Meeting of the IATTC Working Group on Bycatch, 7 May 2020, La Jolla, California, USA. Document BYC-10 INF-B, 41.
- Griffiths, S.P., Lennert-Cody, C., Wiley, B., Fuller, L., 2021. Update on operational longline observer data required under resolution C-19-08 and a preliminary assessment of data reliability for estimating total catch for bycatch species in the eastern Pacific Ocean. 10th Meeting of the IATTC Working Group on Bycatch, 5 May 2021, La Jolla, California, USA. Document BYC-10 INF-D, 22.
- Phillips, B., Potts, J., Rigby, C., Allain, V., Nicol, S., Griffiths, S., 2021. Applying rapid risk assessment methods to bycatch in the WCPO. 17th Regular Session of the Scientific Committee of the Western and Central Pacific Fisheries Commission, 11–19 August 2021, Online meeting. Document WCPFC-SC17-2021/SC17-EB-IP-10.
- Griffiths, S.P., Fuller, L.M., Potts, J., Nicol, S., 2022. Vulnerability assessment of sharks caught in eastern Pacific Ocean pelagic fisheries using the EASI-Fish approach. 13th Meeting of the Scientific Advisory Committee of the IATTC, 16-20 May 2022, La Jolla, California, USA. Document SAC-13-11, 80.Hoyle, S.D., Maunder, M.N., A'mar, Z.T. 2020. Frameworks for the next generation of general stock assessment models: Report of the 2019 CAPAM workshop. New Zealand Fisheries Assessment Report. 2020/39
- Johnson, K.F., Punt, A.E. and **Lennert-Cody, C.E**. 2018. Report fo the workshop on methods for monitoring the status of eastern Tropical Pacific dolphin populations. IATTC Special Report 22.
- **Lennert-Cody, C.E., Aires-da-Silva, A., Maunder, M.N.** 2018. Updated stock status indicators for silky sharks in the eastern Pacific Ocean, 1994-2017. IATTC Document SAC-09-13.
- Margulies, D., Scholey, V.P., Mauser, E., Cusatti, S., Tejada, L., Wexler, J.B. Review of research at the Achotines Laboratory. IATTC Document SAC-10-18.
- Margulies, D., Scholey, V.P., Mauser, E., Cusatti, S., Wexler, J.B. Review of research at the Achotines Laboratory, IATTC Document SAC-11-16.
- Margulies, D., Scholey, V.P., Cusatti, S., Mauser, E., Wexler, J.B. Review of research at the Achotines Laboratory, IATTC Document SAC-12-15.
- **Maunder, M.N**. 2018. Updated indicators of stock status for skipjack tuna in the eastern Pacific Ocean. Pages 25-31 in IATTC Stock Assessment Report 19.
- Maunder, M.N., Xu, H., Minte-Vera, C., and Aires-da-Silva, A. 2018. Investigation of the substantial change in the estimated F multiplier for bigeye tuna in the eastern Pacific Ocean. IATTC Document SAC-09-INF-B.
- Maunder, M.N., Lennert-Cody, C.E., and Román, M. 2018. Stock status indicators for bigeye tuna in the eastern Pacific Ocean. Pages 18-24 in IATTC Stock Assessment Report 19
- **Maunder, M.N.** 2019. Updated indicators of stock status for skipjack tuna in the eastern Pacific Ocean. IATTC Stock Assessment Report 20: 41-50.
- Minte-Vera, C.V., Maunder, M.N., and Aires-da-Silva, A. 2018. Status of yellowfin tuna in the eastern Pacific Ocean in 2017 and outlook for the future. Pages 3-17 in IATTC Stock Assessment Report 19.
- Minte-Vera, C.V., Xu, H., and Maunder, M.N. 2019. Status of yellowfin tuna in the eastern Pacific Ocean in 2018 and outlook for the future. IATTC Stock Assessment Report 20: 3-18.
- Minte-Vera, C.V., Xu, H., and Maunder, M.N. 2019. Stock Status indicators for yellowfin tuna in the eastern Pacific Ocean. IATTC Stock Assessment Report 20: 19-32.

- Minte-Vera, C.V., Maunder, M.N., Xu, H., Valero, J.L., Lennert-Cody, C.E., and Aires-da-Silva, A. 2020. Yellowfin tuna in the eastern Pacific Ocean, 2019: Benchmark Assessment. Document SAC-11-07.
- Minte-Vera, C.V. 2021. 1st Technical Workshop on Swordfish: Report of the meeting. IATTC.
- Moreno, G; Murua, J; **Hall, M; Altamirano, E**; Cuevas, N; Grande, M; Moniz, I; Sancristobal, I; Santiago, J; Uriarte, I; Zudaire, I y Restrepo, V. 2018. Technical Report ISSF 19A. Workshop for the reduction of the impact of fish aggregating devices structure on the ecosystem.
- Murua, J., Moreno, G., Itano, D., **Hall, M**.., Dagorn, L., and Restrepo, V., 2018. ISSF Skippers Workshop Round 7. ISSF Technical Report 2018-01, International Seafood Sustainability Foundation, Washington, D.C., USA..pdf
- Oedekoven, C.S., Buckland, S.T., Marshall, L., and **Lennert-Cody, C.E.** 2018. Design of a survey for eastern tropical Pacific dolphin stocks. IATTC Document MOP-37-02.
- Scott, M.D.; Lennert-Cody, C.; Gerrodette, T.; Chivers, S.J.; Danil, K.; Hohn, A.A.; Duffy, L.M.; Olson, R.; Skaug, H.J.; Minte-Vera, C.V.; Fiedler, P.C.; Ballance, L.T.; Forney, K.A.; Ferguson, M.C.; Barlow, J. 2018. Data available for assessing dolphin population status in the eastern tropical Pacific Ocean. Inter-American Tropical Tuna Commission, Special Report 23:1-31.
- Valero, J.L., Aires-da-Silva, A., Maunder, M.N., and Lennert-Cody, C. 2018. Exploratory spatially-structured assessment model for bigeye tuna in the eastern Pacific Ocean. Pages 32-97 in IATTC Stock Assessment Report 19.
- **Valero, J.L., Aires-da-Silva, A., and Maunder, M.N.** 2019. Potential reference points and harvest control rules for dorado in the EPO. IATTC Stock Assessment Report 20: 51-88.
- Wang, S-P., **Maunder, M.N., Lennert-Cody, C.E., Aires-da-Silva, A**. 2018. CPUE standardization for bigeye tuna and yellowfin tuna caught by Taiwanese longline in the eastern Pacific Ocean. IATTC Document SAC-09-INF-F.
- Xu, H., Minte-Vera, C., Maunder, M.N., Aires-da-Silva, A. 2018. Status of bigeye tuna in the eastern Pacific Ocean in 2017 and outlook for the future. IATTC Document SAC-09-05.
- Xu, H., Lennert-Cody, C.E., Maunder, M.N., and Minte-Vera, C. 2018. Spatiotemporal dynamics of the dolphin-associated purse-seine fishery for yellowfin tuna in the eastern Pacific Ocean. IATTC Document SAC-09-09.
- Xu, H., Maunder, M.N., Lennert-Cody, C.E., and Román, M. 2019. Stock Status indicators for bigeye tuna in the eastern Pacific Ocean. IATTC Stock Assessment Report 20: 33-40.

Conference and workshop presentations

- **Buchalla, Y., Margulies, D., Scholey, V., Cusatti, S., Mauser, E., Wexler, J., Stein,** M. Prey selectivity, effect of light intensity on growth and survival, and diel feeding patterns of reared yellowfin tuna *Thannus albacares* larvae. Aquaculture 2022 Conference, San Diego, CA, USA, 1-5 March, 2022.
- **Duffy, L.; Griffiths, S.; Lennert-Cody, C.** 2018. Can we predict vulnerability of shark species in easternPacific Ocean tuna fisheries using environmental drivers and life history? PICES International Symposium: Understanding Changes in Transitional Areas of the Pacific, La Paz, Mexico. 24–26 April 2018.
- **Duffy, L.; Griffiths, S.; Lennert-Cody, C**. 2018. Can we predict vulnerability of shark species in eastern Pacific Ocean tuna fisheries using environmental drivers and life history? 69th Annual Tuna Conference, Lake Arrowhead, USA, 21–24 May 2018.
- **Griffiths, S.; Duffy, L.; Roman, M**. 2018. A flexible spatially-explicit ecological risk assessment approach for quantifying the cumulative impact of tuna fisheries on data-poor bycatch species caught in eastern

- Pacific Ocean transition areas. PICES International Symposium: Understanding Changes in Transitional Areas of the Pacific, La Paz, Mexico. 24–26 April 2018.
- **Griffiths, S.; Duffy, L.; Roman, M.** 2018. A flexible spatially-explicit ecological risk assessment approach for quantifying the cumulative impact of tuna fisheries on data-poor bycatch species caught in the eastern Pacific Ocean. 69th Annual Tuna Conference, Lake Arrowhead, USA, 21–24 May 2018.
- Griffiths, SP., Sepulveda, C.; Aalbers, S. 2020. Movements of swordfish (*Xiphias gladius*) in the northeastern Pacific Ocean as determined by electronic tags (2002-2019). ISC Billfish Working ISC Billfish Working Group Intercessional Workshop, 30 January-3 February 2020, National Taiwan University, Taipei, Taiwan.
- Kwan, GT, **Wexler, JB**, Wegner, NC, Tresguerres, M. 2018. Ontogenetic changes in cutaneous and branchial ionocytes and morphology in yellowfin tuna (*Thunnus albacares*) larvae. Proceedings of the 69th Tuna Conference, Lake Arrowhead, CA 21-24 May 2018.
- **Lennert-Cody, C.E.**, Clarke, S.C., **Aires-da-Silva, A., Maunder, M.N.**, Franks, P.J.S., **Roman, M.**, Miller, A.J., Minami, M. 2019. The importance of environment and life stage on interpretation of silky shark relative abundance indices for the equatorial Pacific Ocean. Symposium on Environmental Statistics 2019, Institute of Mathematical Statistics, Tokyo, Japan, March 25-26, 2019.
- **Lennert-Cody, C.E.**, Moreno, G., Restrepo, V., Lopez, J., **Román, M., Maunder, M.N**. Recent purse-seine FAD fishing strategies in the eastern Pacific Ocean: What is the appropriate number of FADs at sea? ISSF Side Event at IATTC Annual Meeting, August 24, 2018, San Diego, CA.
- Lennert-Cody, C.E., Maunder, M.N., Minte-Vera, C., Xu, H., Valero, J., Aires-da-Silva, A., Lopez, J. A Multivariate Tree-based Method for Exploring Stock Structure in Multiple Data Sets. CA CAPAM workshop on the development of spatial stock assessment models, La Jolla, USA, 1-5 October 2018.
- Margulies, D., Scholey, V.P., Mauser, E., Honryo, T., Wexler, J.B., Stein, M.S., Kurata, M., Katagiri, R., Agawa, Y., Sawada, Y. 2019. Laboratory-based comparative studies of the effects of environmental and climate variables on early life stages of yellowfin tuna and Pacific bluefin tuna in Panama and Japan. 43rd Annual Larval Fish Conference, Mallorca, Spain, 20-24 May, 2019.
- Margulies, D., Scholey, V., Cusatti, S., Mauser, E., Wexler, J. 2021. Review of research activities conducted at the IATTC's Achotines Laboratory from 2019-2021. Proceedings of the 71st Tuna Conference, Virtual Only, 18-20 May 2021.
- Margulies, D., Scholey, V., Cusatti, S., Buchalla, Y., Mauser, E., Wexler, J., Honryo, T., Kurata, M., Agawa, Y., Sawada, Y. 2022. Studies of growth and survival during the larval and early-juvenile stages of yellowfin tuna at the IATTC's Achotines Laboratory in Panama. 2022. Aquaculture 2022 Conference, San Diego, CA, USA, 1-5 March 2022.
- **Maunder, M.N.** 2018. Likelihood functions for including CPUE based indices of abundance in stock assessment. CAPAM workshop on the development of spatio-temporal models of fishery catch-per-unit-effort data to derive indices of relative abundance in La Jolla, CA, USA, February 26-March 2, 2018.
- **Maunder, M.N.**, Thorson, J.T., **Xu, H**. 2018. Using spatio-temporal models of tagging data to deal with incomplete mixing. CAPAM workshop on the development of spatial stock assessment models, La Jolla, USA, 1-5 October 2018.
- Mauser, E., Margulies, D., Scholey, V., Cusatti, S., Tejada, L., Wexler, J., Stein, M., Honryo, T., Katagiri, R., Kurata, M., Agawa, Y., Sawada, Y. 2019. Comparative analysis of the laboratory growth of yellowfin tuna *Thunnus albacares* and Pacific bluefin tuna *Thunnus orientalis* larvae, and growth of early-juvenile yellowfin reared in land based tanks and a sea cage. World Aquaculture Society Annual Meeting, New Orleans, LA, USA., 7-11 March, 2019.

- Mauser, E., Margulies, D., Scholey, V., Cusatti, S., Wexler, J., Stein, M. 2019. Review of recent research activities focused on yellowfin tuna (*Thunnus albacares*) at the IATTC's Achotines Laboratory. 70th Annual Tuna Conference, Lake Arrowhead, USA, 20-23 May, 2019.
- **Minte-Vera, C.V. Maunder, M., Aires-da-Silva, A.** Estimation of the abundance of yellowfin tuna in the eastern Pacific Ocean using fisheries-dependent data. 69th Annual Tuna Conference, Lake Arrowhead, USA, 21-24 May, 2018.
- **Román, M.** 2021. An electronic monitoring system (EMS) for tuna fisheries in the EPO: Structure, IATTC workplan, and pilot EM studies. 1st IOTC *Ad-Hoc* Working Group on the development of Electronic Monitoring Programme Standards (IOTC-2021-WGEMS01-01a). November 15 17, 2021.
- Román, M., Lopez, J., Aires-da-Silva, A., Pulvenis, J-F., Willey, B., Lennert-Cody, C. 2022. The IATTC-EMS in the EPO: Where we've come from and where we're going to. 72nd Annual Tuna Conference, California, USA. May 23-26, 2022.
- **Román, M.** 2022. Progress on an EMS for tuna fisheries in the EPO: Structure, IATTC workplan, and pilot EM studies. 2nd IOTC *Ad-Hoc* Working Group on the development of Electronic Monitoring Programme Standards (IOTC–2022–WGEMS02-01a_Rev1). June 13-15, 2022.
- Román, M., Lopez, J., Wiley, B. 2022. Regulatory Drivers for Electronic Monitoring Adoption: Lessons Learned from the IATTC to Foster EM Development. Global EM Symposium (GEMS), organized by The Pew Charitable Trusts. Honolulu, Hawaii. June 28-30, 2022.
- Román, M., Lopez, J., Moreno, G., Escalle, L., Hutchinson, M. 2022. Review of FAD impacts on sea turtles. ISSF workshop a workshop aiming towards reducing sea turtle entanglement in drifting Fish Aggregating Devices (FADs). Honolulu, Hawaii. October 24-27, 2022.
- **Scholey, V.P., Margulies, D., Mauser, E.** 2019. Research activities at the Inter-American Tropical Tuna Commission Achotines Laboratory. 43rd Annual Larval Fish Conference, Mallorca, Spain, 20-24 May, 2019.
- **Valero, J.L**. 2018. Modeling of EPO Tropical tunas and dorado. Shark-Tuna Stock Synthesis Workshop, La Jolla, Feb 21-23, 2018.
- **Valero, J.L**. 2018. Spatial models in Stock Synthesis. CAPAM workshop on the development of spatial stock assessment models, La Jolla, USA, 1-5 October 2018.
- **Valero, J.L.** 2018. Incorporating tagging data in Stock Synthesis. CAPAM workshop on the development of spatial stock assessment models, La Jolla, USA, 1-5 October 2018.
- **Valero, J.L.** 2018. Estrategias de ordenación: objetivos, estrategias y tácticas, RCE. Taller de entrenamiento, comunicación y evaluación de estrategias de ordenación para pesquerías de atunes en el OPO. San Diego, USA, 25-26 de agosto de 2018.
- **Valero, J.L**. 2018. Evaluación de estrategias de ordenación mediante simulación. Taller de entrenamiento, comunicación y evaluación de estrategias de ordenación para pesquerías de atunes en el OPO. San Diego, USA, 25-26 de agosto de 2018.
- **Valero, J.L., Minte-Vera, C**. 2018. Progress on MSE work at IATTC. MSE Communications Workshop, San Diego, 14-16 January 2018.
- **Valero, J.L., Minte-Vera, C**. 2018. Progress on MSE work at IATTC. Tuna RFMO Management Strategy Evaluation Working Group Meeting, Seattle, USA, 13-15 June 2018.
- Valero, J.L., Maunder, M. N., Haikun Xu, Minte-Vera, C., Lennert-Cody, C., Aires-da-Silva, A. 2018. Exploratory spatial stock assessment of Bigeye tuna (*Thunnus obesus*) in the EPO. CAPAM workshop on the development of spatial stock assessment models, La Jolla, USA, 1-5 October 2018.

- **Wexler, J** 2019. Tag-recapture oxytetracycline-marking experiments to investigate daily increment deposition rate in yellowfin otoliths. Workshop to evaluate bigeye and yellowfin tuna ageing methodologies and growth models in the Pacific Ocean 23-25 January, 2019 La Jolla, California, USA.
- **Wexler, J,** and **Griffiths, S.** 2019. A review of methods to determine prey consumption rates, gastric evacuation and daily ration of pelagic fishes: a precursor to experimental estimation for key predators in the eastern Pacific Ocean ecosystem. The 70th Tuna Conference, Lake Arrowhead, California USA, May 20-23, 2019.
- Wexler, J, Margulies, D., Scholey, V., Lennert-Cody, C., Stein, M., Frommel, A., Bromhead, D., Nicol, S., Hoyle, S., Williamson, J., Havenhand, J., Ilyina, T., Lehodey, P. 2018. The impact of ocean acidification on larval yellowfin tuna (*Thunnus albacares*) development. The 42nd Annual Larval Fish Conference, Victoria, British Columbia, Canada, June 24-28, 2018.
- Xu, H., Lennert-Cody, C.E., Maunder, M.N., and Minte-Vera, C. 2018. Spatiotemporal dynamics of the dolphin-associated purse-seine fishery for yellowfin tuna in the eastern Pacific Ocean. 69th Annual Tuna Conference, Lake Arrowhead, USA, 21–24 May 2018.
- Xu, H., Lennert-Cody, C.E., Maunder, M.N., and Minte-Vera, C. 2018. Spatiotemporal dynamics of yellowfin tuna in the eastern Pacific Ocean. CAPAM workshop on the development of spatio-temporal models of fishery catch-per-unit-effort data to derive indices of relative abundance in La Jolla, USA, February 26-March 2, 2018.
- Xu, H., Lennert-Cody, C.E., Maunder, M.N., Minte-Vera, C., Valero, J., Lopez, J., Schaefer, K., Fuller, F., Hampton, J., and Aires-da-Silva, A. 2018. Estimating the movement rate of bigeye tuna in the eastern Pacific Ocean. CAPAM workshop on the development of spatial stock assessment models, La Jolla, USA, 1-5 October 2018.

Awards

The Center for the Advancement of Population Assessment Methodology (CAPAM), cofounded by Mark Maunder of the IATTC staff, received the 2018 American Fisheries Society's (AFS) William E. Ricker Resource Conservation Award for improving the quantitative methods used in fisheries stock assessment.

PROJECTS COMPLETED SINCE PREVIOUS REPORT

PROJECT C.4.b: Long-term sampling program for shark catches of artisanal fisheries in Central		
America: Phase 1		
THEME: Data collection		
GOAL: C. Improve quality and expand coverage of data-collection programs		
TARGET: C.4. Artisanal longline fleet		
	EXECUTION: Stock Assessment Program	
Objectives	Conduct Phase 1 (1st year) of a long-term sampling program of shark catches by	
	artisanal fisheries in Central America, using sampling methods and logistics developed	
Daalaaaaaad	under the extended FAO-GEF project.	
Background	Assessment modelling for shark species in the EPO is severely hampered by a lack of	
	reliable data on shark catches.	
	Previous work by IATTC staff identified specific data gaps and data collection needs, including the critical need for catch data from Central American fisheries, some	
	components of which are believed generate a large fraction of the EPO catches of	
	sharks.	
	The FAO-GEF-funded project on developing sampling designs for the composition of	
	the shark catches by artisanal fisheries in Central America, supplemented with IATTC	
	capacity-building funds, was completed at the end of 2019.	
	This extended FAO-GEF project has generated, and continues to generate, a wealth of	
	information with which to develop sampling designs for various fleet components of	
	Central American coastal fisheries that land sharks (SAC-10-16).	
	However, no funding is available to implement a long-term sampling program using	
	the methodology developed under the FAO-GEF project.	
	Without data provided by a properly designed long-term sampling program for	
	Central American artisanal fisheries, the IATTC will not be able to meet the goal of	
	Resolution C-16-05 of EPO assessments of silky and hammerhead sharks.	
	Phase 1 of the long-term sampling program will provide the necessary extensive field	
	testing required to fine-tune sampling methodology, logistics and costs for Phase 2	
	(regular sampling).	
Relevance	Data collected under a long-term monitoring program based on fully-tested sampling	
for	designs will allow for development of stock status indicators and conventional	
management	assessments of key shark species	
Duration	21 months (April 1, 2020 – December 31, 2021)	
Work plan	2021: Implement the sampling designs developed under the extended FAO-GEF	
and status External	project. OSPESCA Control American national authorities	
collaborators	OSPESCA, Central American national authorities	
Deliverables	Sampling designs and logistical plans for estimating the species and size composition	
Deliverables	of shark catches in Central American artisanal fisheries.	
	IATTC-98-02c (2021): report on final sampling design methodology and costs.	
	THE SO OZE (2021). Teport on inial sampling design methodology and costs.	

PROJECT C.4.b: Long-term sampling program for shark catches of artisanal fisheries in Central

America: Phase 1
Updated: May 2022

Progress summary for the reporting period:

March- 2020 to March 2021

The COVID-19 quarantine resulted in a 5-month delay to start this project (March to July 2020).

After issues related to the pandemic were resolved, the sampling program began in August 2020, at which point 14 sampling technician and two data editors were hired.

After January 2021, the sampling methodology changed, and field workdays increased as COVID-19 restrictions were reduced and businesses such as hotels and restaurants on shore opened.

As of the beginning of March 2021, a total of 1,300 vessels were sampled. The samples contained a total of 1,986 fish, of which 49% were sharks and 28% rays, the rest of the sampled fish were dorado, billfishes and tunas. Also reported were juveniles of manta species (Fam. Mobulidae), pregnant thresher sharks, and others.

New task: with the collaboration project between The Manta Trust, The Monterey Bay Aquarium, The Conservation Action Lab at University of California Santa Cruz, and the Inter-American Tropical Tuna Commission (**Project M.2.c**), opportunistic tissue sampling started in March 2021 for mantas and devil rays to better understand their population structure.

April-June 2021

Around 1,000 records were collected in this period. The most important species group reported was sharks (53%), followed by rays (24%), dorado (11%), billfishes (4%), and tuna (7%). The main shark species were silky sharks and hammerhead sharks.

65 tissue samples were collected for mantas and devil rays in Nicaragua (85%), Guatemala (15%); all samples from Nicaragua were delivered to the Conservation Action Lab at the University of California Santa Cruz (UCSC).

July-September 2021

As of September 2021, a total of 4,190 samples were registered. The number of samples in this period was higher than at the beginning of the project (>1,200 samples). As a result, the catches of dorado and rays increased to 18% and 26%, respectively, and shark catches decreased by 42%.

77 tissue samples were collected for mantas and devil rays in Nicaragua and were delivered to UCSC for analysis.

October-December 2021

- The number of records decreased in this period (<800 samples). The catches of sharks and rays decreased compared to the last period, to 33% and 19% respectively, but dorado catches increased (30%).
- A total of 4,964 samples were registered; these data were distributed in order of the number of samples: Nicaragua (38%), Panama (28%), Guatemala (14%), El Salvador (13%), and Costa Rica (6%). The countries with the highest distribution of large pelagic catches was Nicaragua (61% sharks, 24% dorado, 11% billfishes, and 4% tuna); followed by Costa Rica (64% sharks, 20% dorado, and 8% billfishes and tuna); El Salvador (69% sharks, 15% dorado, 11% billfishes and 5% tuna); Guatemala (82% sharks, 10% dorado, 1% billfishes and 6% tuna); and the catch of sharks and related species in Panama had the least interaction with others large pelagic species (97% sharks, 1% dorado, and 1% tuna).

- Because the project was nearing completion (December 2021), sampling days were reduced in the last month. The sampling technicians worked in the field until 15 December. The remaining days were used to prepare the final report.
- All the tissue samples from Nicaragua and Guatemala have been sent to UCSC for analysis. The staff is in process of obtaining CITES permits to export the samples from Ecuador at the moment.

Challenges and key lessons learnt

Due the pandemic, numerous issues were encountered related to all data collection, which varied by country; in particular, there was a ban on fishing activity in areas with the potential for a high density of fishers and buyers. Also, size composition sampling had to be suspended to avoid close contact between fishers an samplers. However, these issues were overcome as the COVID-19 pandemic regulations became less restrictive, so sampling days and biometric data collection increased.

The effects of the pandemic are evident, with the number of *pangas* changing considerably at many sites. Although 2020–2021 catch rate data are still being analyzed, preliminary results indicate that sites where catches of silky shark and hammerhead sharks were identified from the fisher interviews in 2019 as primary and secondary sites seem to actually operate as tertiary sites (no catch of those sharks) or vice-versa.

Reports/publications/presentations

Lennert-Cody, C.E., Mccracken, M., Siu, S., Oliveros-Ramos, R., Maunder, M.N., Aires-da-Silva, A., Carvajal Rodríguez, J.M., Opsomer, J., Barros, P., 2022. Single-cluster systematic sampling designs for shark catch size composition in a Central American longline fishery. Fisheries Research 251 (2022) 106320, p. 14. https://doi.org/10.1016/j.fishres.2022.106320

Oliveros-Ramos, R., Lennert-Cody, C.E., Siu, S., Salaverría, S., Maunder, M.N., Aires-da- Silva, A., 2019. Pilot study for a shark fishery sampling program in Central America. Inter-Am. Trop. Tuna Comm. Doc. SAC-10-16.

Oliveros-Ramos, R., Lennert-Cody, C.E., Siu, S., Salaverría, S., Maunder, M.N., Aires-da-Silva, A., Carvajal Rodríguez, J., 2020. Pilot study for a shark fishery sampling program in Central America. Inter-Am. Trop. Tuna Comm. Doc. SAC-11-13.

Comments:

The project concluded in December 2021. Unfortunately, it was not possible to obtain financial support from the Members for its continuation.

PROJECT D.2.a: Pilo	t study of electronic monitoring (EM) of the activities and catches of purse-seine
vessels	totally of closer one monitoring (int) of the determines and cutoffee of parise semi-
THEME: Data collect	tion
GOAL: Investigate u	se of new technologies (pilot studies)
TARGET: D.2 Electro	onic monitoring
EXECUTION : Bycatcl	h and Gear Technology group
Objectives	A proof-of-concept study to evaluate the types of data that can be reliably
	collected by electronic monitoring (EM) on Class 1-5 purse-seine vessels.
Background	Fisheries management and assessments require complete catch and bycatch
	information.
	Logbook data for Class 1-5 vessels provide basic catch information for target
	species, but no information on tuna discards and incomplete information on
	catches of non-target species.
	EM systems may provide cost-effective and practical solutions.
Relevance for	Better-quality and higher-resolution data on catches and discards of target and
management	non-target species by unobserved purse-seine vessels would improve the staff's
	stock assessments and management advice
Duration	23 months
Work plan and	2018: January-February: Identify EM capabilities from manufacturers.
status	March-May: Survey of infrastructure configuration and fishing operations of small vessels. Identify candidate vessels; purchase EM equipment.
	June 2018-January 2019: collect EM and observer data on small purse-seine
	vessels.
	2019: February-April: process EM data.
	May-August: Statistical comparisons of EM and observer data; write project
	report.
	September-November: if proof-of-concept warranted, development of a
	sampling design for a pilot study using EM aboard small purse-seine vessels.
External	Collaboration of fishing industry, observers and technology companies is
collaborators	essential.
Deliverables	May 2018: Progress report to SAC-09 meeting.

PROJECT D.2.a: Pilot study of electronic monitoring (EM) of the activities and catches of purse-seine vessels

Updated: May 2022

Progress summary for the reporting period:

Since the previous report (Oct 2020), the IATTC staff in combined effort with Digital Observer Services (DOS) has been generating and analyzing EM data; to date, the resulting EM-data from 22 fishing trips have been analyzed (12 trips IATTC; 10 trips DOS). Also, the EM standards document (SAC-11-10) was presented in the SAC.

Progress will be reported at SAC-12, including a condensed document with the staff recommendation to the CPCs on the minimum standards for EM (EMS-01-01), and the workplan for the implementation of EM in the EPO (EMS-01-02).

Progress summary for the reporting period:

2020:

June: IATTC staff started generating EM-data for all four participant vessels.

October: IATTC staff presented the document on minimum standards for EM (<u>SAC-11-10</u>) for tuna fishery, including purse-seine vessels.

2021:

January - March:

Produced and analyzed EM-data for 22 fishing trips.

Write project report.

April:

EM workshop to discuss the document <u>SAC-11-10</u> and minimum standards for data collecting based on the results of this project.

May:

Submit the final report of the project.

Presented a draft for final minimum standards recommendations (document <u>EMS-01-01</u>) and a workplan to present revised standards on the purse-seine fishery, based on the results of the project, as part of the implementation of an EMS in the region (document <u>EMS-01-02</u>).

Challenges and key lessons learnt

COVID-19 pandemic delayed the review of EM-data for 3 months. The delay was mitigated by subcontracting DOS for generation of EM data.

Reports/publications/presentations

May 2019:

Progress report presented at SAC-10.

SAC-10-12 Electronic monitoring of purse-seine vessel activities and catches

July 2019:

Presentation: *Progress of electronic monitoring testing in the Eastern Pacific*. Side event hosted by the ISSF at 94th Meeting of the IATTC.

October 2019:

Participation: SPC/FFA/PNAO DCC Longline Electronic Monitoring (EM) Planning Workshop. Honiara, Solomon Islands. To gain and share experiences on EM with other RFMOs. Participation sponsored by The Pew Charitable Trusts.

October 2020:

Progress report at SAC-11

Proposal for minimum standards in EM for the EPO (SAC-11-10).

March 2021

Project terminated.

April 2021

An EM workshop was held to discuss the document <u>SAC-11-10</u>, to present a compilation of the EMS recommendations, and to present a workplan for EMS implementation.

May 2021

Progress report at SAC-12.

EM sampling coverage and EM data review rates analyses for the purse-seine fishery.

Comments:

For Class-6 vessels, the objective is to assess which activities of the on-board observers can be performed by EM (Project <u>D.2.c</u>, now combined with this project).

PROJECT E.1.a:	Evaluate potential improvement of growth model for bigeye in the EPO based on
presumed ann	uli counts from otoliths of large fish
THEME: Life-hi	story studies for scientific support of management
GOAL: E. Life h	istory, behavior, and stock structure of tropical tunas
TARGET: E.1. A	ge and growth of tropical tunas
EXECUTION : B	ology and Ecosystem Program
Objectives	Evaluate the potential improvement in accuracy of the growth model for bigeye in the
	EPO resulting from including more age-at-size data for large fish
Background	Growth model for bigeye is based on validated counts of daily otolith increments,
	corroborated by extensive tagging data, but age-at-size data for larger fish (150-200
	cm) are lacking
	High-confidence tagging data for bigeye >150 cm are limited
	The National Research Institute for Far Seas Fisheries (NRIFSF) of Japan's collections of
	otoliths from large bigeye captured in the EPO are now available for evaluating age
	estimates from counts of presumed annuli
Relevance	Improving the accuracy of the bigeye growth model, particularly for larger fish, would
for	help resolve some of the uncertainty regarding the status of the stock, and improve
management	the framework on which management advice is based
Duration	24 months; initiated November 2017
Work plan	Fish Ageing Services (FAS) in Australia counted annuli on 140 pairs of bigeye otoliths
and status	from up to 20 fish within each 10 cm length interval between 110 and 200 cm and
	estimated the ages of the fish
	FAS age estimates for 110-150 cm fish will be compared to published age-at-size data
	Growth rates for 150-180 cm fish based on EPO tagging data will be compared with
	growth rates based on the FAS age estimates.
	Age estimates from otoliths of 150-200 cm fish will be combined with the existing
	data set and used in an integrative growth model.
External	NRIFSF, Japan
collaborators	
Deliverables	Presentation for SPC-OFP bigeye pre-assessment workshop, 2018
	Potential update of bigeye growth model for use in stock assessments

PROJECT E.1.a: Evaluate potential improvement of growth model for bigeye in the EPO based on presumed annuli counts from otoliths of large fish

Updated: June 2019

Progress summary for the reporting period

Annual and daily increment counts from 70 otolith pairs, from fish 80-150 cm from the South EPO, were compared.

The daily increment counts were compared to decimal ages for 133 fish 112-207 cm from the South EPO.

Decimal ages for fish > 150 cm were compared with the integrated growth model for fish from the EPO, including high-confidence tagging data for fish 150-201 cm.

Challenges and key lessons learnt

The decimal age estimates based on the 70 otolith pairs are greater for fish 130-150 cm than those based on daily increment counts.

Distinguishing annual increments is problematic.

For fish 120-150 cm from the South EPO, the decimal age estimates are on average 1.3 years greater than the age at length for fish from the equatorial EPO estimated by the integrated growth model. For fish 150-200 cm from the South EPO, the adjusted annual increment counts estimate age at length 2.4 years greater, on average, than the integrated growth model for the equatorial EPO. These results indicate that the annual age estimates should not be included in a new integrated growth model for bigeye in the EPO.

Reports/publications/presentations

Schaefer, K., Fuller, D., and Satoh, K. Abstract *in* Report of the workshop on age and growth of bigeye and yellowfin tunas in the Pacific Ocean, 23-25 January 2019, La Jolla, USA



DDOLECT C 2 kg	Manual - b - a - b - a - a - difference - a - in bi a - b - a - a - a - bi a - a - a - b - a - a - a - a	
PROJECT E.2.b: Workshop to evaluate differences in bigeye tuna age estimation methods and		
resulting growth models utilized in current stock assessments by the IATTC and WCPFC		
THEME: Life history studies for scientific support of management		
GOAL: E. Life his	GOAL: E. Life history, behavior, and stock structure of tropical tunas	
TARGET: E.2. Co	nduct spatiotemporal research on the reproductive biology of tropical tunas	
EXECUTION : Bio	logy and Ecosystem Program	
Objectives	Resolve concerns about differences in age estimation methods and resulting growth	
	models used in bigeye tuna stock assessments by IATTC and WCPFC	
Background	Although there are documented differences in the life history characteristics of the	
	bigeye stocks from the EPO and WCPO, the magnitude of the discrepancies in the	
	estimated length-at age data, growth models, and L_{∞} estimates used in the recent	
	IATTC and WCPFC stock assessments, along with the dramatic shift in stock status of	
	WCPO bigeye population is concerning. The estimated L_{∞} from the WCPO bigeye	
	growth model is 157 cm, unrealistically low, and is highly influential in the	
	assessment model and resulting stock status determination.	
Relevance for	Age and growth models and their estimates of L_{∞} are highly influential in assessing	
management	the status of bigeye in integrated assessment models	
Duration	2 days	
Work plan and	Workshop to be held in La Jolla, November 2018, or as soon as possible in 2019	
status		
External	SPC; CSIRO and FAS, Australia; FSFRL, Japan; PIFSC	
collaborators		
Deliverables	A workshop report to be shared with all interested parties	

PROJECT H.1.b: In	nprove the yellowfin tuna stock assessment	
THEME: Sustainable fisheries		
GOAL: H. Research and development of stock assessment models and their assumptions		
TARGET: H.1. Improve routine tropical tuna assessments		
EXECUTION : Stock	EXECUTION: Stock Assessment Program	
Objectives	Improve the yellowfin tuna stock assessment by exploring the use of an age-	
	structured length-based catch-at-age statistical model with a monthly time step	
Background	The assessment of yellowfin is conducted every year, using Stock Synthesis	
	There are inconsistencies between the indices based on CPUE for longline and	
	purse-seine sets on dolphins	
	Management quantities are sensitive to the longline CPUE data	
	The current assessment is no longer considered reliable for management advice	
	and stock status indicators are used instead	
	Recent advances in stock assessment modelling allow several important	
	improvements of the assessment model, with regard to a spatial stock assessment	
	model, growth curves, time-varying selectivity, recruitment assumptions, data	
	weighting, and diagnostics	
	A benchmark assessment is scheduled for 2020	
Relevance for	The stock assessment is used to provide management advice	
management	The duration of recommended seasonal closures is based on the multipliers of	
	fishing mortality (F) estimated in the bigeye and yellowfin assessments	
	Improvements in the yellowfin assessment will make the staff's management	
	advice more accurate and precise	
Duration	2018-2020	
Work plan and	2019: Explore different hypotheses to explain the difference between the indices	
status	of abundance, improve estimates of growth, re-evaluate the natural mortality	
	assumptions, apply data weighting, conduct diagnostic tests	
	2019: Workshop to finalize improvements to the longline CPUE and length-	
	composition data (Project H.1.e)	
	2020: Re-evaluate the model assumptions	
External		
collaborators	D //) / . CAC : . 2010	
Deliverables	Report(s) to SAC in 2019	
	Report to SAC in 2020	

PROJECT H.1.b: Improve the yellowfin tuna stock assessment

Updated: April 2021

Progress summary for the reporting period

Most of the research and analyses to improve the bigeye stock assessment (Project $\underline{\text{H.1.a}}$) is also applicable to yellowfin.

Several workshops were conducted that highlighted other areas where the stock assessment of yellowfin could be improved

February 2018: <u>CAPAM workshop</u> on the development of spatio-temporal models of fishery catch-per-unit-effort data to derive indices of relative abundance.

October 2018: CAPAM workshop on the development of spatial stock assessment models.

January 2019: <u>workshop</u> to evaluate bigeye and yellowfin tuna ageing methodologies and growth models in the Pacific Ocean.

February 2019: <u>workshop</u> to improve the longline indices of abundance of bigeye and yellowfin tunas in the EPO.

December 2019: An external review of the assessment of yellowfin tuna was held

May 2020: <u>Benchmark assessment</u> of yellowfin tuna November 2021: <u>IATTC-95-05</u> B. Yellowfin tuna (pag.50)

Challenges and key lessons learnt

Management quantities are sensitive to the longline index, and the research had to be refocused to address several issues identified with the assessment

Lessons learnt from work on the bigeye assessment are applicable to yellowfin

An additional workshop to finalize the work on improving the longline CPUE and length-composition data was needed (Project H.1.e), but was not funded. Thanks to the collaboration of Japan and Korea, the work was advanced and indices from longline data were obtained

The standardized indices by size class from purse-seine and longline data where still incompatible pointing towards spatial differences in abundance trends of the northwest area (purse-seine index) and the southeast area (longline index), consistent with the a more complex stock structure, than the high-mixing hypothesis.

The benchmark assessment was done by modelling several hypotheses, resulting in a reference set of 48 models.

Time and data constraints limited the stock structure scenarios that could be included in the risk analysis

Reports/publications/presentations

See links above for workshop reports and presentations

SAC-10 INF-F Evaluating inconsistencies in the yellowfin abundance indices

Xu et al., Fisheries Research 213

External review report

External review presentations

SAC-11-07 Benchmark assessment of yellowfin tuna

IATTC-95-05 B. Yellowfin tuna (pag.50)

Comments:

The <u>workplan for improving the bigeye assessment</u> was changed in 2019 to encompass both <u>bigeye</u> <u>and yellowfin tuna</u>

DDOIECT II 1 a. C	anatomet indicate of aboundaries and some seition data for language fleats	
	PROJECT H.1.e: Construct indices of abundance and composition data for longline fleets	
THEME: Sustainable fisheries		
GOAL: H. Research and development of stock assessment models and their assumptions		
· ·	TARGET: H.1. Improve routine tropical tuna assessments	
	k Assessment Program	
Objectives	Construct indices of relative abundance and length compositions from longline	
	data for yellowfin and bigeye, ideally using spatiotemporal models	
Background	Indices of relative abundance derived for longline CPUE data are the most	
	important piece of information in the bigeye and yellowfin stock assessments	
	Only Japanese data are currently used to create these indices	
	A workshop was held in February 2019 to understand the data from other CPCs	
	that could be used to improve the indices of abundance (WSLL-01)	
	Preliminary results on constructing indices on combined data were obtained	
	during the workshop	
	The resulting indices are needed for the benchmark assessments of bigeye and	
	yellowfin scheduled for 2020	
Relevance for	The indices have a direct impact on the stock assessment, and any improvements	
management	in the indices will directly improve management advice for bigeye and yellowfin	
Duration	18 months, starting June 2019	
Work plan and	Jun-Sep 2019: Preparatory work depending on the availability of operational level	
status	data	
	Oct-Dec 2019: Collaborative work and workshop	
	Jan- May 2019: Preparation of documents	
External	Scientists from Japan, Korea, Chinese Taipei, China	
collaborators	Invited researchers	
Deliverables	Indices of relative abundance	
	SAC documents	

PROJECT H.1.e: Construct indices of abundance and composition data for longline fleets

Updated: April 2021

Progress summary for the reporting period

This project was not funded but some activities took place:

Japanese (Dr. Keisuke Satoh) and Korean (Dr. Sung-Il Lee) scientists visited the IATTC for a second tome to continue the collaborative work

The longline indices of abundance by size class for bigeye and yellowfin tuna were obtained using spatiotemporal models. The indices were used in the benchmark assessment for bigeye tuna (<u>SAC-11-06</u>), in models for yellowfin tuna done in preparation for the <u>external review of the yellowfin tuna</u> assessment, and as indicators for both species (<u>SAC-11-05</u>)

One manuscript was prepared and submitted for publication in a peer-review journal

Challenges and key lessons learnt

The operational data essential for improving the assessment are not permanently available to the staff.

Matching size-composition and operational data for Japan proved difficult, and is not yet completed, the indices were obtained by modelling data aggregated into a 1° latitude by 1° longitude

Adding the data for Korea to the standardized indices proved difficult for two reasons:

the comparison with the Japanese data could not be done as operational data was only available to the staff when the scientists were present, and the visits took place in different times,

the aggregated data indicated that the two fleets may have different size distributions, but this differences may be due to changes in the sampling protocol (Japan changed from fishermen sampling to observer sampling after 2011, and after 2014 all measurement were taken by observers, Korean data include both fishermen and observer sampling, after 2013 a larger proportion of the data comes from observers), or small sample size (the observer coverage is less than 5%).

Reports/publications/presentations

SAC-11-06 Benchmark assessment for bigeye tuna

External review of the yellowfin tuna assessment

SAC-11-05 Indices used as indicators for yellowfin and bigeye tuna

Satoh et al, manuscript submitted

PROJECT I.3.a: Eva	aluate potential reference points for dorado in the EPO	
THEME: Sustainab	le fisheries	
GOAL: I. Test harvest strategies using management strategy evaluation (MSE)		
TARGET: I.3. Evaluation of harvest strategies for data-limited species based on stock status indicators		
EXECUTION : Stock	EXECUTION: Stock Assessment Program	
Objectives	Build upon the previous collaborative work and continue to develop dorado stock	
	assessment methodologies	
	Expand the MSE for dorado by evaluating alternative reference points and harvest	
	control rules.	
Background	Some Members of the IATTC are interested in obtaining MSC certification for their	
	dorado fisheries, and have requested guidance in developing of reference points	
	(RPs) and harvest control rules (HCRs).	
	Other Members are seeking guidance regarding data collection, research efforts,	
	and management options	
Relevance for	The results of the project, such as alternative estimates of stock status (e.g.	
management	assessments, depletion estimator), reference points, and harvest control rules,	
	could be used by the Commission, or by individual Members, in developing,	
	adopting, and subsequently modifying as necessary, a harvest strategy for dorado.	
Duration	6 months, starting January 2019	
Work plan and	Alternative RPs and HCRs will be evaluated, and their respective advantages and	
status	disadvantages will be discussed, to assist Members considering the	
	implementation of reference points and harvest control rules for dorado.	
	The performance of alternative assessment methods, HCRs and RPs will be	
	evaluated by simulation methods, using Stock Synthesis. Candidates for the	
	different components of a management strategy (data, assessment method, HCR,	
	RPs) and the performance measures to judge such strategies will be identified. Options will include minimum size limits, precautionary lower CPUE levels that	
	would trigger management actions. Alternative RPs will be developed with yield-	
	per-recruit considerations, as well as alternative expected reductions of	
	recruitment without fishing (R_0) and unfished biomass (B_0) .	
External	Work carried out by external contractor	
collaborators	Work carried out by external contractor	
Deliverables	List of candidate RPs and HCRs to be tested using a management strategy	
Zenterables	evaluation (MSE) framework;	
	Simulation study to evaluate candidate HCRs and RPs;	
	Written report summarizing the results; and presentation at SAC-10.	
·	The state of the s	

PROJECT I.3.a: Evaluate potential reference points for dorado in the EPO

Updated: May 2019

Progress summary for the reporting period

A review of potential reference points (RPs) and harvest control rules (HCRs) for dorado in the South EPO was conducted, using updated catch, CPUE, and size-composition data.

Challenges and key lessons learnt

This simulation study was delayed to accommodate work required for the bigeye assessment review in March 2019.

The lack of stock assessments for dorado in the South EPO is problematic, since determining RPs and HCRs depends on assessment estimates.

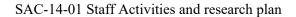
Obtaining complete and timely data is critical, given the dynamics of dorado and of the fishery, but this is not always easy.

Reports/publications/presentations

SAC-10-11 Potential reference points and harvest control rules for dorado in the EPO

Comments:

Project was completed



	valuate the post-release survival of silky sharks captured by longline fishing	
vessels in the equatorial EPO, using best handling practices		
THEME: Ecological impacts of fisheries: assessment and mitigation		
GOAL: M. Mitigating ecological impacts		
TARGET: M.2. Dev	TARGET: M.2. Develop best practices for release of bycatch species	
EXECUTION : Biolo	ogy and Ecosystem Program	
Objectives	Estimate the post-release survival of silky sharks captured by longline vessels in the	
	equatorial EPO, using archival tags	
Background	Apparent severe decline in the population of silky sharks in the EPO, based on	
	trends in standardized catch-per-unit-of-effort indices	
	Domestic longline fleets from Latin America conduct multi-species fisheries	
	including retaining silky sharks	
Relevance for	Resolution C-16-06 on conservation measures for silky sharks stipulates to improve	
management	handling practices for live sharks to maximize post-release survival	
Duration	2016-2018	
Work plan and	2016-2017: 40 total silky sharks were tagged and released with satellite tags, and	
status	the resulting data have been analyzed to estimate a post-release survival rate, ,	
	and evaluate movements, dispersion, and potential entanglement in FADs	
	2017: A final report for this project was submitted to the EU (funding source)	
	2018: A manuscript is in progress and will be submitted to a scientific journal	
External	INCOPESCA, Costa Rica; WWF, Ecuador; University of Hawaii	
collaborators		
Deliverables	Silky shark post-release survival rate following capture by longline vessels, using	
	best handling practices	
	Presentation of preliminary results at SAC-08	
	Manuscript for publication in a peer-reviewed scientific journal	

PROJECT M.2.a: Evaluate the post-release survival of silky sharks captured by longline fishing vessels in the equatorial EPO, using best handling practices

Updated: June 2019

Progress summary for the reporting period

Manuscript accepted for publication in the Bulletin of Marine Science.

Challenges and key lessons learnt

Reports/publications/presentations

Schaefer, K.M., Fuller, D.W., Aires-da-Silva, A., Carvajal, J.M., Martinez, J. and Hutchinson, M.R., 2019. Post-release survival of silky sharks (*Carcharhinus falciformis*) following capture by longline fishing vessels in the equatorial eastern Pacific Ocean. Bulletin of Marine Science.

PROJECT M.3.b: S	patial and temporal closures and the tradeoff between bycatch and target catches	
THEME: Ecological impacts of fisheries: assessment and mitigation		
GOAL: M. Mitigating ecological impacts		
TARGET: M.3. Conduct spatiotemporal analyses to identify areas of high bycatch/catch ratios		
EXECUTION : Bycar	EXECUTION : Bycatch Mitigation and Gear Technology Group	
Objectives	Explore the effectiveness of different types of spatial and temporal closures in	
	reducing bycatch with the lowest losses in target catch	
Background	A major impediment to ensuring fisheries sustainability is the impact of fishing	
	practices on non-targeted species, particularly bycatch of marine megafauna	
	Many bycatch mitigation measures have been developed to reduce the impact on	
	bycatch species. However, most of the measures have been designed to reduce	
	bycatch of only one species or group of species	
	Spatial and temporal closures are another common management measure to	
	reduce bycatch, although they have not been explored in detail in the region	
	A major concern about the efficacy of spatial and temporal closures is the	
	potential for fishing effort to be redistributed rather than reduced. As a result, it	
	creates a tradeoff between reduced fishing mortality inside protected areas or	
	seasons, and a potential increase in surrounding waters or open seasons	
	However, the effectiveness of permanent or dynamic area closures at reducing	
	multispecies bycatch is still an open question fur tuna purse seine fisheries in the	
	EPO	
Relevance for	Reducing bycatch while maintaining target species catch would make the purse	
management	seine fishery more selective and cleaner. In addition, managers will be provided	
	with the necessary information to start the conversation on different types of	
Dometical	spatial and temporal closures that could be applied in the region, if needed	
Duration	2020-2021	
Work plan and	Sep-Dec 2020: Data preparation and exploration; decide weights for key bycatch	
status	species and groups	
	Jan-Mar 2021: Run analysis and models	
	Apr-Jun 2021: Discussion of results and preparation of a manuscript for a peer-	
Futamal	reviewed journal	
External	University of Washington, School of Aquatic and Fishery Sciences	
collaborators	A manuscript for a page ravious journal	
Deliverables	A manuscript for a peer-review journal	
	Dissemination material for the Bycatch Working Group, likely in 2022	

PROJECT M.3.b: Spatial and temporal closures and the tradeoff between bycatch and target catches

Updated: May 2022

Progress summary for the reporting period

Jan-Sept 21: Run regional analyses for the purse seine observer data, by set type.

Sept 21-Jan 22: Discuss results and write scientific manuscript.

Challenges and key lessons learnt

Static spatial and temporal closures seem less effective to reduce bycatch than dynamic closures, particularly for highly mobile species.

The degree of bycatch reduction achievable for a certain quantity of target catch is related to the correlation in space and time between target and bycatch species. If the correlation is high, it is harder to find an area to reduce bycatch without sacrificing catch of target species.

The use of dynamic ocean management might be difficult to implement and enforce on many occasions. Nevertheless, dynamic approaches will be increasingly valuable in a constantly changing environment and underscore the need for more responsive and flexible regulatory mechanisms.

Reports/publications/presentations

A peer review publication and a presentation for BYC-11

Pons, M., J. T. Watson, D. Ovando, S. Andraka, S. Brodie, A. Domingo, M. Fitchett, R. Forselledo, M. Hall, E. L. Hazen, J. E. Jannot, M. Herrera, S. Jiménez, D. M. Kaplan, S. Kerwath, J. Lopez, J. McVeigh, L. Pacheco, L. Rendon, K. Richerson, R. Sant 'Ana, R. Sharma, J. A. Smith, K. Somers and R. Hilborn (2022). "Trade-offs between bycatch and target catches in static versus dynamic fishery closures." Proceedings of the National Academy of Sciences 119(4): e2114508119.

PROJECT O.1.c: A	review of methods to determine prey consumption rates, gastric evacuation and daily		
ration of pelagic fishes: a precursor to experimental estimation for key predators in the EPO			
	THEME: Interactions among the environment, the ecosystem, and fisheries		
GOAL: O. Improve our understanding of the EPO ecosystem			
TARGET: O.1. Cond	duct trophodynamic studies for defining key assumptions in EPO ecosystem models		
EXECUTION : Ecosystem Group			
Objectives	Review available methods to estimate prey consumption and gastric evacuation		
	rates and daily ration to reliably estimate the consumption biomass ratio (Q/B) for		
	tropical tunas and tuna-like fishes in ecosystem models being developed for the		
	EPO.		
	Recommend a reliable method(s) that is feasible, practical and cost-effective for		
	estimating Q/B for key predators in the EPO ecosystem.		
Background	Fisheries management strategies are increasingly considering impacts on		
	ecosystems supporting target tuna species. Tuna fisheries impact apex predators in marine ecosystems and have the potential to disrupt ecosystem structure and		
	function.		
	Ecosystem models, such as Ecopath with Ecosim, are being increasingly used to		
	explore and forecast the potential effects of fishing and climate on marine		
	ecosystems.		
	A key parameter in such models is Q/B. However, this highly influential parameter		
	can be difficult to estimate experimentally, especially for large pelagic fishes.		
	A review of methods to estimate Q/B is required to determine which methods are		
	feasible for parameterizing ecosystem models.		
Relevance for	The Antigua Convention requires the IATTC to consider the ecological impacts of		
management	tuna fisheries in the EPO. The SSP details the development of a spatially-explicit		
	ecosystem model of the EPO. Without reliable estimates of Q/B for key species in		
	the EPO ecosystem, the ecosystem model will produce unreliable results that will		
	be of little use for tactical or strategic fisheries management.		
Duration	3 years		
Work plan and	Jan–Mar 2019: Collate all available literature on methodologies used to estimate		
status	prey consumption and Q/B in marine fishes, with an emphasis on predatory pelagic fishes.		
	Mar–Apr 2019: Write a comprehensive literature review of methods to estimate		
	Q/B and make recommendations as to which method(s) may be useful for IATTC to		
	use in the future.		
	May 2019: Present the review document at SAC-10 and at the 70 th Tuna		
	Conference		
	Jun-Dec 2019: Revise the review document for submission to a peer-reviewed		
	scientific journal.		
	Jan-June 2020: Simulations and sensitivity analyses of a bioenergetics model for		
	inclusion in the review document.		
	July-Dec 2020: Proposal considerations for consumption and gastric evacuation		
	experiments of dolphinfish. Refinement of input parameters for several predatory		
	species and development of a new age-structured consumption model.		
	Jan-May 2021: Continued development of the consumption model; simulations		
	and uncertainty analyses.		

External	University of Miami for proposed laboratory experiments
collaborators	
Deliverables	Information paper for SAC-10
	Publish the literature review in an international scientific journal.

PROJECT O.1.c: A review of methods to determine prey consumption rates, gastric evacuation and daily ration of pelagic fishes: a precursor to experimental estimation for key predators in the EPO

Updated: May 2022

Progress summary for the reporting period

- Review manuscript revised to update method descriptions in text and tables.
- Yellowfin tuna feeding, growth, metabolic, and reproductive data were compiled as input data for bioenergetics models using Fisheries Bioenergetics 4.0 software to examine consumption rates/energy requirements based on variations in biological/physical parameters.
- tuna.
- Limitations of the software to estimate parameter uncertainty and variability in consumption/daily ration estimates prompted development of a custom age-structured bioenergetics model at the individual and population levels.
- Model equations and VBA code complete for yellowfin; refinement of variance parameter estimates and equations for active metabolic rate (i.e. estimates of minimum and average swim speeds) continues.
- Modifications to all model input files complete and sensitivity analyses in progress.
- Life history data on dolphinfish and skipjack compiled for consumption model development.

Challenges and key lessons learnt

Significant challenges were encountered learning the new software and its limitations. As a result, a custom model was required to be built, which has delayed the work, but greatly improved the quality of the analyses.

Proposals to conduct gastric evacuation experiments, the sampling for predator/prey caloric values and additional experiments to refine bioenergetics parameters were delayed due to the pandemic.

Reports/publications/presentations

- Document SAC-10 INF-E, May 13-17, 2019; Internal summary report of Fisheries Bioenergetics 4.0 modeling simulations to estimate consumption of yellowfin tuna, *Thunnus albacares*/70th Tuna Conference, May 20-23, 2019
- A draft manuscript for the scientific journal, *Reviews in Fish Biology and Fisheries*, will be submitted for review in September 2021.

Comments:

This project is a critical precursor to experimental work required to estimate values of the consumption/biomass ratio (Q/B) for an ecosystem model in development for the EPO.

PROJECT R.1.a: W	orkshop on training, communication and evaluation of management strategies for
tuna fisheries in the EPO	
THEME: Knowledge transfer and capacity building	
GOAL: R. Improve communication of scientific advice	
TARGET: R.1. Improve communication of the staff's scientific work to CPCs	
EXECUTION : Stock	Assessment Program
Objectives	Provide training and enhance communication between scientists and managers on management objectives, harvest strategies and management strategy evaluation (MSE).
Background	Several tuna RFMOs are strengthening communications among scientists, managers and other stakeholders throughout similar workshops, including an initial one for the EPO in Panama (2015). The IATTC Performance Review and Strategic Science Plan recommend improving knowledge sharing, human-institutional capacity building and communication of scientific advice.
Relevance for	Key elements of IATTC's management strategy, such as its harvest control rule and
management	reference points, along with alternatives, are being evaluated via MSE.
	Improving participation and communication among all stakeholders is important throughout the development, evaluation and implementation of a management strategy
Duration	Planning and organization: 1-2 weeks
	Workshop: 2 days (last quarter of 2018)
Work plan and	Form organizing committee to develop workshop agenda.
status	Develop/tailor workshop materials (preferably in Spanish) to EPO tuna-
	management needs.
	Likely topics: Objectives, tactics and strategies, Kobe plots, harvest control rules,
	reference points. MSE components, development and implementation.
	Logistics: Confirm presenters, host country (Ecuador has expressed interest),
	travel, venue, accommodations, invite Commissioners (mainly from coastal CPCs).
	Conduct workshop with a format of both presentations and hands-on sessions
	with MSE "toy" models to illustrate main points, issues, trade-offs, and foster
	dialogue among Workshop participants.
External	WWF; Ocean Outcomes; ISSF
collaborators	
Deliverables	Workshop report and associated materials

PROJECT R.1.a: Workshop on training, communication and evaluation of management strategies for tuna fisheries in the EPO

Updated: March 2019

Progress summary for the reporting period

• The workshop was conducted in August 2018.

Challenges and key lessons learnt

The full cycle of an MSE will need several iterations of dialogs with stakeholders.

Reports/publications/presentations

Presentations, glossary and workshop report available on request. Interactive application (in Spanish) illustrating major MSE features

Comments:

The workshop was very <u>well received</u>. The participants from other t-RFMOs and institutions (FAO, ISSF, WWF, *etc.*) with direct experience of MSE greatly enriched the discussions.

Project R.1.b:	Development, communication and evaluation of management strategies (MSE) for	
tropical tuna fisheries in the EPO involving managers, scientists and other stakeholders.		
Objectives	Continue support of IATTC Staff on technical development of MSE for tropical tunas.	
	Provide training and enhance dialogue / communication among scientists, managers	
	and other stakeholders regarding the MSE process for tropical tunas through the	
	facilitation of a series of workshops.	
	Elicit candidate reference points, harvest control rules, and performance measures from stakeholders to be tested in addition to the interim ones.	
Background	The Performance Review of the IATTC, the proposed Strategic Science Plan, and the SAC	
and	all recommended improving knowledge sharing, human- institutional capacity building	
statement of	and communication of scientific advice.	
the problem	MSE is a major objective of the IATTC and other organizations. Part of the MSE process	
	is highly technical and done by scientists. Another part, such as defining objectives,	
	performance metrics and candidate management strategies, requires input and	
	participation of managers and other stakeholders. Those two parts evolve in synergy.	
	Stakeholder participation throughout the MSE process is central to its success and will	
	be facilitated by the understanding of the MSE process, its components and by	
	strengthening the communication among scientists, managers and other stakeholders.	
	Initial workshops on MSE where held in 2015 and 2018 but were restricted to Latin-	
Vov	American developing countries and focus on understanding of the process.	
Key reference(s)	 Resolution C-16-02; <u>IATTC Review</u>; <u>CAF-05-04_Appendix-1</u>; <u>SAC-07-07h</u>; <u>SAC-08-05e(ii)</u>; <u>SAC-08-05e(iii)</u>; SAC-09 Recs 	
Relevance	Key elements of IATTC's current management strategy, such as its control rule and	
for	reference points, along with alternatives, are currently being evaluated via MSE.	
management	Technical support for better model development and relevance of the MSE results.	
	Workshops will improve scientists, managers and other stakeholder communication.	
	The current proposal will advance the MSE process for tropical tunas to assess the	
	performance of interim Harvest Control Rule (HCR) and alternatives.	
	Results will facilitate adopting a permanent HCR for tropical tunas as per Res. C-16-02	
Duration	18 months (from second half of 2019 through 2020). Continuation via	
Work-plan	Continue support of IATTC Staff on technical development of BET MSE.	
	Development/tailoring of MSE Workshop materials and online resources to EPO tropical	
	tuna fisheries including presentations and hands-on working sessions.	
	Conduct two Workshops in 2019 (Asia in English, Latin America in Spanish) with	
	managers and other stakeholders aiming to improve understanding of the MSE process, elicit objectives, performance metrics, alternative control rules, and risk.	
	Conduct two 2020 Workshops with managers and other stakeholders to show initial	
	results and gather feedback, plus a technical Workshop	
Collaborators	External contractor, other external tuna and communication experts	
Challenges	Need for continuing workshops to cover specific topics related to IATTC's MSE work.	
encountered	Turnover of commissioners and their staff makes important to revisit workshops.	
and	2 nd IATTC MSE Workshop postponed due to COVID pandemic, rescheduled as	
anticipated	videoconference during May 2021	
Deliverables	Reporting to SAC of MSE development, progress, and preliminary results.	
	1 st IATTC MSE Workshop conducted in December 2019, Workshop report and associated	
	training and online materials.	

DPOJECT T 1 at Ext	ornal ravious of higasa tuna assessment	
PROJECT T.1.a: External review of bigeye tuna assessment		
THEME: Scientific Excellence		
GOAL: T. Implement external reviews of the staff's research		
TARGET: T.1. Facilitate external reviews of stock assessments		
EXECUTION: Stock Assessment Program		
Objectives	Review the assessment model used for bigeye tuna	
	Improve the assumptions made in the assessment	
Background	The bigeye tuna stock assessment was last independently reviewed in 2010	
	Several issues have been identified in the stock assessment	
	The CAPAM workshop series has identified several modelling good practices that	
	should be incorporated into the bigeye tuna assessment	
	Major improvements to the stock assessment are underway, including modelling of	
	spatial structure	
	Review of the assessment is important to get external input into improving the	
	assessment	
Relevance for	The results of the bigeye assessment are used for management advice	
management	Improvements in the stock assessment will improve the management advice	
Duration	The project will extend over 2019, but the workshop will be a single week in Fall	
Work plan and	Early 2019: Identify review panel	
status	Mid 2019: Prepare documents describing major developments in the model	
	Fall 2019: Hold workshop	
	Fall 2019: Write workshop report	
External	Independent reviewers	
collaborators		
Deliverables	Workshop report	

PROJECT T.1.a: External review of bigeye tuna assessment

Updated: May 2019

Progress summary for the reporting period

The <u>review</u> was conducted in March 2019 by a panel of 7 independent reviewers

The panel identified several potential improvements to the assessment

Challenges and key lessons learnt

Several hypotheses were identified to explain the regime shift in recruitment, a few were able to substantially reduce the shift, but the cause could not be clearly identified

Reports/publications/presentations

Presentation at SAC-10

Documents prepared by the staff for the review

Report of the Review panel

PROJECT T.1.b: Ex	PROJECT T.1.b: External review of yellowfin tuna assessment		
THEME: Scientific Excellence			
GOAL: T. Implement external reviews of the staff's research			
TARGET: T.1. Facilitate external reviews of stock assessments			
EXECUTION : Stock Assessment Program			
Objectives	Review the assessment model used for yellowfin tuna		
	Improve the assumptions made in the assessment		
Background	The yellowfin tuna stock assessment was last independently reviewed in 2012		
	Several issues have been identified in the stock assessment		
	The CAPAM workshop series and research on the bigeye tuna assessment have		
	identified several modelling good practices that should be incorporated into the		
	yellowfin tuna assessment		
	Review of the assessment is important to get external input into improving the		
	assessment		
Relevance for	The results of the yellowfin assessment are used for management advice		
management	Improvements in the stock assessment will improve the management advice		
Duration	The project will extend over 2019, but the workshop will be a single week in		
	winter		
Work plan and	Mid-2019 identify review panel		
status	Fall 2019 prepare documents describing major developments in the model		
	Winter 2019 Hold workshop		
	Winter 2019 Write workshop report		
External	Independent reviewers		
collaborators			
Deliverables	Workshop report		

PROJECT T.1.b: External review of yellowfin tuna assessment		
Updated: May 2020		
Progress summary for the reporting period		
Review held December 2019		
Workshop report completed		
Challenges and key lessons learnt		
-No single model identified and multiple models need to be considered		
Reports/publications/presentations		
Workshop report		
Comments:		

DDOJECT V 4 VA	to the book of the control of the co	
PROJECT X.1.a: Workshop to advance spatial stock assessments of bigeye tuna in the Pacific Ocean		
THEME: Scientific excellence		
GOAL: X. Promote the advancement of scientific research		
TARGET: X.1. Continue the annual CAPAM workshops		
EXECUTION : Stock Assessment Program		
Objectives	Bring together researchers to present and discuss the development and	
	application of spatial stock assessments	
	Improve the bigeye tuna stock assessment	
Background	Properly accounting for the spatio-temporal distribution of both fishing	
	effort and fish abundance has been one of the largest sources of	
	uncertainty ignored in most stock assessments	
	Substantial progress has been made in both the statistical methodology and	
	the practical implementation (e.g. software) of spatial stock assessment	
	models	
	Tagging data show substantial directional movement of bigeye tuna in the	
	EPO.	
	The current stock assessment model for bigeye lacks spatial structure, and does	
	not explicitly take local depletion into account, thus resulting in apparent regime	
	shifts in the estimated recruitment.	
Relevance for	Knowledge gained from the workshop will be uses to improve the bigeye	
management	tuna stock assessment	
	Improvements in the bigeye assessment will improve management advice	
Duration	October 2018	
Work plan and	April 2018 – invite keynote speakers	
status	August 2018 – prepare background material	
	October 2018 – Conduct workshop	
	November 2018 – Write workshop report	
	May 2019 – report to SAC	
External		
collaborators		
Deliverables	Workshop report	

PROJECT X.1.a: Workshop to advance spatial stock assessments of bigeye tuna in the Pacific Ocean

Updated: May 2019

Progress summary for the reporting period

The <u>workshop</u> was held in October 2018, with 10 invited presentations and 18 contributed presentations

IATTC staff gave six presentations and conducted a tutorial on implementing spatial models in Stock Synthesis

Challenges and key lessons learnt

There are few examples of spatial models used for management advice

Reports/publications/presentations

Six <u>presentations</u> by staff members

A special issue of *Fisheries Research*, containing the presentations from the workshop, has been published (https://www.sciencedirect.com/journal/fisheries-research/special-issue/101C0G9RFPW)

Comments:

The workshop informed the staff's assessment of bigeye in the EPO

